
Philadelphia A's win 1911 base ball championship



1911 Philadelphia Athletics

World Series winners over the New York Giants 4-3 101-53, .656, win American League pennant by 14 games over Boston Red Sox

Top Row, L-R: 1b Harry Davis, 3b Frank Baker (3B), P Jack Coombs, P Harry Krause, C Ira Thomas, P Chief Bender, IF Claude Derrick, P Cy Morgan, C Paddy Livingston.

Middle Row, L-R: CF Rube Oldring, LF Bris Lord, RF Danny Murphy, Mgr. Connie Mack, P Eddie Plank, C Jack Lapp, LF-CF Amos Strunk.

Bottom Row, L-R: LF Topsy Hartsel, P Doc Martin, P Dave Danforth, mascot Louis Van Zelt, 1b, Stuffy McInnis, 2b Eddie Collins, SS Jack Barry

1911 REPLAY OVERVIEW

Rod Caborn 1118 Washington Avenue Winter Park, Fla. 32789

My replay of the entire 1911 season completed my fifth full season replay.

The 1911 replay started with the National League on January 1 (New Year's Day), 2015, with the NL portion completed August 2, 2015 (213 days). The American League replay began on September 7 (Labor Day), 2016 and concluding on Friday, April 29, 2016.

The total replay required 485 days or one year, three months, and 29 days to complete. The American League took slightly longer to complete (236 days v. 213 days for the National League).

The 1911 replay World Series was played a full month after the regular season replay concluded. I managed the AL champion Philadelphia A's and my longtime friend, and APBA manager, **Dave Larson** managed the NL winners, the New York Giants. The A's prevailed in seven games to capture the 1911 championship.

The yearbook summarizing the 1911 AL replay required 50 days (one month, 20 days) to prepare, including crunching the numbers for the stats, writing up each particular segment, making necessary edits and arranging for printing and compilation.

The complete inventory of replays I have completed include:

- 1883 (full season American Association and National League)
- 1906 (full season AL and NL)
- 1911 (full season AL and NL)
- 1922 (full season AL and NL)
- 1930 (full season AL and NL)

Other replays I have conducted include:

- 1910s Great Teams, integrated (8 teams)
- 1920 American League, integrated (8 teams)
- 1926 National League (8 teams)
- 1930s -40s pre WW II American League replay, integrated (8 teams)
- 1930s-40s pre WW II National League Great Teams, integrated (8 teams)
- National League Great Teams, Post WW II (12 teams)
- American League Great Teams, Post WW II (12 teams)
- American League 1940s Integrated Great Teams (8 teams)


After so many replays, I have always wondered, is one type of replay more enjoyable than another?

The answer is that both types of replays have their own special appeal. Playing an entire season is more predictable...the results are usually spot on or very close to real life. The other types of replays, matching Great Teams of the Past or integrated replays, have more unpredictability to them.

In the end, at least for me, both "straight up" replays and fantasy replays are equally enjoyable. The game has provided me enormous enjoyment of baseball and served an educational purpose in better acquainting me with the players and teams from the DeadBall Era and years that preceded me.

Along the way, via online sites like The APBA Blog and replaying games with my friends in Central Florida, I have made new and different friends, learned lots of ways to expedite replays, and, through necessity, come up with different means of speeding replays along to make them more enjoyable.

Philadelphia's pitching carries A's to 1911 American League crown



Red Sox righty Joe Wood wins Cy Young A's Chief Bender 20-6, 2.48

Won two games in 1911 World Series win over New York Giants

A's edge Giants in seven games to win 1911 World Series

onnie Mack's Philadelphia Athletics (101-53) came from behind to win hard-fought World Series in seven games, upsetting the National League champion New York Giants (106-48) of John McGraw.

The A's **Chief Bender**, who held the Giants to a single run in Game Three and Game Seven, and 2b **Eddie Collins**, who hit a spectacular .481 in the Series, were co-MVPs for Philadelphia. The A's outhit New York .302 to .218 and outscored the Giants 36-27. The biggest difference between the two teams was the A's pitching, which was outstanding in three of their four wins.

The Giants **Christy Mathewson**, who won Game One and Game Five and threw two scoreless innings in the final game, was outstanding for New York. The Giants top hitters were leadoff man **Josh Devore** (.346, 1 HR, 5 RBI) and RF **Red Murray**, who hit two HR and hit .292.

Mathewson won the opener for New York, edging Jack Coombs 4-3. The A's won Game Two in an 11-10 slugfest that saw the Giants Rube Marquard blow a seven-run lead. Bender won Game Three for Philadelphia, 8-1, but the Giants



Phila. 2b Eddie Collins hit three triples in the '11 Series.

took a three games to two lead in the Series with wins in the next two games. The A's won the Game Six 4-1 behind lefty Eddie Plank and closed out the Series 7-1 behind Chief Bender.

Game 1	Shibe Park, Philadelphia	New York 4, Philadelphia 3
Game 2	Shibe Park, Philadelphia	Philadelphia 11, New York 10
Game 3	Polo Grounds, New York	Philadelphia 8, New York 1
Game 4	Polo Grounds, New York	New York 9, Philadelphia 3
Game 5	Polo Grounds, New York	New York 4, Philadelphia 1
Game 6	Shibe Park, Philadelphia	Philadelphia 4, New York 1
Game 7	Shibe Park, Philadelphia	Philadelphia 7, New York 1

Series notes



The A's Chief Bender only allowed seven hits, only two for extra bases, in 18 innings, winning two games, including the crucial Game Seven.

The A's defense, the best in the American League, twice committed three errors, both times leading to losses. The Athletics allowed three unearned runs while losing the opener 4-3 and committed three more errors in Game Five, a 4-1 loss, giving up one unearned run.

The Series produced two steals of home. Bris Lord tripled and stole home in the A's 11-10 win in Game Two. New York's Buck Herzog stole home for New York's only run in a 4-1 loss in Game Six.

The Giants hit three home runs in Game Five, all off A's ace Jack Coombs. Coombs

gave up only four home runs and the entire A's pitching staff allowed only 22 HRs during the regular season.

The A's 2b Eddie Collins (13-27, .481) and CF **Bris Lord** (9-30, .344) hit in all seven Series games.

The Giants, who led the National League with 290 stolen bases, continued their base-running exploits in the Series, stealing 11 bases and caught stealing twice. In contrast, Philadelphia stole four bases and New York C **Chief Meyers threw out six Athletics baserunners**. Meyers also picked off the A's Eddie Collins in New York's 4-1 win in Game Five.

Giants ace Christy Mathewson did not walk a single batter in 20 innings of work in the Series.

The Giants, with a 3-2 lead in the Series after Game Five, managed only eight hits, two for extra bases, in the final two games, a 4-1 loss to lefty **Eddie Plank** and a 7-1 loss to Chief **Bender**.

A's come from behind to edge Giants in seven games in 1911 World Series

Down 3-2, Plank and Bender win final two games to give A's 1911 championship

Philadelphia pitchers Eddie Plank and Chief Bender throttled the New York Giants offense for the final two games in an exciting seven-game series to give the determined Athletics a World Series victory.

New York won three of the first five contests and looked ready to win the title, but A's lefty Plank outdueled Giants southpaw Rube Marquard 4-1 in Game Six and righthander Chief Bender, who won twice in the Series, shut down the Giants 7-1 in Game Seven, to earn the title for the Athletics.

The Giants won the opener, in the Polo Grounds, 4-3, behind Christy Mathewson, who won despite surrendering 13 hits. Errors in the seventh inning by the A's Jack Barry and starter Jack Coombs led to three unearned runs for New York, lifting them to the opening game win. The A's stranded eight baserunners and Coombs was thrown out at home on by Giants LF Josh Devore in the eighth inning.

Game Two was an offensive slugfest. The Giants bombed Philly lefty Eddie Plank for seven runs in the bottom of the second, but Philadelphia rebounded with a seven-run inning of their own in the top of the third. The lead went back and forth until Philadelphia forged ahead 10-9 in the sixth and scored another run in the seventh to make it 11-9. The Giants closed the gap to a single run in the 8th on back-to-back doubles by Fred Snodgrass and Red Murray, but the A's Harry Krause, their fourth pitcher of the game, put the Giants away in order in the ninth, for the win.

In Philadelphia's Shibe Park, Chief Bender just missed a shutout of New York in Game Three, allowing only three hits and a ninth-inning run as Stuffy McInnis (4-5, 2b, RBI) and Danny Murphy (2-5, two RBIs) paced an 8-1 victory.

The Giants offense regained momentum in Game Four, pounding Cy Morgan for five runs in seven innings, including a home run by Red Murray, for a 5-2 lead. Over the final three innings, the Giants unloaded for four more runs off relievers A's Lefty Russell, Dave Danforth, and Harry Krause. Righthander Red Ames went the distance for New York, despite giving up three in the ninth, to take a 9-5 win, to even the Series at two apiece.

The Giants Christy Mathewson cruised in Game Six, allowing only five hits and a single run as Josh Devore, Fred Merkle, and Buck Herzog all slugged home runs off A's ace Jack Coombs to give New York a 4-1 win and pull the Giants to within a game of the championship.

With their backs to the wall, the A's Eddie Plank won Game Six 4-1, taming the New York offense on four hits, three of them for extra bases. Plank knocked in a run in the third, but the Giants tied the game in the fifth when Buck Herzog surprised with a steal of home. The A's Eddie Collins drove in a run in the sixth to recapture the lead for Philadelphia and the A's put the game away with a pair of runs in the seventh.

With the Series evened at three apiece, Philadelphia's Chief Bender was at his best, giving up only four hits and a single run as the A's scored five runs in the first three innings to run off with a 7-1 win. Frank Baker homered and drove in four runs and Eddie Collins hit a pair of triples to pace the Athletics offense.

Bender, who won two games, allowing only seven hits and two runs, and 2b Eddie Collins, who hit .481 (13-27) were named co-MVPs for the Series, each winning a Chalmers automobile and a loving cup. 3b Frank Baker, with six RBIs, and SS Jack Barry (.455, .519 OPB) also stood out for Philadelphia.

New York Giants 4, Philadelphia A's 3

Giants score three unearned runs in seventh to give Mathewson 4-3 opening game win

Before a packed house at New York's Polo Grounds, the Giants Christy Mathewson won the opening game of the 1911 World Series with a narrow 4-3 win over Philadelphia Athletics ace Jack Coombs.

With Philadelphia ahead 2-1 in the bottom of the seventh, the A's defense slipped, allowing Giants SS Artie Fletcher to get aboard via an error by SS Jack Barry. Giants C Chief Meyers singled Fletcher to second and then and then an error by Coombs allowed Mathewson to reach base, scoring Fletcher to tie the game. New York's Josh Devore and Larry Doyle then followed with RBI singles, giving New York a 4-2 lead.

The A's Jack Barry singled home Danny Murphy in the top of the eighth, but Mathewson put the A's away in order in the ninth for the win.

Philadelphia had plenty of opportunities to get to Mathewson, who gave up 13 hits, but the A's left eight men stranded. In the seventh inning, Coombs tried to score from second on a single by Rube Oldring, but was thrown out at the plate by LF Josh Devore. Oldring then was thrown out trying to steal, shutting down a potential rally.

					Total	29	4	6	3
					Mathewson p	2	1	0	0
Total	37	3	13	3	Meyers c	3	1	1	0
Coombs p	<u>4</u>	0	<u>1</u>	0	Devlin 3b	0	0	0	0
Thomas c	4	0	0	0	Fletcher ss	4	1	1	0
Barry ss	4	0	2	1	Herzog 3b-ss	4	0	0	0
McInnis 1b	4	0	3	1	Merkle 1b	4	0	0	0
Murphy rf	4	1	2	0	Murray rf	3	0	1	1
Baker 3b	4	0	0	0	Snodgrass cf	2	0	1	0
E. Collins 2b	4	1	3	1	Doyle 2b	4	1	1	1
Oldring cf	5	1	1	0	Becker lf	0	0	0	0
B. Lord lf	4	0	1	0	Devore lf	3	0	1	1
Philadelphia AL	AB	R	H	RBI	New York NL	AB	R	<u>H</u>	RBI

Philadelphia 000 110 010 - 3 **New York** 000 100 30x - 4

E – B. Lord, Barry Coombs; Herzog. LOB – Philadelphia 8, New York 5 . 2B – Murray. 3B – E. Collins, Doyle. BB – Devore 1, Snodgrass 2. SB – B. Lord, E. Collins. CS – Oldring. Sac – Oldring; Murray, Mathewson. GIDP – Thomas; Mathewson. OF assists – B. Lord (threw out Josh Devore at home in first; Josh Devore (threw out Coombs at home in seventh).

Philadelphia Coombs L 0-1	<u>IP</u> 8.0	<u>H</u> 6	<u>R</u> 4	<u>ER</u> 1	<u>HR</u> 0	<u>BB</u> 3	<u>SO</u> 2
New York Mathewson W 1-0	<u>IP</u> 9.0	<u>H</u>	<u>R</u>	<u>ER</u>	HR 0	<u>BB</u>	<u>so</u>

Philadelphia A's 11, New York Giants 10

A's overcome early 7-0 deficit to upend Giants in seesaw slugfest

Game Two looked over after the second inning as the Giants offense pounded out seven runs off lefty Eddie Plank. Philadelphia, however, rebounded with a seven-run third inning and, after the lead changed hands a second time, eventually prevailed to win a wild 11-10 affair.

New York's Fred Merkle tripled off Plank to lead off the bottom of the second. After Buck Herzog singled Merkle home, Plank walked Chief Meyers and Giants starter Rube Marquard. Josh Devore followed with a two-run double and, after Plank hit Larry Doyle to load the bases, Fred Snodgrass hit a three-run double, driving Plank from the game. Reliever Dan Danforth gave up an RBI single to Red Murray, the first batter he faced, to make it 7-0. Merkle, batting for the second time in the inning, singled and Herzog followed with an infield single to once again load the bases, but Artie Fletcher hit into a double play to end the inning with the Giants ahead 7-0.

Philadelphia then rebounded with a remarkable seven-run inning of their own to tie things up. Rube Oldring and Eddie Collins both singled to start the top of the fourth and, after Frank Baker was retired, Marquard walked Danny Murphy to load the bases. Stuffy McInnis followed with a two-run single and then scored as Jack Barry singled to make it 7-3. Ira Thomas fanned, but Paddy Livington, hitting for Danforth doubled home McInnis and then Bris Lord followed with a three-run homer to tie the at seven apiece.

The Giants countered with a run in the bottom of the fourth after Snodgrass singled, stole second and scored on an infield grounder by Merkle, giving the Giants an 8-7 lead.

The A's, however, kept on pounding away at Marquard. Baker and Murphy led off the fifth with singles and McGinnis and Barry followed with a single and double, driving them home, giving the A's 9-7 lead, driving Marquard from the hill. The A's continued to put on the pressure with Bris Lord surprising everyone with a steal of home in the sixth and pinch-hitter Amos Strunk, driving home Murphy with a run in the seventh, making the score 11-9.

New York's Fred Snodgrass scored on an RBI double by Red Murray in the eighth to pull the Giants to within a run at 11-10, but reliever Harry Krause, who had entered the game for the A's in the fifth, retired the Giants in order in the bottom of the ninth to preserve the win.

Both teams combined for 28 hits with the Giants pounding out six doubles and a triple in a memorable back-and-forth game. Fred Snodgrass was 4-5 for New York with a pair of doubles and three RBIs.

Philadelphia AL	AB	<u>R</u>	<u>H</u>	<u>RBI</u>	New York NL	<u>AB</u>	<u>R</u>	<u>H</u>	RBI
B. Lord lf	5	2	2	3	Devore lf	5	1	1	2
Oldring cf	5	1	1	1	Doyle 2b	4	1	0	0
E. Collins 2b	4	1	1	0	Snodgrass cf	5	3	4	3
Baker 3b	5	1	1	0	Murray rf	5	0	3	2
Murphy rf	3	3	1	0	Merkle 1b	5	1	2	1
McInnis 1b	5	1	2	3	Herzog 3b	5	2	2	1
Barry ss	4	1	3	2	Fletcher ss	5	1	2	0
Thomas c	4	0	0	0	Meyers c	4	1	1	1
Plank p	0	0	0	0	Marquard p	1	1	0	0
Danforth p	0	0	0	0	Crandall p	1	0	0	0
Livingston ph	1	1	1	1	Devlin ph	<u>1</u>	0	0	0
Strunk ph	1	0	0	0	Total	41	10	15	10
Krause p	1	0	1	<u>1</u>					
Total	38	11	13	11					

Philadelphia 000 721 100 - 11 New York 070 110 010 - 10

E – E.Collins. LOB – Philadelphia 5, New York 7 . 2B – Barry, Livingston; Devore, Snodgrass 2, Murray, Fletcher, Meyers. 3B – B. Lord; Merkle. HR – B. Lord (1). BB - E. Collins, Murphy 2, Danforth; Meyers, Marquard. SB – B. Lord; Snodgrass 2, Herzog, Merkle. CS – E. Collins, Barry. HBP – Doyle (by Plank). GIDP – Fletcher, Devlin.

<u>Philadelphia</u>	<u>IP</u>	<u>H</u>	R	<u>ER</u>	HR	BB	<u>SO</u>
Plank	1.1	5	7	7	0	2	1
Danforth	1.2	3	0	0	0	0	2
Leonard	1.0	2	1	1	0	0	0
Krause W 1-0	5.0	5	2	2	0	0	4
New York	<u>IP</u>	H	R	ER	HR	BB	<u>SO</u>
Marquard	3.1	10	9	9	1	3	3
Crandall L 0-1	2.2	3	2	2	0	1	4
Raymond	2.0	0	0	0	0	1	1

HB Plank (hit Doyle)

Philadelphia A's 8, New York Giants 1

Bender shuts down Giants as McInnis, Murphy both drive in two runs apiece. A's take 2-1 Series lead.

With the Series shifting to Philadelphia's Shibe Park in Game Three, A's righthander Chief Bender took center stage, throwing a complete game three-hitter, holding the Giants scoreless until the ninth inning. The A's offense, meanwhile, kept on the pressure, pushing over eight runs on 14 hits, led by Stuffy McInnis (4-5), 3b Frank Baker, and C Ira Thomas, who all drove in two runs apiece.

After scoring single runs in the second and third, the A's took a 4-0 lead in the fifth on an RBI single by Murphy and a groundout RBI by Ira Thomas. The Athletics then put the game out of reach with four runs in the sixth, all off hapless Louis Drucke, who was only able to retire one batter.

The only Giants run came in the ninth when Larry Doyle walked and stole second and scored on a Fred Merkle sacrifice fly.

New York NL	AB	R	<u>H</u>	RBI	Philadelphia AL	AB	R	<u>H</u>	RBI
Devore lf	4	0	0	0	B. Lord lf	4	1	1	0
Doyle 2b	3	1	1	0	Strunk cf	0	0	0	0
Snodgrass cf	4	0	1	0	Oldring cf	5	0	2	0
Murray rf	2	0	0	1	Hartsel lf	0	0	0	0
Merkle 1b	4	0	1	0	E. Collins 2b	3	2	1	0
Herzog 3b	4	0	0	0	Baker 3b	5	2	2	1
Fletcher ss	3	0	0	0	Murphy rf	5	2	2	2
Meyers c	2	0	0	0	McInnis 1b	5	1	4	2
Wiltse p	0	0	0	0	Barry ss	3	0	1	1
Becker ph	1	0	0	0	Thomas c	4	0	1	2
Crandall p	<u>1</u>	0	0	0	Bender p	<u>4</u>	0	0	<u>0</u>
Total	28	1	3	1	Total	38	8	14	8

New York 000 000 001 - 1 **Philadelphia** 011 024 00x - 8

E – Herzog; Baker. LOB – New York 5; Philadelphia 11. 2B – McInnis, Baker. 3B – Doyle. BB – Doyle, Murray, Meyers; B. Lord, E. Collins, Barry, Thomas. SB – Doyle; Oldring. CS – E. Collins, Barry. Sac – Wiltse; Barry. SF – Murray. HBP – E. Collins (by Wiltse). GIDP – Herzog

<u>New York</u>	<u>IP</u>	<u>H</u>	R	ER	HR	$\mathbf{B}\mathbf{B}$	<u>SO</u>
Wiltse L 0-1	5.0	7	4	4	0	4	2
Drucke	0.1	4	4	4	0	0	0
Crandall	2.2	2	0	0	0	0	0
<u>Philadelphia</u>	<u>IP</u>	<u>H</u>	R	<u>ER</u>	<u>HR</u>	BB	<u>SO</u>
Bender W 1-0	9.0	3	1	1	0	3	2

HB Wiltse (hit E. Collins)

New York Giants 9, Philadelphia A's 5

Giants Red Ames steadies New York with complete game performance. Series tied at two games apiece.

New York tied the World Series at two games each behind righthander Red Ames, who went the distance against Philadelphia, taking a 9-5 win that was not as close as the final score indicated.

The Giants got off to a quick start with A's starter Cy Morgan walking Josh Devore, who promptly stole second and scored on an RBI double by Fred Snodgrass. The A's rebounded in the fourth to take a 2-1 lead behind an RBI double by Eddie Collins, who scored on an RBI single by Danny Murphy.

The Giants then scored in every inning from the fifth through the ninth, breaking through against Morgan in the fifth for two runs and increasing their lead to 5-2 in the seventh when Red Murray (3-5) homered off Morgan. In the eighth, with Lefty Russell on the hill for Philadelphia, Chief Meyers tripled and Ames walked, bringing in Dave Danforth for the A's, who walked the next two batters, scoring Meyers. Snodgrass hit into a double play, scoring Ames and Murray drove in the third run of the inning with an RBI single, putting the Giants ahead 8-2.

New York scored again in the ninth on an RBI single by Devore. The A's finally got to Ames in the ninth with three doubles and a hit batmen resulting in three runs, but it was too little, too late as the Giants evened the Series with a 9-5 win.

New York NL	AB	R	<u>H</u>	RBI	Philadelphia AL	AB	<u>R</u>	<u>H</u>	<u>RBI</u>
Devore lf	4	3	3	1	B. Lord lf	4	1	1	0
Doyle 2b	3	0	0	3	Oldring cf	4	0	1	0
Snodgrass cf	4	0	2	2	E. Collins 2b	4	1	2	1
Murray rf	5	1	3	2	Baker 3b	4	0	0	0
Merkle 1b	5	0	1	0	Murphy rf	3	1	2	1
Herzog 3b	4	0	1	0	McInnis1b	4	0	0	0
Fletcher ss	5	0	0	0	Barry ss	2	1	1	0
Meyers c	4	3	2	0	Thomas c	3	0	0	0
Ames p	2	2	1	0	H. Davis ph	1	1	1	1
Total	36	9	13	8	C. Morgan p	2	0	0	0
					Strunk ph	1	0	0	0
					Lapp ph	1	0	1	2
					Total	33	5	9	5

New York 100 021 131 - 9 Philadelphia 000 200 003 - 5

E – Barry. LOB – New York 12; Philadelphia 6. 2B – Devore 2, Snodgrass; E. Collins, Murphy, H. Davis, Lapp. 3B – Meyers; B. Lord. HR – Murray (1). BB – Devore, Sondgrass, Herzog, Meyers, Ames 3; B. Lord, Murphy, Barry. SB – Devore, Herzog. CS – Snodgrass; Barry. Sac – Doyle 2; Oldring. HBP – Barry (by Ames). GIDP – Snodgrass. OF assists – Murray (threw out Lord at home in 8th inning).

New York Ames	<u>IP</u> 9.0	<u>H</u> 9	<u>R</u> 5	<u>ER</u> 5	<u>HR</u> 0	<u>BB</u> 3	<u>so</u> 1
Philadelphia	<u>IP</u>	H	R	ER	HR	BB	<u>so</u>
C. Morgan	7.0	8	5	4	1	5	4
Russell	0.0	1	1	1	0	1	0
Danforth	0.0	0	1	1	0	2	0
Krause	2.0	4	1	1	0	1	1

HB Ames (hit Barry)

New York Giants 4, Philadelphia A's 1

Giants slug three homers off Coombs as Mathewson puts New York to within a game of championship

The Giants Christy Mathewson held Philadelphia to only five hits while, behind him, Josh Devore, Fred Merkle, and Buck Herzog all slammed home runs to give the New Yorkers a one game lead in the Series.

Only a seventh inning RBI triple by Frank Baker thwarted Mathewson's bid for a shutout. Like his win in Game One, Mathewson did not walk a single batter.

Coombs only gave up four hits, but perhaps succumbing to nerves and an outward bound wind, three of the hits were solo home runs: Devore in the sixth, Herzog in the seventh, and Murray in the eighth.

The Giants scored their first run, in the second, as a result of second inning errors by A's 1b Harry Davis and C Ira Thomas, with Fred Merkle scoring after Thomas's miscue.

New York NL	AB	R	H	RBI	Philadelphia AL	AB	R	<u>H</u>	RBI
Devore lf	4	1	2	1	B. Lord lf	4	0	1	0
Becker lf	0	0	0	0	Strunk cf	3	0	0	0
Doyle 2b	4	0	0	0	Oldring cf	0	0	0	0
Snodgrass cf	3	0	0	0	E. Collins 2b	4	1	3	0
Murray rf	3	0	0	0	Baker 3b	3	0	1	1
Merkle 1b	4	2	1	1	Murphy rf	3	0	0	0
Herzog 3b	4	1	1	1	H. Davis 1b	2	0	0	0
Fletcher ss	3	0	0	0	McInnis 1b	1	0	0	0
Devlin 3b	0	0	0	0	Barry ss	3	0	0	0
Meyers c	3	0	0	0	Thomas c	3	0	0	0
Mathewson p	<u>4</u>	0	0	0	Coombs p	<u>3</u>	0	0	<u>0</u>
Total	32	4	4	3	Total	29	1	5	1

New York 010 001 110 - 4 Philadelphia 000 000 100 - 1

E – H. Davis, Thomas, Coombs. LOB –New York 6; Philadelphia 2. 3B – Meyers; B. Lord. HR – Devore (1), Herzog (1), Merkle (1). BB – Snodgrass, Murray, Devlin, Meyers. SB – Murray, Merkle; E. Collins. CS – Snodgrass; E. Collins. Pick off – Meyers (picked off Collins at 2b to end 1st inning). GIDP – Meyers.

New York Mathewson W 2-0	<u>IP</u> 9.0	<u>H</u> 5	<u>R</u> 1	<u>ER</u> 1	<u>HR</u> 0	<u>BB</u>	<u>SO</u> 3
<u>Philadelphia</u>	<u>IP</u>	<u>H</u>	R	ER	HR	BB	<u>so</u>
Coombs L 0-2	9.0	4	4	3	3	3	3

Philadelphia A's 4, New York Giants 1

Lefty Eddie Plank redeems himself from Game 2 defeat; throws four-hitter to even Series at three apiece

With their back to the will, the Athletics responded with a 4-1 win in Game Six, with Eddie Plank, who was pounded in Game Two, throwing a four-hitter at New York to defeat lefty Rube Marquard before a boisterous crowd as the Series returned to New York's Polo Grounds.

Plank got the A's on the board first with an RBI single in the third inning, driving in Jack Barry, who had doubled. The Giants tied the game in the bottom of the fifth when Giant 3b Buck Herzog stole home to tie the game at one apiece.

In the top of the sixth, Bris Lord doubled for the A's and scored on an RBI single by red-hot Eddie Collins. The A's added two more runs in the seventh on a squeeze by Jack Barry and an RBI single by C Jack Lapp. Plank, meanwhile, kept the Giants off the scoreboard, finishing with four strikeouts and four walks, one intentional. All nine Philadelphia starters had base hits in the game.

Philadelphia AL	AB	R	H	RBI	New York NL	AB	R	<u>H</u>	RBI
B. Lord lf	4	1	1	0	Devore lf	4	0	1	0
Oldring cf	3	0	1	0	Doyle 2b	3	0	2	0
E. Collins 2b	4	0	1	1	Snodgrass cf	4	0	0	0
Baker 3b	3	0	1	0	Murray rf	4	0	0	0
Murphy rf	4	1	1	0	Merkle 1b	3	0	0	0
McInnis 1b	4	1	1	0	Herzog 3b	4	1	1	0
Barry ss	3	1	1	1	Fletcher ss	4	0	0	0
Lapp c	3	0	1	1	Meyers c	3	0	0	0
Thomas c	0	0	0	0	Marquard p	1	0	0	0
<u>Plank p</u>	3	0	1	1	Becker ph	<u>1</u>	0	0	0
Total	31	14	9	11	Total	31	1	4	0

Philadelphia 001 001 200 – 4 New York 000 010 000 – 1

E – Doyle. **LOB** – Philadelphia 4, New York 7 . **2B** – B. Lord, Baker, Barry; Devore, Herzog. **3B** – Doyle. **BB** – Baker; Doyle, Merkle, Meyers (intentional), Marquard. **SB** – Herzog (*steal of home*), Snodgrass. **CS** – E. Collins, Baker. **Sac**- Oldring, Barry, Lapp.

Philadelphia	<u>IP</u>	<u>H</u>	<u>R</u>	<u>ER</u>	<u>HR</u>	<u>BB</u>	<u>SO</u>
Plank W 1-0	9.0	4	1	1	0	4	
New York Marguard L 0-1	<u>IP</u> 9.0	<u>H</u>	<u>R</u>	<u>ER</u>	<u>HR</u>	<u>BB</u>	<u>SO</u>

Philadelphia A's 7, New York Giants 1

A's score five times in first three innings; Bender wins Series clincher with four-hitter

Philadelphia scored early and often in Game Seven with Frank Baker driving in four runs, while righthander Chief Bender held New York to four hits and a single run to win the 1911 championship by a 7-1 score. It was Bender's second win in the Series and his second straight outstanding performance.

Philadelphia opened the scoring with three runs in the first, off Giants starter Hooks Wiltse, on an RBI triple by Eddie Collins and a two-run homer by Frank Baker. They scored two more in the third when Baker doubled home Rube Oldring, with Baker scoring on a two-base error by Giant RF Red Murray, giving the A's a commanding 5-0 lead. In the fifth, Baker singled home Collins to make it 6-0 and finished the scoring in the ninth when Jack Barry scored on a passed hall

The Giants, meanwhile, could only manage three singles and a fifth inning RBI double by Josh Devore. After Devore's hit, Bender did not give up another hit over the final four innings. Bender battled with his control, walking five.

Bender's two wins and Collins consistent hitting (13-27) earned them co-MVP honors for the World Series.

Philadelphia AL	<u>AB</u>	<u>R</u>	<u>H</u>	<u>RBI</u>	New York NL	<u>AB</u>	<u>R</u>	<u>H</u>	RBI
B. Lord lf	5	1	2	0	Devore lf	3	0	1	1
Oldring cf	5	1	0	0	Doyle 2b	4	0	1	0
E. Collins 2b	4	2	2	1	Snodgrass cf	3	0	0	0
Baker 3b	4	2	3	4	Murray rf	2	0	0	0
Murphy rf	4	0	1	0	Merkle 1b	4	0	1	0
McInnis 1b	4	0	0	0	Herzog 3b	4	0	0	0
Barry ss	3	1	2	0	Fletcher ss	3	0	0	0
Thomas c	3	0	0	0	Meyers c	3	0	0	0
Plank p	3	0	1	1	Wiltse p	1	0	0	0
Total	35	7	10	6	Mathewson p	1	1	1	0
					Becker ph	1	0	0	0
					A. Wilson ph	1	0	0	0
					Total	30	1	4	1

Philadelphia 302 010 001 - 7 New York 000 010 000 - 1

E – Barry; Murray, Fletcher. **PB** – Meyers. **LOB** – Philadelphia 4, New York 9 . **2B** – Baker; Devore. **3B** – E. Collins 2. **HR** – Baker (1). **BB** – Barry; Devore, Murray 2, Fletcher, Meyers. . **CS** – Fletcher. **Sac**–Thomas. **HBP**- Snodgrass (by Bender). **GIDP** – McInnis, Thomas; Merkle.

Philadelphia	<u> IP H</u>	R	ER	HR	BB	<u>so</u>
Bender W 2-0	9.0 4	1	1	0	5	2
New York	<u> IP H</u>	R	ER	<u>HR</u>	BB	<u>SO</u>
Wiltse L 0-2	2.2 5	5	4	0	0	2
Ames	1.2 4	1	1	0	0	0
Mathewson	2.2 1	0	0	0	0	0
Crandall	2.0 0	1	0	0	1	1

1911 Philadelphia Athletics 4-3, .571, World Series champions

Player	Avg	OBP	G	AB	R	Н	2b	3b	HR	RBI	BB	K	SB-CS	Sac	SF	HBP	DP	E
Ira Thomas, c	.048	.130	7	21	0	1	0	0	0	2	1	4	0-0	1	0	1	1	1
Stuffy McInnis, 1b	.407	.407	7	27	3	11	1	0	0	5	0	3	0-0	0	0	0	1	0
Eddie Collins, 2b	.481	.533	7	27	7	13	1	3	0	4	2	4	1-2	0	0	1	0	1
Jack Barry, ss	.455	.519	7	22	4	10	2	0	0	5	4	0	0-2	2	1	0	0	3
Frank Baker, 3b	.286	.310	7	28	5	8	3	1	1	6	1	2	0-1	0	0	0	0	1
Bris Lord, lf	.300	.344	7	30	5	9	1	2	1	3	2	1	2-0	1	0	0	0	1
Rube Oldring, cf	.179	.179	7	28	3	5	0	0	0	1	0	2	1-1	2	0	0	0	0
Danny Murphy, rf	.346	.414	7	26	7	9	0	0	0	3	3	3	0-0	0	0	0	0	0
Paddy Livingston, c	1.000	1.000	1	1	1	1	1	0	0	1	0	0	0-0	0	0	0	0	0
Jack Lapp, c	.667	.667	2	3	0	2	1	0	0	3	0	1	0-0	0	0	0	0	0
Harry Davis, 1b	.333	.333	2	3	1	1	1	0	0	1	0		0-0	0	0	0	0	1
Amos Strunk, cf	.000	.000	4	5	0	0	0	0	0	0	0	0	0-0	0	0	0	0	0
Topsy Hartsel, lf	∞	∞	1	0	0	0	0	0	0	0	0	0	0-0	0	0	0	0	0
<u>Pitchers</u>	.143	.182	<u>7</u>	<u>21</u>	<u>0</u>	3	0	0	0	2	<u>1</u>	2	0-0	0	0	0	<u>1</u>	<u>1</u>
Team	.302	.344	7	242	36	70	11	6	2	36	14	26	4-6	6	1	2	3	9
PB none OF assists Bris Lord 1																		
<u>Pitcher</u>	W-L	<u>ERA</u>	<u>G</u>	GS	<u>CG</u>	Sh	Sv	<u>IF</u>) -	<u>H</u>	I	R-ER	HR	BB	<u>SO</u>	Н	<u>B</u>	WP
Chief Bender	2-0	1.00	:	2 2	2	0	0	18	8.0	7		2-2	0	8	6		1	0
Eddie Plank	1-0	6.97	:	2 2	1	0	0	10	0.3	9	1	8-8	0	6	5		1	0
Harry Krause	1-0	3.95		1 0	0	0	0	•	7.0	9)	3-3	0	1	5		0	0
Dave Danforth	0-0	5.39	:	2 0	0	0	0		1.7	3		1-1	0	2	2		0	0
Tiny Leonard	0-0	9.00		1 0	0	0	0		1.0	2		1-1	0	0	0		0	0
Lefty Russell	0-0	∞		1 0	0	0	0	(0.0	1		2-2	0	1	0		0	0
Cy Morgan	0-1	3.86	:	1 1	0	0	0	•	7.0	8	}	4-3	1	5	4		0	0
Jack Coombs	0-2	<u>2.50</u>	2	<u>2</u> <u>2</u>	<u>2</u>	0	<u>0</u>	18	8.0	10	1	<u>7-5</u>	<u>3</u>	<u>4</u>	<u>7</u>		0	<u>0</u>
Team	4-3	3.57	1	1 7	5	0	0	63	3.0	49	2	8-25	4	27	29		2	0

Balk none

1911 New York Giants

3-4, .429

Player	Avg	OBP	G	AB	R	Н	2b	3b	HR	RBI	BB	K	SB-CS	Sac	SF	НВР	DP	E
Chief Meyers, c	.182	.357	7	22	4	4	1	1	0	1	6	2	0-0	0	0	0	1	0
Fred Merkle, 1b	.241	.267	7	29	2	7	0	1	1	2	1	2	2-0	0	0	0	1	0
Larry Doyle, 2b	.200	.286	7	25	3	5	0	2	0	4	3	1	1-0	2	0	0	0	1
Art Fletcher, ss	.074	.107	7	27	2	2	1	0	0	0	1	3	0-1	0	0	0	2	1
Buck Herzog, 3b	.172	.200	7	29	3	5	1	0	1	2	1	4	3-0	0	0	0	0	2
Josh Devore, lf	.346	.433	7	26	4	9	5	0	1	5	4	3	1-0	0	0	0	0	0
Fred Snodgrass, cf	.333	.448	7	24	3	8	3	0	0	5	4	3	3-1	0	0	1	1	0
Red Murray, rf	.292	.379	7	24	1	7	2	0	2	6	4	5	1-0	1	1	0	0	0
Art Devlin, ph	.000	.500	1	0	0	0	0	0	0	0	1	0	0-0	0	0	0	0	0
Artie Wilson, c	.000	.000	1	1	0	0	0	0	0	0	0	1	0-0	0	0	0	0	0
Beals Becker, ph-of	.000	.000	6	3	0	0	0	0	0	0	0	1	0-0	0	0	0	0	0
<u>Pitchers</u>	.143	.316	7	<u>14</u>	<u>5</u>	2	0	0	0	0	4	3	0-0	0	0	0	0	0
Team	.218	.307	7	225	27	49	13	4	5	25	29	28	11-2	4	2	1	7	4
PB Meyers																		
OF assists Devore 1, Mu	rrav 1																	
, ,	- 3																	
<u>Pitcher</u>	W-L	<u>ERA</u>	G				<u>Sv</u>	<u>IF</u>	_	<u>H</u>	_	R-ER	<u>HR</u>	BB	<u>SO</u>			<u>WP</u>
Christy Mathewson	2-0	1.31		3 2	2	0	0	20	0.7	22	:	4-3	0	0	7		0	0
Red Ames	1-0	5.06		2 1	1	. 0	0	10	0.7	13	;	6-6	0	3	4		1	0
Bugs Raymond	0-0	0.00		1 0	0	0	0	2	2.0	0)	0-0	0	1	1		0	0
Louis Drucke	0-0	109.0		1 0	0	0	0	(0.3	4		4-4	0	0	0		0	0
Doc Crandall	0-1	1.08		4 0	0	0	0	8	3.3	6	•	1-1	0	2	5		0	0
Rube Marquard	0-1	9.75		2 2	0	0	0	12	2.0	19	1	3-13	1	4	7		0	0
Hooks Wiltse	0-2	10.56		2 2	0	0	0	•	7.7	12		9-9	1	4	4		1	0

 $3\text{-}4 \quad 5.25 \quad 14 \quad 7 \quad 3 \quad 0 \quad 0 \quad 61.7 \quad 76 \quad 37\text{-}36 \quad 2 \quad 14 \quad 28 \quad 2 \quad 0$

Team
Balk none

1911 American League replay introduction

M

y 1911 American League replay got **underway on Labor Day, September 7, 2015**. The American League replay followed an earlier 1911 National League replay in which John McGraw's powerful New York Giants prevailed.

Carole Caborn returned to her role as honorary First Dice Roller (the replayer's version of the symbolic First Pitch). On a bright, sunny Labor Day afternoon, Carole rolled a 54, resulting in a 32, a fly to right, for Boston right fielder Harry Hooper, batting against New York Highlander starting pitcher Russ Ford. The Highlanders went on open the season with a narrow 3-2 win over Boston, scoring an eighth inning run on 2b Earle Gardner's squeeze bunt, scoring LF Birdie Cree from third base to beat Red Sox starter Joe Wood.

The AL replay **concluded on Friday, April 29, 2016**, at 1:45 p.m. as the pennant-winning Philadelphia A's finished a four-game sweep of the disappointing Detroit Tigers, winning 2-1 to give Chief Bender his 20th win of the season. The A's scored the winning run in the bottom of the eighth when reserve infielder Claude Derrick tripled and scored on a sac fly by SS Jack Barry.

The 1911 NL replay was completed in **236 days (seven months and 23 days)**, about the same approximate length of time my previous eight-team replays have needed.

The **1911 World Series was played on Sunday, May 29** with myself managing the Philadelphia A's and longtime friend, and APBA manager, **Dave Larson** managing the NL winners, the New York Giants. The A's prevailed in seven games to capture the 1911 championship.

During the eight months required to complete the replay, my granddaughter, Kate, age seven, attended second grade under the tutelage of Mrs. Dennis. During the winter, Kate and her mom, Kristin, traveled to Michigan, where they visited Detroit, Windsor, Ontario, and had a photo snapped outside The Big House at the University of Michigan in Ann Arbor. They also visited Minnesota in the autumn of 2015 and, while preparing the 1911 AL Yearbook, son Michael, Kristin and Kate vacationed in Colorado. Kate became an avid reader during her second grade year, as well as acquiring excellent spelling skills. She participated in swimming in the fall and spring semesters and, during spring, was a member of the Lady Eagles soccer team.

My golf game, meanwhile, languished at a 20 handicap. The East team lost to the West team in the three-day RydMe Cup, staged in Birmingham, Alabama, at three of the Robert Trent Jones golf courses, which proved difficult for everyone. (The RydMe Cup is an annual golf event between people with whom I worked at Disney. It is an annual event played, alternately, on the Eastern and Pacific Seaboards).

1911 American League replay Guidelines

- My objective for the 1911 replay was the same as an earlier 1911 National League replay: getting better acquainted with the teams and players from the early days of the 20th century. The selection of 1911 was made based on a desire to learn more about the period from 1910-1913, just prior to the onset of the Federal League.
- Thirteen Hall of Famers appeared in the '11 AL replay. Philadelphia had four Hall of Famers in their lineup: 2b **Eddie Collins,** 3b **Frank (Home Run) Baker** and pitchers **Chief Bender** and **Eddie Plank**.

Second-place Boston's offense was led by RF **Harry Hooper** and CF **Tris Speaker**. Third place Cleveland included **Nap Lajoie** and, in the first half of the Naps' season, P **Cy Young**, who was dealt in mid-year to the Boston Rustlers of the National League. Lajoie and Young were both in the twilight of their careers. The Chicago White Sox, tied for fourth with New York, featured P **Ed Walsh**.

Detroit's combo of CF **Ty Cobb** and RF **Sam Crawford** dominated batting stats in the American League, but their offensive fireworks were not enough to offset sub-par pitching and a spotty defense. Seventh place Washington featured P **Walter Johnson**. Last place St. Louis had Hall of Famer SS **Bobby Wallace**, who was on the back end of his 25-year career.

- The MG symbols governed the use of players, per APBA Master Game rules.
- The replay followed a 154-game schedule developed using a numerical head-to-head formula. To speed the replay along, all teams initially played one another in home-and-away three-game series, followed by two separate rounds of home-and-away four-game series. While the system was efficient, it lacked the rhythm of the East v. West schedule that teams of that era generally employed.
- The replay was conducted with the 2010 version of Master Game book. The games were played solely within APBA rules, with no roster changes or overhauls. The games were played entirely off the boards, with no error randomizer.
- I created several XB cards to supplement teams with players who saw enough playing time to merit a card, but who were not carded in the primary set. I used my own grading system to create the cards. The XB players were all fringe players whose performance did not make any significant impact on the replay results.
- Trades, roster changes and player debuts were conducted on the same or approximate date as real life. The information was obtained via BaseballReference.com.
- To the extent possible, position players were limited to their real life games played and/or at bats.

The guideline governing the overall usage of position players to adhere to real life usage was common sense. In most instances, this meant that position players generally had a few more at bats than real life, generally in the area of 20-30 more at bats.

Pitchers threw the same number of starts as real life, with realistic adjustments; one or two additional starts, if the playing scheduled allowed sufficient rest and the starts were necessary to reach 154 games. Relievers were used with the same frequency as real life, differing only if there were blowout games or in-game situations (e.g. extra inning games) that demanded extended use of relievers.

1911 American League Final Standings and Leaders

	Replay	Result.	S	Real I	Life Resu	ılts
	W-L	Pct.	<u>GB</u>	W-L	Pct.	<u>GB</u>
Philadelphia Athletics	101-53	.656		101-50	.669	
Boston Red Sox	87-67	.565	14	77-74	.510	24
Cleveland Naps	85-69	.552	16	80-73	.523	22
Chicago White Sox	77-77	.500	24	77-74	.510	24
New York Highlanders	77-77	.500	24	76-76	.500	25 1/2
Detroit Tigers	74-80	.481	27	89-65	.578	13 1/2
Washington Senators	70-84	.455	31	64-90	.416	38 1/2
St. Louis Browns	45-109	.292	56	45-107	.296	56 1/2

Batting leaders

Pitching leaders

Batting average	Ty Cobb, Detroit, .427	ERA Jack Coo	ombs, Phila, 1.72
On base pct.	Sam Crawford, Det, .488	Wins	Ed Walsh, Chicago, 27-14
Slugging pct.	Ty Cobb, Detroit, .621	W-L pct.	Chief Bender, Phila, 20-6, .769
Doubles	Bris Lord, Phila., 51	Shutouts	Joe Wood, Boston, 8
Triples	Ty Cobb, Detroit, 26	Strikeouts	Joe Wood, Boston, 254
Home runs	Sam Crawford, Detroit, 12t	Innings	Walter Johnson, Washington 333.7
	Duffy Lewis, Boston, 12t	CG	Jack Coombs, Philadelphia, 29
Runs batted in	Sam Crawford, Detroit, 157	Saves	Jack Quinn, NY, Charlie Hall, Boston, 4 t
Base hits	Ty Cobb, 267		
Bases on balls	Donie Bush, Detroit, 98		
Runs scored	Ty Cobb, Detroit, 152		
Stolen bases	Clyde Milan, Washington, 73		

Most Valuable PlayerTy Cobb, DetroitCy Young AwardJoe Wood, Boston

Reliever Award Ray Caldwell, New York

Connie Mack's Philadelphia Athletics pile up 101 wins to capture 1911 American League pennant over Red Sox

he Philadelphia Athletics prevailed in the 1911 American League replay, fending off a first half challenge by Cleveland and eventually pulling away to take the AL pennant by 14 games over the surprising Boston Red Sox.

In contrast to the 1911 National League race, which was totally dominated by John McGraw's New York Giants, Philadelphia dueled with the Cleveland Naps through early July, but gradually shook off the Naps, who fell into third place behind the Red Sox on August 16 and were never able to catch Boston for the runner-up slot.

Indeed, the Red Sox provided the biggest surprise in the replay. The Red Sox (77-74, tied for fourth place in real life) went 87-67 and played the A's to a virtual standstill over the second half of the season. A miserable start to the season cost the Red Sox, who had to play from behind all season long.

Cleveland (85-69, .565, -14 games) looked, for a long while, like they might be able to upset the A's in the 1911 pennant race and were tied for the lead with Philadelphia as late as June 23. The Naps faded, however, going 32-25 from June 24 to the end of the campaign, to fall into third place, 16 games behind the A's and two games behind second-place Boston.

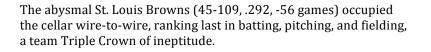
The Chicago White Sox and New York Highlanders were never in contention and spent the entire season hovering around .500 with both finishing 77-77, .500, -24 games, tied for fourth place.

The biggest surprise in the replay came from the Detroit Tigers.

Real life runners-up in 1911 (89-65, .578, $13\frac{1}{2}$ games behind Philadelphia), the Tigers started slowly, with an 8-10 record for the opening month (a huge contrast with their 25-5 start in real life).

Then, amazingly, Detroit went 14-14 for each of the next five months, before being swept in a four-game series by the A's to finish the season. The Tigers somehow managed to wind up in sixth place, 74-80, .481, -27 games), despite a fearsome middle of the batting order comprised of All-Stars **CF Ty Cobb**, **RF Sam Crawford**, and **1b Jim Delahanty**, who combined to hit .392 and drive in 795 runs.

Seventh-place Washington had starting ace **Walter Johnson** (22-16, 2.10), but lacked pitching depth and suffered from a run-starved offense that was shut out 14 times, second only to the hapless St. Louis Browns, who were blanked 21 times.





Walter Johnson, Washington 22-16, 2.10

Philadelphia and Cleveland duel for first half of season before A's pull away

The season's first half saw a duel between the favored Athletics and the surprising Cleveland Naps.

After losing their opener 2-0 to Washington's Walter Johnson, who threw a five-hitter, the A's went 12-5 for the rest of April, finishing the month in a tie for first place with the Naps.

Throughout May, Philadelphia and the Naps traded the lead back and forth.

Cleveland moved into first place on May 1 behind a shutout by Vean Gregg, 5-0, over New York, and stayed in front for the next week, until Philadelphia caught them on May 8. The A's recaptured the lead on May 9, but the Naps were not done yet. A week later, Cleveland regained the lead on May 16 but, after dropping a 4-3 decision to St. Louis lefty Roy Mitchell on May 18, the Naps and A's were deadlocked with identical 22-12 records.

The A's and Naps remained deadlocked for the next three days, before Philadelphia again moved back into first when Chief Bender won his sixth straight game to top Chicago 7-1 on May 22.

By Memorial Day, Cleveland, had fallen three games behind. Not only had Cleveland lost the lead, they suddenly found themselves hearing distant footsteps from the surging Boston Red Sox, who had quietly crept to within two games of the Naps and only five games out of first by May 30.

The Athletics remained in front of the Naps for the next two weeks, but then their fortunes turned. The A's lost three of four at home to the Naps June 9-12 and then lost two in a row in their next series, at Boston June 14-15, while Cleveland beat up the hapless Browns 4-1 and 6-2 on the same dates. At the end of June 15, both teams were again deadlocked and remained tied through June 23.

On June 24, Philadelphia pushed over three runs in the top of the 11th against Detroit to take over first place with a 7-4 win. Cleveland, meanwhile, managed only five hits off New York's Ray Fisher and lost their third straight game to the Highlanders by a 3-1 score. The defeat dropped the Naps one game behind Philadelphia.



LF Birdie Cree, New York .354, 98 RBI, 36 SB

The next day, June 25, the Highlanders completed a four-game sweep over Cleveland, winning 5-4 as New York LF Birdie Cree, went 4-5 with four SB, singling home Bert Daniels with two out in the bottom of the ninth. The loss dropped the Naps two games behind Philadelphia.

After an off day for travel to Chicago, the Naps lost the June 27 opener of a four-game series to the White Sox, who scored twice in the bottom of the ninth on a squeeze play and an error by Naps 2b Neal Ball, to hand Cleveland a grueling 3-2 defeat.

The loss to the Highlanders dropped Cleveland three games behind Philadelphia. From that point on, they gradually fading from contention and, after mid-July, and drifted into third place behind Boston.

Philadelphia led Cleveland by four games on July 4, at which point the wheels fell off for the Naps, who lost eight in a row from July 5-12, dropping them 11 games behind and only two games ahead of the Red Sox.

By July 30, Boston tied for second with Cleveland for a day, but Naps continued to hold onto sole possession of second until August 16, when Boston passed them. The Naps did not give up however, tying Boston for second on September 3, with the two teams dueling for the runner-up position until September 12, when Boston took a two-game lead over the Naps, never to be passed again for the rest of the season.

Philadelphia, meanwhile, steadily marched forward, widening the gap between themselves and the Red Sox and Naps, beating Cleveland 5-2, behind Cy Morgan, on September 13 to eliminate the Naps and, the next day, topping the Naps 4-3, behind Chief Bender, to clinch the flag. Bender was particularly strong down the stretch, winning his last six decisions to finish 20-6.

From July 4 through the end of the 1911 season, Philadelphia was 49-27, only a game better than Boston, who went 48-28 over the same period. The A's finished the season with a roar, winning their final six games to finish 101-53, fourteen games in front of the Red Sox.

Stubborn Boston persisted to pass Cleveland, finish in second

The Red Sox had gotten off to a terrible start, which cost them dearly as the season progressed. Boston lost seven of their first nine games, but then rebounded to go 19-5 from April 22-May 16, pulling them into a second-place tie with Philadelphia, one game behind league-leading Cleveland

After drifting along at an 11-13 pace from May 16-June 15, the Red Sox, fell into a three-week slump, losing 14 of 18 games from June 16 to July 4. Boston then turned things around, starting with a seven-game win streak from July 5-12.

By August 15, the Red Sox had run down Cleveland to move into second place. The Red Sox kept on winning and by August 25, pulled to within nine games of Philadelphia, where they remained through August 30, but that was as close as they could get to the A's.

From July 5-September 6, the Red Sox had gone 38-19, .667, a stirring run that had kept their pennant hopes dimly alive. Boston finally finished 14 games behind Philadelphia after the Athletics closed the season with six straight wins.

Cleveland's pennant hopes wiped out by mid-season slump

Cleveland's Naps were a legitimate threat to the A's for most of the first half of the season.

After a 13-5 start, the Naps and A's were tied for the AL lead on April 30. The Naps continued to jockey with Philadelphia for first place throughout May, seizing the lead three different times, including a three day stay, May 16-21, where they either led the league or were tied for first place.

By the end of May, the Naps had fallen three games behind Philadelphia, but after winning 11 of 13 games from June 3-16 to once again catch the A's. Cleveland and Philadelphia continued to duel for first through June 24, when the A's recaptured first place, never to fall out of the top spot in the rest of the pennant race.

The Naps suffered a four-game sweep at New York June 22-25 and then made it five losses in a row when the dropped the opener of a four-game set at Chicago on June 27, with Gene Krapp losing to Ed Walsh 3-2, despite only allowing three hits. The discouraging loss dropped Cleveland three games behind the front-running Athletics.

Still optimistic as July got underway, the bottom fell out for the Naps starting July 3, when they lost 11 of their next 13 games, including back-to-back sweeps at home to Boston and Philadelphia, sealing their fate for the rest of the pennant race.



P Gene Krapp, Cleveland 14-12, 2.91 ERA

With Boston breathing down their neck, the Naps finally relinquished the second spot to the Red Sox on August 16. The Naps finished in third place, 85-69, .552, two games behind Boston and 16 games behind the front-running Athletics.

The strange fourth-place minuet between the Chicago and New York Highlanders

Chicago and New York both arrived at the same place at the end of the season, but both took very similar routes to get there, despite their identical records.

The White Sox season started positively enough, winning seven of their first 10, finished April at 10-8. However, hampered by a weak offense, Chicago went 10-16 in May. New York started 9-9 in April and then slumped in May, going 11-17.

By Memorial Day, the White Sox and New York were tied for sixth place at 20-26, .435, twelve games behind Philadelphia.

Chicago and New York then engaged in a battle for fourth place that lasted the remainder of the season. From Memorial Day though the end of the season, both teams had identical 57-51 records, tying them for fourth place at 77-77, .500. While neither team threatened the three front-runners, their unusual rivalry provided an interesting sideshow that continued through the each team's final series of the season, which, appropriately, both teams split with their opponents.

The hard-hitting Tigers finish sixth, despite overwhelming offense

Detroit, armed to the teeth with outstanding hitters, swept St. Louis to open the season and then promptly lost ten of their next 15 games, giving up seven or more runs in each of the ten losses. The Tigers finished April 8-10, two games under .500.

For the next four months, nothing changed for the Tigers. On August 31, Detroit was still two games under .500, *going 14-14 for each of the next four consecutive months*.

Benefiting from the league's most productive offensive trio, Cobb, Crawford, and Delahanty, pounding opposition pitching, the Tigers had no trouble putting runs on the board. Other than Ed Willet (18-9) and George Mullin (15-13), however, Detroit's pitching and defense gave away runs in droves, throttling any ability for the team to make a sustained winning run.

Despite the pitching inadequacies, by August 31 the Tigers found themselves at 64-66, .492, tied with Chicago at 20 games behind Philadelphia, but still with enough time to climb to fourth place and the first division.

The Tigers, however, continued to plod along at a .500 pace, going 10-10 over their first twenty games in September and then, in their final series of the campaign, totally collapsed, losing four in a row at Philadelphia to finish in sixth place at 74-80, .481. In keeping with their amazing consistency all season long, the Tigers had identical home and away records, 37-40 both at home and on the road.

Washington, after solid start, turned into an also-ran in August

Although hampered by a weak offense and only one reliable starter, Walter Johnson, Washington got off to a surprisingly good start, playing at a .500 clip through June 25, finding themselves tied with Detroit for fourth place at 35-35, ten games behind the A's. Even at the end of June, Washington was within two games of .500 (50-52) and locked in a contentious battle with New York, Chicago, and Detroit in a battle to make the first division.

For the final third of the season, however, the Senators slowly drifted down in the standings. In mid-August, Washington suffered a pair of five-game losing streaks while losing 10 of 13. For the month, the Senators lost 19 of 28 games, dropping them into seventh place, where they remained until season's end, ending up at 70-84, .455, - 31 games.



LHP Barney Pelty, StL 9-14, 3.46 ERA

The woeful Browns held up the rest of the league

The St. Louis Browns (45-109, .292, - 56 games) were the perfect doormat, residing in the AL cellar from Opening Day until the season's end.

The Browns immediately signaled their ineptness by starting the season with an Opening Day 4-0 shutout loss to Detroit's Bill Donovan, the start of a seven-game losing streak before the finally won their first game on April 20, surprising Philadelphia 9-2, behind righthander Joe Lake, who threw a seven-

hit complete game. The Browns dropped their next two games, before Barney Pelty shut out Boston 1-0, after which the Brownies fell into another losing streak, this one six games in duration.

St. Louis ended April 3-15 and then suffered through five game and six game losing streaks during May before finally experiencing some success, winning three in a row from the Tigers May 27-29.

By June 16, the Browns bottomed out, falling to 14-47, .230, 26 games behind the A's and Cleveland, who were both tied for first. From June 17 through rest of the campaign, the Browns were still bad, but just not as bad as their start to the season. The Brownies went 31-62, .333, a considerable improvement over their start, but far from enough to keep them from sliding to an astounding 56 games behind Philadelphia by season's end.

Even after their June 17 "turnaround," the Browns continued to suffer many embarrassing moments including:

- Losing streaks of eight, six, and five games.
- An August 7 no-hitter by the A's Jack Coombs.
- Thirteen shutout losses, including four shutouts in nine games to start September.

The Browns completed an awkward Triple Crown, finishing last in the league in batting (.242) and OBP (.302), pitching (4.69 ERA, more than a half-run worse than New York, who was seventh in ERA at 4.15. To complete the picture, the Browns defense committed a league-leading 256 errors, 27 more than the league's seventh worst defensive team, New York.

Team by team recap

First place: Philadelphia A's 101-53, .656, +14 games

The pennant winning Philadelphia A's success revolved around the league's best pitching staff and defense and an offense that was second only to that of Detroit.

No other team in the league could match the A's starting pitching depth. The A's relied on a five-man starting unit led by **Jack Coombs** (25-12, league-leading 1.72 ERA), **Chief Bender** (20-6, 2.48) and **Cy Morgan** (19-7, 2.30, league-leading 135 BB). Rounding out Philadelphia's Big Five were veteran lefty **Eddie Plank** (17-11, 2.10) and lefty **Harry Krause** (14-7, 3.71). Combined, the Big Five were 95-43.

P Jack Coombs, Phila. 25-12, 1.72 ERA led AL

The A's team ERA of 2.76 was better by more than a half-run per game than second-place Boston's team ERA of 3.23. Philadelphia pitchers threw 17 shutouts with Coombs and Morgan both with five shutouts and Plank with four. Coombs led the league with 29 complete games and the A's recorded 100 CG as a team, the most in the AL.

Offensively, the A's were third in the AL in runs scored with 761, behind Detroit (843) and Boston (776 runs), underlining the importance of their outstanding pitching staff.

The Philly offense was led by RF **Danny Murphy** (.364, 8 HR, 97 RBI, 23 SB), 2b **Eddie Collins** (.334, 81 RBI, 53 SB, .424 OBP) and 3b **Frank "Home Run" Baker** (.275, 10 HR, team-leading 98 RBI). Leadoff man LF **Bris Lord** hit .301 combined with a sparkling .431 OBP and 1b **Stuffy McInnis** hit .316, with 10 triples. Backup C **Jack Lapp** hit a robust .334 in 56 games.

Defensively, Philadelphia was easily the best defensive team in the AL, committing 146 errors, 25 fewer than any other team in the league. Eddie Collins and SS **Jack Barry** combined as the best

middle infield combo in the league while McInnis and 3b Frank Baker anchored the corners. Outfielders Lord, CF **Rube Oldring**, and Murphy matched up with Boston's outfield as the best defensive group of outfielders in the American League. Behind the plate, C **Ira Thomas**, backed up by Lapp and Paddy Livingstone, comprised the league's most solid defense catching staff.

Second place: Boston Red Sox 87-67, 565, -14 games



RF Harry Hooper, Boston .349, 73 RBI, 30 SB and 10 outfield assists

The Red Sox rode the right arm of **Joe Wood** (26-12, 2.03, league-leading 254 strikeouts) and the outfield trio of All-Star LF **Duffy Lewis** (.368, 12 HR, 98 RBI), RF **Harry Hooper** (.349, a surprising 73 RBIs from the leadoff slot, 30 SB), CF **Tris Speaker** (.315, 8 HR, 80 RBI) into second place. Also contributing was surprising All-Star SS **Steve Yerkes** (.292, 78 RBIs), who only committed 15 errors at SS throughout the season.

After playing at a 39-39, .500 clip through July 4, the Red Sox turned it up a, going 48-28, .632, through the end of the season, only a game less than the A's, who went 49-27, .645 for the same period. The surge lifted Boston into second.

The Red Sox were fourth in batting in the league hitting .278 as a team, but scoring 776 runs, second in the league. Defensively, their OF trio of Lewis, Speaker, and Hooper was outstanding, while Yerkes was solid at SS and 3b **Larry Gardner** was a standout at the hot corner. Boston committed a team total 161 errors, only 15 more than league-leading Philadelphia.

Beyond Wood, the Boston pitching depth thinned out quickly, in contrast to the A's Big Five. **Ray Collins** (15-10, 3.11) and **Eddie Cicotte** (13-12, 3.32) were the only other two Red Sox starters besides Wood to win in double figures. Reliever **Charlie (Sea Lion) Hall** (5-7, 4.51) recorded four saves, but fell short as a starter. Number four starter **Larry Pape** (8-11, 2.53) was 10th in the league in ERA, but was undone by 21 unearned runs, almost half of his earned run total of 46 ER allowed.

Larry Gardner hit .252 and drove in 72 runs while SS **Steve Yerkes** hit a surprising .292 and piled up 78 RBIs. 1b **Clyde Engle** hit .281 with 59 RBIs and late season call up OF **Olaf Henriksen** hit .352 in 31 games.

Third place: Cleveland Naps 85-69, .552, -16 games

The Indians were in the thick of the pennant race through July 4 with a 48-30, .615 record, only four games behind the A's, but slumped to a 37-39, .487 record the rest of the way to finish sixteen games behind the A's and a third place finish.



OF Joe Jackson, Cleveland .381, 46 doubles, 80 RBI

Vean Gregg (18-7, 2.07, 7 shutouts) ranked third in the league in ERA while Gene Krapp (14-12, 2.91), George Kahler (14-6, 3.49) teamed with Gregg for a solid starting threesome of starting pitching. Unfortunately, the Tribe had no one to back up their Big Three and Krapp and Kahler suffered from wildness, leading to the Indians leading the league in BB allowed with 508. Cy Falkenberg (8-5, 3.05) threw a no-hitter at Washington, but was only available for 16 starts. Willie Mitchell (8-12, 3.68) was erratic.

Offensively, the Indians hit .281 as a team, third in the league. **Joe Jackson**, a .408 hitter in real life, hit .381, .448 OBP and drove in 80 runs, striking out only 16 times, and scoring 108 runs. **Nap Lajoie** hit a surprising .353 in limited action. CF-3b **Joe Birmingham** (.310, 77 RBI), part-timer **Ted Easterly** (.317, 49 RBI) and 1b **George Stovall** (.300, 75 RBI) were all effective hitters.

Defensively, the Indians made 161 errors, and were frequently hampered by leaky glovework by SS **Ivy Olson** (23 errors), C **Gus Fisher** (18 errors) and a pitching staff that combined to commit 24 miscues.

Fourth place: **Chicago White Sox, 77-77, .500, -24 games** (tie with New York)

The run-starved White Sox finished seventh in the league in scoring with 591 runs, but managed to tie the New York Highlanders for fourth place on the basis of a determined defense and the league's leader in wins, **Ed Walsh** (27-14, 2.33, 28 CG, 238 strikeouts).

Chicago's pitching staff ranked third in ERA (3.24) with Jim Scott (15-12, 2.59) and Dock White (12-12, 2.96) both having decent seasons. The number four starter, Frank Lange (8-12, 4.72) was a disappointment, walking 1119 batters while striking out 101. The remainder of the pitching staff, including old-timer Irv Young (4-7, 4.37) and Fred Olmstead (4-10, 2.28) could not be relied upon for effective relief or spot starts. Latecomers Joe Hovlik (3-2, 2.91) and Joe Benz (3-1, 1.38) shone during the final two months of the season, helping the White Sox tie for fourth place.

Offensively, the White Sox ranked seventh in runs scored with 591 runs, only 44 more than last-place St.

Louis. Indicative of the measures that the White Sox took to remain competitive, they used the sacrifice 151 over the course of the season.

The most reliable Chicago hitters were CF **Pink Bodie** (.261, 70 RBI, 77 runs) 3b **Harry Lord** (.298, 50 RBI, 77 runs) and two White Sox batters, 2b **Amby McConnell** (.313, .366 OBP) and leadoff man CF Pink Bodie (.261, 70 RBI) **McIntyre** (.305, .379) hit over .300, but had little power and little to show for their efforts. LF **Nixey Callahan** hit .291, but only drove in 48 runs. Backup infielder Rollie Zeider (.308) hit well, but was defensively challenged.

Illustrative of the White Sox batting woes were C Billy Sullivan, who hit only .150 and backup Fred Payne, who hit a paltry .185, but played because they were the team's best defensive options. Neither SS **Lee Tannehill** (.211) or 1b **Shano Collins** (.244) were able to contribute much to the White Sox offense.



3b Harry Lord, Chicago .298. 50 RBI. 34 SB

Fourth place: New York Highlanders, 77-77, .500, -24 games (tie with Chicago)

The Highlanders had plenty of batting and a pair of 20-game winners, but a lack of pitching depth and and a leaky defense kept them from rising higher in the standings.

New York hit .275 as a team, scoring 714 runs. The Highlander pitching staff, however, ranked seventh in ERA (5.14), giving up 783 runs, 158 of them unearned, underlining the New Yorker's defensive woes (229 errors, second-most in the league).

LF **Birdie Cree** (.354, 98 RBIs, 32 doubles, 36 SB) led the New York offense and was an All-Star candidate. At 1b, Hal Chase (.283, 80 RBI, 36 doubles, 31 SB) was the Highlanders' most reliable infielder. The left side of the Highlander infield was error-prone. SS **Jack Knight** (.274, 86 RBI) led AL shortstops in batting, but committed 34 errors. Likewise, 3b **Roy Hartzell** (.313, 73 RBI, 82 runs) provided plenty of pop at the plate, but made 35 errors.

RF **Harry Wolter** hit .305 with 18 triples. CF **Bert Daniels** hit. .284 and scored 85 times, but was horrendous in the field, making 20 errors.



Russ Ford, NY 20-13, 2.08

Righthander **Russ Ford** (20-13, 2.08) got off to a terrific start and was 12-3 by July 1, but only went 8-10 the rest of the way. **Ray Caldwell** (20-10, 3.41) was 17-7 as a starter and his solid relief pitching earned him All-Star honors as the league's best reliever.

Number three starter **Jack Warhop** (11-14) was less than average and neither lefty **Hippo Vaughn** (7-10, 5.26) and **John Picus Quinn** (7-11, 5.04) were able to provide much support to the Highlanders pitching.

Sixth place: Detroit Tigers, 74-80, .481, -27 games

The hard-hitting Tigers were a fascinating sixth place club. The Tigers led the AL in batting, had two .400-plus hitters and three batters with 100 or more RBIs. So how did they finish sixth?

The middle of Tigers batting order combined to drive in 395 runs, led by RF **Sam Crawford** (.414, league-leading 157 RBI, 118 runs) who batted behind **Ty Cobb**, who led the league leader in batting (.427), runs (152), hits (267), triples (26) and was runner-up to Washington's Clyde Milan in SB (67). Batting behind Cobb and Crawford was 1b Jim Delahanty (.336, 132 RBI, 34 doubles, 18 triples).

The Tigers problem was that the rest of the usual starting lineup was non-existent at the plate. The remainder of the Tigers starters hit a combined .226, lacked power, and was not very good defensively. LF **Davy Jones**, pressed into overtime service because of injuries to the other LF, **Delos Drake** (.271, 19 RBI) hit only .244 and only had six extra-base hits among his 94 hits. SS **Donie Bush** hit only .199, 3b **George Moriarity** hit a weak .209, and 2b **Charlie O'Leary** hit .244, with only nine extra base hits.

Defensively, the Tigers committed 178 errors, third in the league for fewest errors, but the timing of the errors cost them plenty of runs, as reflected by 126 unearned runs allowed.



RHP Ed Willet, Detroit 18-9, 3.43

Only **Ed Willett** (18-9, 3.43) and **George Mullin** (15-13, 2.80) were reliable on the mound. **Bill Donovan** (9-8, 3.75) was injured half the season and made only 20 starts. **Ed Lafitte** (8-12, 4.74) and **Ed Summers** (8-15, 4.32) were well below average and could not consistently win.

Seventh place: Washington Senators 70-84, .455, -31 games

The Senators got off to a decent start and were only one game behind .500 (35-36, tied for fourth) as late as June 27. Washington faded, however, going 35-48 the rest of the way to finish in seventh place. Starved for runs all season long, the Senators lacked power, hitting only 21 homers all season, and had to rely on speed to try and bolster a lack of productive hitting. As a team, the Senators hit only .244, only two points better than the cellar-dwelling Browns and were last in the league in slugging percentage (.300).

The mainstay for Washington was workhorse **Walter Johnson** (22-16, 2.10, 26 CG, six shutouts, 196 strikeouts). Righthander **Bob Groom** surprised (16-15, 4.44), despite a penchant for allowing runs. Groom had an outside shot at twenty wins, but lost his last four stars of the season, two of them via shutout losses.

The remainder of the starting staff was poor, including **Tom Hughes** (10-18, 3.92), **Dixie Walker** (11-12, 4.49) and **Dolly Gray** (3-11, 5.14).

CF **Clyde Milan** (.295, 105 runs, league-leading 73 SB), 1b Germany Schaefer (.305, 53 RBI), and 2b Kid **Elberfeld** (.231, .393 OBP, league-leading 95 BB) were effective at getting on base. Behind them, however, the remainder of the hitters were not very consistent.

RF **Doc Gessler** (.309, 77 RBI) and LF **Tilly Walker** (.276, 62 RBI) had moments, but the rest of the Senators were a drag on the offense. C **Gabby Street** hit only .205, SS **George McBride** hit .200, and 3b **Wid Conroy** hit .202). OF **Jack Lelivelt** hit well in part-time duties, (.317, 31 RBI), but was lacking defensively.



OF Clyde Milan, Washington .295, 105 runs, led AL with 73 SB

Eighth place: St. Louis Browns, 45-109, .292, -56 games

The Browns started the season with a seven-game losing streak and resided in the cellar for the entire season. Along the way, the Browns suffered through an eight-game losing streak, two seven-game losing streaks, four six-game losing streaks and two five-game losing streaks.

The high point of the year for St. Louis occurred May 27-29, when they beat Detroit three in a row, the first time they had won consecutive games. The Browns also won three in a row in late September, beating New York 5-3 and taking the first two games of their final series with Washington 2-1 and 4-3.

The Browns pitching staff, backed up on a leaky defense that committed 256 errors, gave up runs at a prodigious rate (903 runs) and allowed 190 unearned runs, far more than anyone else in the league. Browns hitters were equally as inept, ranking last in the league in batting (.242) and on-base percentage (.302) and first in the league in strikeouts with 831 whiffs.

Jack Powell (9-20, 2.89) led the league in losses. **Barney Pelty** (9-14, 3.46) pitched well on occasion, but the rest of the staff was miserable. Lefty **Earl Hamilton** (6-16, .5.52), **Joe Lake** (8-14, 4.25), **Roy Mitchel** (6-9, 5.26), **Lefty George** (3-11, 5.24) and **Red Nelson** (1-10, 9.76) suffered pounding after pounding as the Brownies absorbed loss after loss.



2b Frank LaPorte, St. Louis .261, 28 2b, 74 RBI

Cleanup hitter 2b **Frank LaPorte** hit .261 and drove in a team-leading 74 runs. Leadoff man **Burt Shotton** (.296, .350 OBP) was adequate and 3b **Jimmy Austin** (.261, walked 68 times and stole 38 bases). The Browns lacked a 1b that could hit and had to rely on weak-fielding, weak-hitting **Jack Black** (.199) for much of the season. **Dode Criss** (.337) hit well, but only played in 37 games and **Dave Rowan** (.403) only had 67 at bats before bowing out the remainder of the season in June.

Defensively, St. Louis gave away plenty of runs with C **Jim Stephens** committing 32 errors and SS **Bobby Wallace** booting 31 chances. LaPorte, Austin, and C Jay Clarke all committed in excess of 20 errors.

1911 American League Replay Inside the Pennant Race

		Re	play Resi	ults			Re	eal Life R	esults	
		W	<u>L</u>	Pct.	GB	<u>!</u>	\underline{W}	<u>L</u>	Pct.	<u>GB</u>
Philadelphia Athletics		101	53	.656			101	50	.669	
Boston Red Sox		87	67	.565	14		77	74	.510	24
Cleveland Naps		85	69	.552	16		80	73	.523	22
Chicago White Sox		77	77	.500	24		77	74	.510	24
New York Highlanders		77	77	.500	24		76	76	.500	25 1/2
Detroit Tigers		74	80	.481	27		89	65	.578	13 1/2
Washington Senators		79	84	.455	31		64	90	.416	38 1/2
St. Louis Browns		45	109	.292	56		45	107	.296	56 1/2
			Team v	v. Tear	n Res	ults				
	<u>Phila</u>	<u>Bos</u>	Cleve	e <u>Ch</u>	<u>i</u>	<u>NY</u>	<u>Det</u>	Wash	<u>StL</u>	Wins
Philadelphia	-	11	14	13	3	15	15	16	17	103
Boston	11	-	11	13	3	13	10	11	18	87
Cleveland	8	11	-	12	2	8	15	16	15	85
Chicago	9	9	10		-	11	14	8	16	77
New York	7	9	14	11	L	-	10	12	14	77
Detroit	7	12	7	8	3	12	-	14	14	74
Washington	6	11	6	14	ļ	10	8	-	15	70
St. Louis	<u>5</u>	<u>4</u>	<u>7</u>	<u>e</u>	<u>.</u>	<u>8</u>	<u>8</u>	<u>7</u>	Ξ	<u>45</u>
Losses	53	67	62	77	7	77	80	84	109	616
Read across for wins, do	wn for tosses									
<u>East v</u> <u>East</u>	<u>W-L</u>	Pct.	<u>GB</u>	<u>E</u>	ast <u>v</u> V	Vest	W-L	Pct.	<u>GB</u>	
Philadelphia	42-24	.636	· -	P	hilade	lphia	59-29	.670	-	
Boston	35-31	.530	7	Е	oston		52-36	.590	7	
New York	28-38	.424			lew Yo		49-39	.556	10	
Washington	27-39	.409			Vashin	gton	43-45	.489	16	
Total	132-132	.500) -	Т	'otal		203-149	.576	-	
West v West	W-L	Pct.	GB	v	Vest v	East	W-L	Pct.	<u>GB</u>	
Cleveland	42-24	.636			etroit		45-43	.511		
Chicago	40-26	.606		C	levelar	nd	43-45	.489	2	
Detroit	29-39	.439	9 13	C	hicago		37-51	.420	8	
St. Louis	21-45	.318	3 21	S	t. Louis	S	24-64	.273	21	
Total	132-132	.500) -	Т	'otal		149-203	.423	-	

1911 AL Pennant Race month by month

Standings thru April 30

<u>April</u>	\underline{W} \underline{L}	Pct.	<u>GB</u>	Cumulative	W	<u>L</u>	Pct.	<u>GB</u>
Philadelphia	13 5	.722	-	Philadelphia	13	5	.722	-
Cleveland	13 5	.722	-	Cleveland	13	5	.722	-
Chicago	10 8	.556	3	Chicago	10	8	.556	3
New York	9 9	.500	4	New York	9	9	.500	4
Boston	8 10	.444	5	Boston	8	10	.444	5
Detroit	8 10	.444	5	Detroit	8	10	.444	5
Washington	8 10	.444	5	Washington	8	10	.444	5
St. Louis	3 15	.167	10	St. Louis	3	15	.167	10
			Cton	dings than More 21				
			Stall	dings thru May 31				
<u>May</u>	<u>W</u> <u>L</u>	Pct.	<u>GB</u>	Cumulative	W	L	Pct.	GB
Philadelphia	19 9	.679	-	Philadelphia	32	14	.696	-
Boston	19 9	.679	-	Cleveland	29	17	.630	3
Cleveland	16 12	.571	3	Boston	27	19	.587	5
Washington	15 13	.536	4	Washington	23	23	.500	9
Detroit	14 14	.500	5	Detroit	22	24	.478	10
New York	11 17	.393	8	Chicago	20	26	.435	12
Chicago	10 18	.357	9	New York	20	26	.435	12
St. Louis	8 20	.286	11	St. Louis	11	35	.239	21
			Stan	dings thru June 30				
<u>June</u>	<u>W</u> <u>L</u>	Pct.	<u>GB</u>	Cumulative	W	<u>L</u>	Pct.	<u>GB</u>
New York	17 11	.607	-	Philadelphia	49	25	.662	-
Philadelphia	17 11	.607	-	Cleveland	45	29	.608	4
Cleveland	16 12	.571	1	Boston	38	36	.514	11
Chicago	15 13	.536	2	New York	37	37	.500	12
Detroit	14 14	.500	3	Detroit	36	38	.486	13
Washington	12 16	.429	5	Washington	35	39	.473	14
Boston	11 17	.393	6	Chicago	35	39	.473	14
St. Louis	10 18	.357	7	St. Louis	21	53	.284	28
			Stan	dings thru July 31				
<u>July</u>	<u>W</u> <u>L</u>	Pct.	<u>GB</u>	<u>Cumulative</u>	W	<u>L</u>	Pct.	<u>GB</u>
Philadelphia	20 8	.714	<u>ub</u>	Philadelphia	69	33	.676	<u>ub</u>
Boston	17 11	.607	3	Boston	55	47	.539	14
Chicago	16 12	.571	4	Cleveland	55	47	.539	14
Detroit	14 14	.500	6	Chicago	51	51	.500	18
Washington	14 14	.500	6	Detroit	50	52	.490	19
New York	14 14		9					
Cleveland		.393		Washington New York	49 40	53 E4	.480	20
	10 18	.357	10		48 21	54 71	.471 .284	21
St. Louis	10 18	.357	10	St. Louis	31	71	.284	38

Standings thru August 31

<u>August</u>	<u>W</u> <u>L</u>	Pct.	<u>GB</u>	Cumulative	W	<u>L</u>	Pct.	<u>GB</u>
Boston	19 9	.679	-	Philadelphia	84	46	.646	-
Cleveland	18 10	.643	1	Boston	74	56	.569	10
New York	17 11	.607	2	Cleveland	73	57	.562	11
Philadelphia	15 13	.536	4	New York	65	65	.500	19
Detroit	14 14	.500	5	Chicago	64	66	.492	20
Chicago	13 15	.464	6	Detroit	64	66	.492	20
Washington	9 19	.321	10	Washington	58	72	.446	26
St. Louis	10 18	.357	12	St. Louis	38	92	.292	46

Standings thru September 28 (Final)

<u>September</u>	W	<u>L</u>	Pct.	<u>GB</u>	Final Standings	W	<u>L</u>	Pct.	<u>GB</u>
Philadelphia	17	7	.708	-	Philadelphia	101	53	.656	-
Boston	13	11	.542	4	Boston	87	67	.565	14
Chicago	13	11	.542	4	Cleveland	85	69	.552	16
Cleveland	12	12	.500	5	New York	77	77	.500	24
New York	12	12	.500	5	Chicago	77	77	.500	24
Washington	12	12	.500	5	Detroit	74	80	.481	27
Detroit	10	14	.417	7	Washington	70	84	.455	31
St. Louis	7	17	.292	10	St. Louis	45	109	.292	56

Standings down the stretch

Sept. 7 (Labor Da	<u>y) W L</u>	Pct.	<u>GB</u>	<u>Sept. 14</u>	W	<u>L</u>	Pct.	<u>GB</u>
Philadelphia	88 48	.647	-	Philadelphia	94	48	.662	-
Boston	77 59	.566	11	Boston	81	61	.570	13
Cleveland	77 59	.566	11	Cleveland	78	64	.549	15
Chicago	68 68	.500	20	New York	71	71	.500	23
New York	68 68	.500	20	Chicago	70	72	.492	24
Detroit	67 69	.493	21	Detroit	70	72	.492	24
Washington	60 76	.441	28	Washington	64	78	.450	30
St. Louis	39 97	.287	49	St. Louis	40	102	2 .282	54
				Athletics clinch	ed penn	ant c	on Sept.	14
				Athletics clinche	ed penn	ant o	on Sept.	14
<u>Sept. 21</u>	<u>W L</u>	Pct.	<u>GB</u>	Athletics clinches Sept. 28	ed penn <u>W</u>	ant o	on Sept. <u>Pct.</u>	14 <u>GB</u>
Sept. 21 Philadelphia	<u>W</u> <u>L</u> 95 53	<u>Pct.</u> .642	<u>GB</u> -		•		•	
-				<u>Sept. 28</u>	<u>W</u>	<u>L</u>	<u>Pct.</u>	<u>GB</u>
Philadelphia	95 53	.642	-	<u>Sept. 28</u> Philadelphia	<u>W</u> 101	<u>L</u> 53	Pct.	<u>GB</u>
Philadelphia Boston	95 53 85 63	.642 .574	10	<u>Sept. 28</u> Philadelphia Boston	<u>W</u> 101 87	<u>L</u> 53 67	Pct. .656 .565	<u>GB</u> - 14
Philadelphia Boston Cleveland	95 53 85 63 82 66	.642 .574 .554	10 13	<u>Sept. 28</u> Philadelphia Boston Cleveland	<u>W</u> 101 87 85	<u>L</u> 53 67 69	Pct. .656 .565	GB - 14 16
Philadelphia Boston Cleveland Chicago	95 53 85 63 82 66 75 73	.642 .574 .554 .507	10 13 20	Sept. 28 Philadelphia Boston Cleveland Chicago	<u>W</u> 101 87 85 77	<u>L</u> 53 67 69 77	Pct. .656 .565 .552	<u>GB</u> - 14 16 24
Philadelphia Boston Cleveland Chicago New York	95 53 85 63 82 66 75 73 74 74	.642 .574 .554 .507 .500	10 13 20 21	Sept. 28 Philadelphia Boston Cleveland Chicago New York	W 101 87 85 77 77	<u>L</u> 53 67 69 77	Pct. .656 .565 .552 .500	GB - 14 16 24 24

St. Louis

42106

.254

53

St. Louis

109 .292 56

		Tean	n records Mont	th by Month				
Philadelphia Athletics				y				GA
Month by month	W	<u>L</u>	Pct.	<u>Cumulative</u>	W	<u>L</u>	Pct.	Cumulative
April	13	5	.722	April	13	5	.722	-
May	19	9	.678	May	32	14	.696	+4
June	17	11	.607	June	49	25	.662	+4
July	20	8	.714	July	69	33	.676	+4
August	15	13	.536	August	84	46	.646	+10
<u>September</u>	<u>17</u>	<u>7</u>	<u>.708</u>	September	101	53	.656	+14
Total	101	53	.656	•				
Boston Red Sox								GB
Month by month	W	<u>L</u>	Pct.	<u>Cumulative</u>	W	L	Pct.	<u>Cumulative</u>
April	8	10	.444	April	8	10	.444	-5
May	19	9	.679	May	27	19	.587	-5
June	11	17	.393	June	38	36	.514	-11
July	17	11	.607	July	55	47	.539	-14
August	19	9	.679	August	74	56	.569	-10
<u>September</u>	<u>13</u>	<u>11</u>	.542	September	87	67	.565	-14
Total	87	67	.565	September	07	07	.505	11
10001	0,	0,	.000					
Cleveland Naps								GB
Month by month	W	<u>L</u>	Pct.	<u>Cumulative</u>	W	<u>L</u>	Pct.	<u>Cumulative</u>
April	13	5	.722	April	13	5	.722	-
May	16	12	.571	May	29	17	.630	3
June	16	12	.571	June	45	29	.608	-4
July	10	18	.357	July	55	47	.539	-14
August	18	10	.643	August	73	57	.562	-11
<u>September</u>	<u>12</u>	<u>12</u>	<u>.500</u>	September	85	69	.552	-16
Total	85	69	.552					
Chicago White Sox								GB
Month by month	W	<u>L</u>	Pct.	<u>Cumulative</u>	W	<u>L</u>	Pct.	Cumulative
April	10	8	.556	April	10	8	.556	
May	10	18	.357	May	20	26	.435	-12
June	15	13	.536	June	35	39	.473	-14
July	16	12	.571	July	51	51	.500	-18
August	13	15	.464	August	64	66	.492	-20
<u>September</u>	<u>13</u>	<u>11</u>	<u>.542</u>	September	77	77	.500	-24
Total	77	77	.500	-				
New York Highlanders								GB
Month by month	<u>W</u>	<u>L</u>	Pct.	<u>Cumulative</u>	W	<u>L</u>	Pct.	Cumulative
April	9	9	.500	April	9	9	.500	-4
May	11	17	.393	May	20	26	.435	-12
June	17	11	.607	June	37	37	.500	-12
July	11	17	.393	July	48	54	.471	-21
August	17	11	.607	August	65	65	.500	-19
<u>September</u>	<u>12</u>	<u>12</u>	.500	September	77	77	.500	-24
<u>September</u> Total	<u>12</u> 77	77	.500	Soptimber	.,	• •	.500	
	.,	.,	.500					

Detroit Tigers									GB
Month by month	W	<u>L</u>	Pct.	Cumula	ative	W	L	Pct.	<u>Cumulative</u>
April	8	10	.444	<u>eamus</u> April	<u>acive</u>	8	10	.444	-5
May	14	14	.500	May	22	24	.478	-10	
June	14	14	.500	June		36	38	.486	-13
July	14	14	.500	July		50	52	.490	-19
August	14	14	.500	August		64	66	.492	-20
<u>September</u>	10	14	.417	Septem		74	80	.481	-27
Total	74	80	.481						
Washington Senators									GB
Month by month	\underline{W}	<u>L</u>	Pct.	<u>Cumula</u>	<u>ative</u>	\underline{W}	<u>L</u>	Pct.	Cumulative
April	8	10	.444	April		8	10	.444	-
May	15	13	.536	May		23	23	.500	-9
June	12	16	.429	June		35	39	.473	-14
July	14	14	.500	July		49	53	.480	-20
August	9	19	.321	August		58	72	.446	-26
<u>September</u>	<u>12</u>	<u>12</u>	<u>.500</u>	Septem	ıber	70	84	.455	-31
Total	70	84	.455						
St. Louis Browns									GB
Month by month	W	<u>L</u>	Pct.	<u>Cumula</u>	<u>ative</u>	\underline{W}	<u>L</u>	Pct.	<u>Cumulative</u>
April	3	15	.167	April		3	15	.167	-10
May	8	20	.280	May		11	35	.239	-21
June	10	18	.357	June		21	53	.284	-28
July	10	18	.357	July		31	71	.304	-38
August	7	21	.250	August		38	92	.292	-46
<u>September</u>	<u>7</u>	<u>17</u>	<u>.292</u>	Septem	ıber	45	109	.292	-56
Total	45	109	.292						
<u>Home</u>	W	<u>L</u>	Pct.	<u>Away</u>	W	<u>L</u>	Pct.		
Philadelphia	53	<u>u</u> 24	.688	Boston	49	28	.636		
Chicago	41	36	.532	Philadelphia		29	.636		
Cleveland	39	38	.506	Cleveland	46	31	.597		
New York	39	38	.506	New York	38	39	.494		
Boston	38	39	.494	Detroit	37	40	.481		
Detroit	37	40	.481	Chicago	36	41	.468		
Washington	35	42	.455	Washington	35	42	.455		
St. Louis	23	54	.299	St. Louis	22	55	.286		
St. Louis	23	54	.2))	St. Louis	<i>LL</i>	33	.200		
Extra Inning games				One-r	un gan	ies			
	W	<u>L</u>	Pct.		W	<u>L</u>	Pct.		
New York	8	4	.667	Cleveland	36	23	.610		
Cleveland	11	7	.611	Philadelphia	26	19	.578		
Chicago	8	6	.571	New York	23	18	.561		
Washington	8	8	.500	Chicago	26	22	.542		
Philadelphia	7	8	.467	St. Louis	23	26	.469		
St. Louis	6	7	.462	Washington	24	29	.453		
Detroit	4	6	.400	Boston	20	29	.408		
Boston	6	12	.333	Detroit	16	29	.356		

1-0 games	W	<u>L</u>	Pct.	Shutout losses
Cleveland	3	0	1.000	St. Louis 21
Washington	1	0	1.000	Washington 14
Philadelphia	3	1	.750	Chicago 13
St. Louis	1	2	.333	New York 12
Boston	1	3	.250	Cleveland 11
New York	0	1	.000	Philadelphia 8
Chicago	0	2	.000	Boston 6
Detroit	0	0	.000	Detroit 6

Most runs in game	Date	vs.	Score
Cleveland	July 18	Washington	21-0
New York	June 21	St. Louis	20-11
Philadelphia	May 3	Detroit	19-3
Cleveland	July 20	Washington	18-8
Washington	July 24	St. Louis	17-1
New York	June 10	Detroit	17-3
Boston	May 10	Washington	17-4
Detroit	May 8	Cleveland	17-7

Longest games

Date	Score	Innings
June 22	Washington 5, St. Louis 4	18
June 20	Chicago 6, Philadelphia 5	17
May 28	Cleveland 4, Chicago 3	16
July 18	St. Louis 5, New York 4	14
July 20	Detroit 4, Boston 3	14
May 24	Washington 3, Philadelphia 2	13

1911 American League Team Totals

<u>Team</u>	Avg OB	<u>P</u> <u>G</u>	AB	ļ	R	<u>H</u>	<u>2B</u>	<u>3B</u>	HR	RBI	BB	<u>K</u>	SB-CS	<u>SH</u>	<u>SF</u> <u>H</u>	B DP	<u>E</u>
Detroit	.285 .34	7 154	543	4 84	43 1	550	233	96	46	760	487	644	176-73	55	51 5	8 118	178
Philadelphia	.284 .34	1 154	539	2 76	51 1	532	254	101	42	696	436	550	178-62	93	59 5	9 101	146
Cleveland	.281 .33	2 154	547	0 71	19 1	539	279	94	36	648	379	615	115-61	75	34 5	2 125	161
Boston	.278 .34	8 154	536	9 77	76 1	495	220	70	41	684	512	592	124-74	59	51 8	4 120	192
New York	.275 .34	0 154	526	9 71	14 1	451	192	100	27	661	491	628	181-85	72	48 5	4 120	229
Chicago	.256 .31	2 154	523	9 59	91 1	339	195	71	29	527	409	707	139-79	151	40 4	2 107	189
Washington	.244 .31	6 154	528	2 61	15 1	288	148	42	21	550	521	758	256-84	59	41 5	4 94	193
St. Louis	.242 .30	2 154	522	5 54	47 1	262	172	61	24	493	438	831	143-53	80	31 2	4 97	256
AL Average	.268 .30	4 154	533	5 69	96 1	432	212	<i>79</i>	33	627	459	666	164-71	81	44 5	3 110	193
<u>Team</u>	<u>W-L</u>	<u>ERA</u>	<u>Apr</u>	<u>GS</u>	<u>CG</u>	<u>Sh</u>	<u>Sv</u>	<u>IP</u>	-	<u>H</u>		R-ER	<u>HR</u>	BE	<u>SO</u>	HB	WP
Philadelphia	101- 53	2.76	203	l54	100	17	6	1393	1.3	1154	1 5	16-42	26 23	494	709	49	18
Boston	87-67	3.22	213	l54	92	14	6	1392	2.0	1343	3 6	38-49	98 22	462	779	46	14
Chicago	77-77	3.24	204	l54	81	15	7	1390	0.3	1380) 6	07-50)1 27	462	739	58	21
Cleveland	85-69	3.58	216	L54	86	15	6	1397	7.3	1382	2 6	58-55	56 32	508	737	50	29
Washington	70-84	3.98	221	l54	82	10	5	1383	3.3	1490) 7	33-61	l1 52	381	655	56	32
Detroit	74-80	4.05	208	L54	88	9	3	1363	1.0	1496	5 7	38-61	12 23	474	511	43	23
New York	77-77	4.15	223	l54	77	6	13	1354	1.7	1538	3 7	83-62	25 40	437	722	63	37
St. Louis	45- 109	4.69	234	l54	56	4	6	1367	7.7	1658	3 9	03-71	13 41	474	520	62	24
AL Average	77-77	3.70	215	154	83	11	7	137	9. <i>7</i>	1430	9 6	97-56	58 <i>33</i>	461	672	53	25

Balks New York 3, Chicago 2, St. Louis 2, Cleveland 1

Philadelphia's pitching was clearly a primary reason the A's won the pennant. The Athletics 2.76 team ERA was nearly a half-run better than second-place Boston and the A's pitchers allowed only 426 runs, 72 less than the Red Sox. The A's, with five solid starters, also had the fewest pitcher appearances (203), one less than pitching-reliant Chicago, and led the AL in complete games with 100.

Detroit, despite leading the AL in batting, home runs, and scoring, but managed only a sixth place finish. Their team ERA of 4.05 was sixth in the league and the Tigers recorded a league-low three saves. Philadelphia was only one percentage point behind Detroit in batting with a .284 team batting average and the A's led the league in triples with 101.

The A's defense committed 146 errors, 25 less than Cleveland, who was second in fewest errors committed.

Washington tried to offset their lack of power with speed and ran the bases aggressively, leading the league in steals with 256 SB, led by league leader Clyde Milan (73) and teammates Germany Schaefer (39) and Kid Elberfeld (38). The Senators pitching staff was generous with home runs served up, giving up 52 round-trippers, far more than any other team in the league.

The woeful St. Louis Browns gave up 903 runs, 190 of them unearned, indicative of their poor defense, which committed 256 errors. In contrast, Philadelphia gave up only 90 unearned runs.

Chicago, like Washington, saddled with a weak offense, employed 151 sacrifices, far more than any other team in the league. Philadelphia, even with their solid offense, was second in sacrifices with 93.

1911 American League Batting Leaders

1 2 3 4 5 6 7 8 9 10	Batting Average (Min 4 Ty Cobb, Det Sam Crawford, Det Joe Jackson, Cleve Duffy Lewis, Bos Danny Murphy, Phila Birdie Cree, NYH Harry Hooper, Bos Jim Delahanty, Det Eddie Collins, Phila Stuffy McInnis, Phila	77 PA) .427 .414 .381 .368 .364 .354 .349 .336 .334 .316	On Base Pct. (Min 477) Sam Crawford, Det Ty Cobb, Det Joe Jackson, Cleve Doc Gessler, Wash Eddie Collins, Phila Harry Hooper, Bos Duffy Lewis, Bos Birdie Cree, NYH Danny Murphy, Phila Roy Hartzell, NYH	.488 .468 .448 .426 .424 .424 .421 .408 .405	Runs Batted In Sam Crawford, Det Jim Delahanty, Det Ty Cobb, Det Frank Baker, Phila Birdie Cree, NYH Duffy Lewis, Bos Danny Murphy, Phila Jack Knight, NYH Eddie Collins, Phila Three tied with	157 132 106 98 98 97 86 81 80
1 2 3 4 5 6 7 8 9 10	Base Hits Ty Cobb, Det Sam Crawford, Det Joe Jackson, Cleve Jim Delahanty, Det Danny Murphy, Phila Harry Hooper, Bos Birdie Cree, NYH Clyde Milan, Wash Burt Shotton, StL Marty McIntyre, CWS	267 235 222 198 196 195 193 192 180 178	Doubles Bris Lord, Phila Ty Cobb, Det Joe Jackson, Cleve Sam Crawford, Det Duffy Lewis, Bos Jack Graney, Cleve Frank Baker, Phila Hal Chase, NYH Tris Speaker, Bos Jim Delahanty, Det	51 46 46 38 38 37 36 36 36 36 34	Triples Ty Cobb, Det Donie Bush, Det Jim Delahanty, Det Harry Wolter, NYH Birdie Cree, NYH Rube Oldring, Phila Harry Lord, CWS Sam Crawford, Det Danny Murphy, Phila Shano Collins, CWS Roy Hartzell, NYH	26 19 18 18 17 17 15 15 14
1 2 3 4 5 6 7 8 9	Home runs Sam Crawford, Det Duffy Lewis, Bos Frank Baker, Phila Joe Jackson, Cleve Ty Cobb, Det Danny Murphy, Phila Tris Speaker, Bos Nixey Callahan, CWS Birdie Cree, NYH Five tied with	12 12 10 9 8 8 8 7 7 6	Runs scored Ty Cobb, Det Donie Bush, Det Sam Crawford, Det Joe Jackson, Cleve Tris Speaker, Bos Clyde Milan, Wash Harry Hooper, Bos Clyde Engle, Bos Danny Murphy, Phila Frank Baker, Phila	152 138 118 108 108 105 104 98 92 90	Bases on balls Donie Bush, Det Sam Crawford, Det Kid Elberfeld, Wash Doc Gessler, Wash Clyde Milan, Wash Eddie Collins, Phila Roy Hartzell, NYH Harry Hooper, Bos Marty McIntyre, CWS Jimmy Austin, StLB	98 97 95 83 81 72 72 72 70 68
1 2 3 4 5 6 7 8 9 10	Stolen bases Clyde Milan, Wash Ty Cobb, Det Eddie Collins, Phila Germany Schaefer, W Jimmy Austin, StLB Kid Elberfeld, Wash Nixey Callahan, CWS Birdie Cree, NYH Harry Lord, CWS Hal Chase, NYH	73 67 53 ash39 38 38 36 36 36 34	Caught Stealing Clyde Milan, Wash Ty Cobb, Det Eddie Collins, Phila Joe Jackson, Cleve Roy Hartzell, NYH Harry Lord, CWS Hans Lobert, Phila Tris Speaker, Bos Doc Gessler, Wash Harry Wolter, NYH	34 21 19 16 15 15 15 15 14	Strikeouts Jimmy Austin, StLB George McBride, Wash Ping Bodie, CWS Wid Conroy, Wash Danny Murphy, Phila Ivy Olson, Cleve Bill Cunningham, Wash George Moriarity, Det Three tied with	90 86 77 75 71 71 67 67

(Sacrifice hits		Sacrifice Flies		At bats	
	Harry Lord, CWS 24	L	Sam Crawford, Det	17	Clyde Milan, Wash	659
	Lee Tannehill, CWS 23		Jack Knight, NYH	11	Ty Cobb, Det	626
	Rube Oldring, Phila 17		Frank Baker, Phila	9	Frank Baker, Phila	611
	vy Olson, Cleve 14		Jack Barry, Phila	9	Burt Shotton, StLB	608
	Oscar Stanage, Det 14		Larry Gardner, Bos	9	Donie Bush, Det	604
	Ping Bodie, CWS 12		Ping Bodie, CWS	8	Harry Lord, CWS	594
	Marty McIntyre, CWS 12		Danny Murphy, Phila	8	Ivy Olson, Cleve	591
	immy Austin, StLB 11		Joe Birmingham, Cleve	7	Jim Delahanty, Det	590
	Shano Collins, CWS 11		Hal Chase, NYH	7	Jimmy Austin, StLB	587
	Stuffy McInnis, Phila 11		Earle Gardner, NYH	7	Joe Jackson, Cleve	583
10 .	ocurry Mermins, I mia 11	-	Steve Yerkes, Bos	7	Marty McIntyre, CWS	583
			Steve Terkes, Bos	,	Marty Membyre, 6445	303
Ga	mes Appeared		Hit by pitch		Grounded into Double	Plavs
	Donie Bush, Det 154	Ļ	Kid Elberfeld, Wash	19	Jim Delahanty, Det	20
	Clyde Milan, Wash 154		Jack Graney, Cleve	18	Clyde Engle, Bos	20
	George McBride, Wash15		Bert Daniels, NYH	16	Joe Jackson, Cleve	18
	Sam Crawford, Det 150		Rip Williams, Bos	16	George Stovall, Cleve	17
	Frank Baker, Phila 149		Doc Gessler, Wash	15	Ira Thomas, Phila	17
	immy Austin, StLB 148		Duffy Lewis, Bos	14	Jack Barry, Phila	16
	Frank Baker, Phila 147		Tris Speaker, Bos	14	Harry Wolter, NYH	16
	im Delahanty, Det 147		Del Gainer, Det	13	Frank Baker, Phila	15
	oe Jackson, Cleve 146		Jack Knight, NYH	13	Ty Cobb, Det	15
,	Harry Lord, CWS 146		Eddie Collins, Phila	12	Frank LaPorte, StLB	15
10 1	2014, 0110		Zuaro domino, i miu		Steve Yerkes, Bos	15
То	ital Bases		Slugging (Min. 477 PA)		Low Batting Average (Min 225 PA)
	o <u>tal Bases</u> Fv Cobb. Det 389)	Slugging (Min. 477 PA) Ty Cobb. Det		Low Batting Average (-
1 7	Гу Cobb, Det 389		Ty Cobb, Det	.621	Billy Sullivan, CWS	.150
1 7 2 S	Гу Cobb, Det 389 Sam Crawford, Det 339)	Ty Cobb, Det Sam Crawford, Det	.621 .597	Billy Sullivan, CWS Bill Cunningham, Wash	.150 n .185
1 7 2 S 3 J	Fy Cobb, Det 389 Sam Crawford, Det 339 oe Jackson, Cleve 333) }	Ty Cobb, Det Sam Crawford, Det Joe Jackson, Cleve	.621 .597 .571	Billy Sullivan, CWS Bill Cunningham, Wash John Henry, Wash	.150 n .185 .191
1 7 2 5 3 J 4 J	Fy Cobb, Det 389 Sam Crawford, Det 339 oe Jackson, Cleve 333 im Delahanty, Det 286		Ty Cobb, Det Sam Crawford, Det Joe Jackson, Cleve Duffy Lewis, Bos	.621 .597 .571 .544	Billy Sullivan, CWS Bill Cunningham, Wash John Henry, Wash Donie Bush, Det	.150 n .185 .191 .199
1 7 2 8 3 J 4 J 5 I	Fy Cobb, Det 389 Sam Crawford, Det 339 Soe Jackson, Cleve 333 Sim Delahanty, Det 286 Danny Murphy, Phila281) }	Ty Cobb, Det Sam Crawford, Det Joe Jackson, Cleve Duffy Lewis, Bos Danny Murphy, Phila	.621 .597 .571 .544 .522	Billy Sullivan, CWS Bill Cunningham, Wash John Henry, Wash Donie Bush, Det George McBride, Wash	.150 n .185 .191 .199 .200
1 7 2 8 3 J 4 J 5 I 6 F	Fy Cobb, Det 389 Sam Crawford, Det 339 Soe Jackson, Cleve 333 Sim Delahanty, Det 286 Danny Murphy, Phila281 Birdie Cree, NYH 280) } ;	Ty Cobb, Det Sam Crawford, Det Joe Jackson, Cleve Duffy Lewis, Bos Danny Murphy, Phila Birdie Cree, NYH	.621 .597 .571 .544 .522 .514	Billy Sullivan, CWS Bill Cunningham, Wash John Henry, Wash Donie Bush, Det George McBride, Wash Wid Conroy, Wash	.150 h .185 .191 .199 a .200 .202
1 7 2 8 3 J 4 J 5 I 6 F 7 F	Fy Cobb, Det 389 Sam Crawford, Det 339 oe Jackson, Cleve 333 im Delahanty, Det 286 Danny Murphy, Phila281 Birdie Cree, NYH 280 Bris Lord, Phila 262) ; ;	Ty Cobb, Det Sam Crawford, Det Joe Jackson, Cleve Duffy Lewis, Bos Danny Murphy, Phila Birdie Cree, NYH Jim Delahanty, Det	.621 .597 .571 .544 .522 .514 .485	Billy Sullivan, CWS Bill Cunningham, Wash John Henry, Wash Donie Bush, Det George McBride, Wash Wid Conroy, Wash Gabby Street, Wash	.150 .185 .191 .199 .200 .202 .202
1 7 2 S 3 J 4 J 5 I 6 F 7 F 8 F	Fy Cobb, Det 389 Sam Crawford, Det 339 oe Jackson, Cleve 333 im Delahanty, Det 286 Danny Murphy, Phila281 Birdie Cree, NYH 280 Bris Lord, Phila 262 Frank Baker, Phila 260		Ty Cobb, Det Sam Crawford, Det Joe Jackson, Cleve Duffy Lewis, Bos Danny Murphy, Phila Birdie Cree, NYH Jim Delahanty, Det Tris Speaker, Bos	.621 .597 .571 .544 .522 .514 .485	Billy Sullivan, CWS Bill Cunningham, Wash John Henry, Wash Donie Bush, Det George McBride, Wash Wid Conroy, Wash Gabby Street, Wash Bill Carrigan, Bos	.150 .185 .191 .199 .200 .202 .205 .206
1 7 2 8 3 J 4 J 5 I 6 F 7 F 8 F 9 I	Fy Cobb, Det 389 Sam Crawford, Det 339 oe Jackson, Cleve 333 im Delahanty, Det 286 Danny Murphy, Phila281 Birdie Cree, NYH 280 Bris Lord, Phila 262 Frank Baker, Phila 260 Duffy Lewis, Bos 260) 3 5 5 1 1 2	Ty Cobb, Det Sam Crawford, Det Joe Jackson, Cleve Duffy Lewis, Bos Danny Murphy, Phila Birdie Cree, NYH Jim Delahanty, Det Tris Speaker, Bos Harry Hooper, Bos	.621 .597 .571 .544 .522 .514 .485 .458	Billy Sullivan, CWS Bill Cunningham, Wash John Henry, Wash Donie Bush, Det George McBride, Wash Wid Conroy, Wash Gabby Street, Wash Bill Carrigan, Bos Walter Blair, NYH	.150 .185 .191 .199 .200 .202 .205 .206 .209
1 7 2 S 3 J 4 J 5 I 6 F 7 F 8 F 9 I I	Fy Cobb, Det 389 Sam Crawford, Det 339 oe Jackson, Cleve 333 im Delahanty, Det 286 Danny Murphy, Phila281 Birdie Cree, NYH 280 Bris Lord, Phila 262 Frank Baker, Phila 260) 3 5 5 1 1 2	Ty Cobb, Det Sam Crawford, Det Joe Jackson, Cleve Duffy Lewis, Bos Danny Murphy, Phila Birdie Cree, NYH Jim Delahanty, Det Tris Speaker, Bos	.621 .597 .571 .544 .522 .514 .485	Billy Sullivan, CWS Bill Cunningham, Wash John Henry, Wash Donie Bush, Det George McBride, Wash Wid Conroy, Wash Gabby Street, Wash Bill Carrigan, Bos	.150 .185 .191 .199 .200 .202 .205 .206
1 7 2 8 3 J 4 J 5 I 6 F 7 F 8 F 9 I	Fy Cobb, Det 389 Sam Crawford, Det 339 oe Jackson, Cleve 333 im Delahanty, Det 286 Danny Murphy, Phila281 Birdie Cree, NYH 280 Bris Lord, Phila 262 Frank Baker, Phila 260 Duffy Lewis, Bos 260) 3 5 5 1 1 2	Ty Cobb, Det Sam Crawford, Det Joe Jackson, Cleve Duffy Lewis, Bos Danny Murphy, Phila Birdie Cree, NYH Jim Delahanty, Det Tris Speaker, Bos Harry Hooper, Bos	.621 .597 .571 .544 .522 .514 .485 .458	Billy Sullivan, CWS Bill Cunningham, Wash John Henry, Wash Donie Bush, Det George McBride, Wash Wid Conroy, Wash Gabby Street, Wash Bill Carrigan, Bos Walter Blair, NYH	.150 .185 .191 .199 .200 .202 .205 .206 .209
1 7 2 S 3 J 4 J 5 I 6 F 7 F 8 F 9 I 10 F	Fy Cobb, Det 389 Sam Crawford, Det 339 Soe Jackson, Cleve 333 Sim Delahanty, Det 286 Danny Murphy, Phila281 Birdie Cree, NYH 280 Bris Lord, Phila 262 Frank Baker, Phila 260 Duffy Lewis, Bos 260 Harry Hooper, Bos 253		Ty Cobb, Det Sam Crawford, Det Joe Jackson, Cleve Duffy Lewis, Bos Danny Murphy, Phila Birdie Cree, NYH Jim Delahanty, Det Tris Speaker, Bos Harry Hooper, Bos	.621 .597 .571 .544 .522 .514 .485 .458	Billy Sullivan, CWS Bill Cunningham, Wash John Henry, Wash Donie Bush, Det George McBride, Wash Wid Conroy, Wash Gabby Street, Wash Bill Carrigan, Bos Walter Blair, NYH	.150 .185 .191 .199 .200 .202 .205 .206 .209
1 7 2 S 3 J 4 J 5 I 6 F 7 F 8 F 9 I 10 F	Fy Cobb, Det 389 Sam Crawford, Det 339 Soe Jackson, Cleve 333 Sim Delahanty, Det 286 Danny Murphy, Phila281 Birdie Cree, NYH 280 Bris Lord, Phila 262 Frank Baker, Phila 260 Duffy Lewis, Bos 260 Harry Hooper, Bos 253		Ty Cobb, Det Sam Crawford, Det Joe Jackson, Cleve Duffy Lewis, Bos Danny Murphy, Phila Birdie Cree, NYH Jim Delahanty, Det Tris Speaker, Bos Harry Hooper, Bos	.621 .597 .571 .544 .522 .514 .485 .458	Billy Sullivan, CWS Bill Cunningham, Wash John Henry, Wash Donie Bush, Det George McBride, Wash Wid Conroy, Wash Gabby Street, Wash Bill Carrigan, Bos Walter Blair, NYH	.150 .185 .191 .199 .200 .202 .205 .206 .209
1 7 2 S 3 J 4 J 5 I 6 F 7 F 8 F 9 I 10 F	Fy Cobb, Det 389 Sam Crawford, Det 339 Soe Jackson, Cleve 333 Sim Delahanty, Det 286 Danny Murphy, Phila281 Birdie Cree, NYH 280 Bris Lord, Phila 262 Frank Baker, Phila 260 Ouffy Lewis, Bos 260 Harry Hooper, Bos 253 Sw OB Pct. (Min 225 PA) Billy Sullivan, CWS	.217	Ty Cobb, Det Sam Crawford, Det Joe Jackson, Cleve Duffy Lewis, Bos Danny Murphy, Phila Birdie Cree, NYH Jim Delahanty, Det Tris Speaker, Bos Harry Hooper, Bos	.621 .597 .571 .544 .522 .514 .485 .458	Billy Sullivan, CWS Bill Cunningham, Wash John Henry, Wash Donie Bush, Det George McBride, Wash Wid Conroy, Wash Gabby Street, Wash Bill Carrigan, Bos Walter Blair, NYH	.150 .185 .191 .199 .200 .202 .205 .206 .209
1 7 2 S 3 J 4 J 5 I 6 F 7 F 8 F 9 I 10 F	Fy Cobb, Det 389 Sam Crawford, Det 339 Soe Jackson, Cleve 333 Sim Delahanty, Det 286 Danny Murphy, Phila281 Birdie Cree, NYH 280 Bris Lord, Phila 262 Frank Baker, Phila 260 Ouffy Lewis, Bos 260 Harry Hooper, Bos 253 Soe OB Pct. (Min 225 PA) Billy Sullivan, CWS Bill Cunningham, Wash	.217	Ty Cobb, Det Sam Crawford, Det Joe Jackson, Cleve Duffy Lewis, Bos Danny Murphy, Phila Birdie Cree, NYH Jim Delahanty, Det Tris Speaker, Bos Harry Hooper, Bos	.621 .597 .571 .544 .522 .514 .485 .458	Billy Sullivan, CWS Bill Cunningham, Wash John Henry, Wash Donie Bush, Det George McBride, Wash Wid Conroy, Wash Gabby Street, Wash Bill Carrigan, Bos Walter Blair, NYH	.150 .185 .191 .199 .200 .202 .205 .206 .209
1 7 2 S 3 J 4 J 5 I 6 F 7 F 8 F 9 I 10 F Lo 1 F 2 F 3 C 6 S 7 F 8 F 9 I 10 F 1 F 10 F 1 F 10 F 10 F 10 F 10 F	Fy Cobb, Det 389 Sam Crawford, Det 339 Soe Jackson, Cleve 333 Sim Delahanty, Det 286 Danny Murphy, Phila281 Birdie Cree, NYH 280 Bris Lord, Phila 262 Frank Baker, Phila 260 Ouffy Lewis, Bos 260 Harry Hooper, Bos 253 Sw OB Pct. (Min 225 PA) Billy Sullivan, CWS Bill Cunningham, Wash George Moriarity, Det	.217	Ty Cobb, Det Sam Crawford, Det Joe Jackson, Cleve Duffy Lewis, Bos Danny Murphy, Phila Birdie Cree, NYH Jim Delahanty, Det Tris Speaker, Bos Harry Hooper, Bos	.621 .597 .571 .544 .522 .514 .485 .458	Billy Sullivan, CWS Bill Cunningham, Wash John Henry, Wash Donie Bush, Det George McBride, Wash Wid Conroy, Wash Gabby Street, Wash Bill Carrigan, Bos Walter Blair, NYH	.150 .185 .191 .199 .200 .202 .205 .206 .209
1 7 1 2 S 3 J 4 J 5 F 6 F 7 F 8 F 9 F 10 F 10 F 1 F 2 F 3 C 4 V	Fy Cobb, Det 389 Sam Crawford, Det 339 Soe Jackson, Cleve 333 Sim Delahanty, Det 286 Danny Murphy, Phila281 Birdie Cree, NYH 280 Birlis Lord, Phila 262 Frank Baker, Phila 260 Ouffy Lewis, Bos 260 Harry Hooper, Bos 253 Out OB Pct. (Min 225 PA) Billy Sullivan, CWS Bill Cunningham, Wash George Moriarity, Det Wid Conroy, Wash	.217 .234 .248	Ty Cobb, Det Sam Crawford, Det Joe Jackson, Cleve Duffy Lewis, Bos Danny Murphy, Phila Birdie Cree, NYH Jim Delahanty, Det Tris Speaker, Bos Harry Hooper, Bos	.621 .597 .571 .544 .522 .514 .485 .458	Billy Sullivan, CWS Bill Cunningham, Wash John Henry, Wash Donie Bush, Det George McBride, Wash Wid Conroy, Wash Gabby Street, Wash Bill Carrigan, Bos Walter Blair, NYH	.150 .185 .191 .199 .200 .202 .205 .206 .209
1 7 2 S 3 J 4 J 5 F 6 F 7 F 8 F 9 F 10 F 1 F 2 F 3 C 4 V 5 C 5 C 6	Fy Cobb, Det 389 Sam Crawford, Det 339 Soe Jackson, Cleve 333 Sim Delahanty, Det 286 Danny Murphy, Phila281 Bridie Cree, NYH 280 Bris Lord, Phila 262 Frank Baker, Phila 260 Ouffy Lewis, Bos 260 Harry Hooper, Bos 253 Frank Baker, Phila 260 Ultimate Sample Sa	.217 .234 .248 .257	Ty Cobb, Det Sam Crawford, Det Joe Jackson, Cleve Duffy Lewis, Bos Danny Murphy, Phila Birdie Cree, NYH Jim Delahanty, Det Tris Speaker, Bos Harry Hooper, Bos	.621 .597 .571 .544 .522 .514 .485 .458	Billy Sullivan, CWS Bill Cunningham, Wash John Henry, Wash Donie Bush, Det George McBride, Wash Wid Conroy, Wash Gabby Street, Wash Bill Carrigan, Bos Walter Blair, NYH	.150 .185 .191 .199 .200 .202 .205 .206 .209
1 7 1 2 S 3 J 4 J 5 I 6 F 7 F 8 F 9 I 10 F 1 E 2 F 3 C 6 V 5 C 6 V 6 V 6 F 7 C 6 V 6 F 7 C 6 V 6 F 7 C 7 C 7 C 7 C 7 C 7 C 7 C 7 C 7 C 7	Fy Cobb, Det 389 Sam Crawford, Det 339 Soe Jackson, Cleve 333 Sim Delahanty, Det 286 Danny Murphy, Phila281 Birdie Cree, NYH 280 Bris Lord, Phila 262 Frank Baker, Phila 260 Ouffy Lewis, Bos 260 Harry Hooper, Bos 253 Frank Baker, Phila 260 Ulffy Lewis, Bos 260 Harry Hooper, Bos 253 Ew OB Pct. (Min 225 PA) Billy Sullivan, CWS Bill Cunningham, Wash George Moriarity, Det Wid Conroy, Wash Gabby Street, Wash Walter Blair, NYH	.217 .234 .248 .257 .257	Ty Cobb, Det Sam Crawford, Det Joe Jackson, Cleve Duffy Lewis, Bos Danny Murphy, Phila Birdie Cree, NYH Jim Delahanty, Det Tris Speaker, Bos Harry Hooper, Bos	.621 .597 .571 .544 .522 .514 .485 .458	Billy Sullivan, CWS Bill Cunningham, Wash John Henry, Wash Donie Bush, Det George McBride, Wash Wid Conroy, Wash Gabby Street, Wash Bill Carrigan, Bos Walter Blair, NYH	.150 .185 .191 .199 .200 .202 .205 .206 .209
1 7 1 2 S 3 J 4 J 5 I 6 F 7 F 8 F 9 I 10 F 1 E 2 F 3 C 6 V 7 I I	Fy Cobb, Det 389 Sam Crawford, Det 339 Soe Jackson, Cleve 333 Sim Delahanty, Det 286 Danny Murphy, Phila 281 Birdie Cree, NYH 280 Bris Lord, Phila 262 Frank Baker, Phila 260 Ouffy Lewis, Bos 260 Harry Hooper, Bos 253 Frank Baker, Phila 261 Ouffy Lewis, Bos 260 Harry Hooper, Bos 253 Out OB Pct. (Min 225 PA) Billy Sullivan, CWS Bill Cunningham, Wash George Moriarity, Det Wid Conroy, Wash Gabby Street, Wash Walter Blair, NYH Lee Tannehill, CWS	.217 .234 .248 .257 .257 .261	Ty Cobb, Det Sam Crawford, Det Joe Jackson, Cleve Duffy Lewis, Bos Danny Murphy, Phila Birdie Cree, NYH Jim Delahanty, Det Tris Speaker, Bos Harry Hooper, Bos	.621 .597 .571 .544 .522 .514 .485 .458	Billy Sullivan, CWS Bill Cunningham, Wash John Henry, Wash Donie Bush, Det George McBride, Wash Wid Conroy, Wash Gabby Street, Wash Bill Carrigan, Bos Walter Blair, NYH	.150 .185 .191 .199 .200 .202 .205 .206 .209
1 7 1 2 S 3 J 4 J 5 I 6 F 7 F 8 F 9 I 10 F 1 E 2 F 3 C 6 V 7 I 8 J 5	Fy Cobb, Det 389 Sam Crawford, Det 339 Soe Jackson, Cleve 333 Sim Delahanty, Det 286 Danny Murphy, Phila 281 Birdie Cree, NYH 280 Bris Lord, Phila 262 Frank Baker, Phila 260 Ouffy Lewis, Bos 260 Harry Hooper, Bos 253 Frank Baker, Phila 261 Ouffy Lewis, Bos 260 Harry Hooper, Bos 253 Out OB Pct. (Min 225 PA) Billy Sullivan, CWS Bill Cunningham, Wash George Moriarity, Det Wid Conroy, Wash Gabby Street, Wash Walter Blair, NYH Lee Tannehill, CWS Sohn Henry, Wash	.217 .234 .248 .257 .257 .261 .262	Ty Cobb, Det Sam Crawford, Det Joe Jackson, Cleve Duffy Lewis, Bos Danny Murphy, Phila Birdie Cree, NYH Jim Delahanty, Det Tris Speaker, Bos Harry Hooper, Bos	.621 .597 .571 .544 .522 .514 .485 .458	Billy Sullivan, CWS Bill Cunningham, Wash John Henry, Wash Donie Bush, Det George McBride, Wash Wid Conroy, Wash Gabby Street, Wash Bill Carrigan, Bos Walter Blair, NYH	.150 .185 .191 .199 .200 .202 .205 .206 .209
1 7 1 2 S 3 J 4 J 5 I 6 F 7 F 8 F 9 I 10 F 1 F 2 F 3 C 4 V 5 C 6 V 7 I 8 J 9 C 6	Fy Cobb, Det 389 Sam Crawford, Det 339 Soe Jackson, Cleve 333 Sim Delahanty, Det 286 Danny Murphy, Phila 281 Birdie Cree, NYH 280 Bris Lord, Phila 262 Frank Baker, Phila 260 Ouffy Lewis, Bos 260 Harry Hooper, Bos 253 Frank Baker, Phila 261 Ouffy Lewis, Bos 260 Harry Hooper, Bos 253 Out OB Pct. (Min 225 PA) Billy Sullivan, CWS Bill Cunningham, Wash George Moriarity, Det Wid Conroy, Wash Gabby Street, Wash Walter Blair, NYH Lee Tannehill, CWS	.217 .234 .248 .257 .257 .261	Ty Cobb, Det Sam Crawford, Det Joe Jackson, Cleve Duffy Lewis, Bos Danny Murphy, Phila Birdie Cree, NYH Jim Delahanty, Det Tris Speaker, Bos Harry Hooper, Bos	.621 .597 .571 .544 .522 .514 .485 .458	Billy Sullivan, CWS Bill Cunningham, Wash John Henry, Wash Donie Bush, Det George McBride, Wash Wid Conroy, Wash Gabby Street, Wash Bill Carrigan, Bos Walter Blair, NYH	.150 .185 .191 .199 .200 .202 .205 .206 .209

1911 American League Pitching Leaders

Earned Run Avg (Min. 154)	IP]	Wins		Won-	Lost Pct. (10 or n	nore de	c.)
1 Jack Coombs, Phila	1.72	Ed Walsh, CWS	27-14		f Bender, Phila	20-6	.769
2 Joe Wood, Bos	1.97	Joe Wood, Bos	26-12	СуМ	organ, Phila	19-7	.731
3 Vean Gregg, Cleve	2.07	Jack Coombs, Phila	25-12	Vear	Gregg, Cleve	18-7	.720
4 Russ Ford, NYH	2.08	Walter Johnson, Wash	22-16	Geor	ge Kahler, Cleve	14-6	.700
5 Walter Johnson, Wash	2.10	Chief Bender, Phila	20-6	Joe V	Vood, Bos	26-12	.684
6 Eddie Plank, Phila	2.10	Ray Caldwell, NYH	20-10	Jack	Coombs, Phila	25-12	.676
7 Cy Morgan, Phila	2.30	Russ Ford, NYH	20-13	Ray	Caldwell, NYH	20-10	.667
8 Ed Walsh, CWS	2.33	Cy Morgan, Phila	19-7	Ed W	/illet, Det	18-9	.667
9 Chief Bender, Phila	2.48	Vean Gregg, Cleve	18-7	Harr	y Krause, Phila	14-7	.667
10 Larry Pape, Bos	2.53	Ed Willet, Det	18-9	Ed W	alsh, CWS	27-14	.659
Chutouta		Ctrilroouta			Dagge on halle		
Shutouts	8	Strikeouts	2	54	Bases on balls		125
 Joe Wood, Bos Vean Gregg, Cleve 		Joe Wood, Bos			Cy Morgan, Phila		
	7	Ed Walsh, CWS		38	Frank Lange, CW		119
3 Walter Johnson, Wash4 Jack Coombs, Phila	6 5	Walter Johnson, Wash		96	Gene Krapp, Clev		101
		Jack Coombs, Phila		57	Ray Caldwell, NY	п	99
5 Cy Morgan, Phila 6 Eddie Plank, Phila	5	Ray Caldwell, NYH		56	Joe Wood, Bos		97 05
	4 4	Bob Groom, Wash		.56 .47	Ed Willet, Det	la.	95 94
	4	Jim Scott, CWS Cy Morgan, Phila			Eddie Plank, Phi		94 90
	3			44	Jack Coombs, Ph		
9 Three tied with	3	Eddie Plank, Phila		44	Walter Johnson,	wasn	83
		Vean Gregg, Cleve	1	42	Ed Walsh, CWS		80
<u>Innings</u> <u>Pitched</u>		Total hits allowed			Total runs allow	ed	
1 Walter Johnson, Wash	333.7	Bob Groom, Wash	3	06	Bob Groom, Wa	ash	157
2 Ed Walsh, CWS	328.7	Tom Hughes, Wash	2	66	Tom Hughes, W	/ash	133
3 Joe Wood, Bos	319.0	Joe Lake, StLB	2	64	Joe Lake, StLB		131
4 Jack Coombs, Phila	308.7	Ed Walsh, CWS	2	56	Dixie Walker, V	Vash	126
5 Russ Ford, NYH	303.0	Ed Willet, Det	2	56	Jack Warhop, N	YH	124
6 Eddie Plank, Phila	287.7	Ray Caldwell, NYH	2	52	Jack Powell, StI	LB	121
7 Bob Groom, Wash	271.7	Dixie Walker, Wash	2	45	Ray Fisher, NYI		120
8 Cy Morgan, Phila	262.0	Jack Powell, StLB	2	40	Earl Hamilton,	StLB	120
9 Jack Powell, StLB	258.3	Doc White, CWS	2	40	Frank Lange, C	WS	116
10 George Mullin, Det	254.0	Earl Hamilton, StLB	2	38	Ed Willet, Det		112
Earned runs allowed		Games Appeared			Games Started		
1 Bob Groom, Wash	134	Ed Walsh, CWS		45	Jack Coombs, P	hila	37
2 Joe Lake, StLB	108	Ray Caldwell, NYH		41	Walter Johnson		37
3 Dixie Walker, Wash	107	Walter Johnson, Wash		40	Ed Walsh, CWS		37
4 Earl Hamilton, StLB	103	Jack Coombs, Phila		38	Russ Ford, NYH		35
5 Tom Hughes, Wash	103	Russ Ford, NYH		38	Joe Wood, Bos	-	34
6 Jack Warhop, NYH	102	Bob Groom, Wash		38	Bob Groom, Wa	ash	32
7 Red Nelson, StLB	94	Joe Wood, Bos		38	Cy Morgan, Phi		30
8 Ray Fisher, NYH	93	Cy Morgan, Phila		36	Eddie Plank, Ph		30
9 Ray Caldwell, NYH	92	Tom Hughes, Wash		35	George Mullin,		29
10 Ed Willet, Det	92	Gene Krapp, Cleve		35	Doc White, CW		29
		Jack Quinn, NYH		35	22	-	_,
		,					

	Complete Games		Saves		Hor	ne Runs Allowed	
1	Jack Coombs, Phila	29	Charlie (Sea Lion) Hall	4	To	m Hughes, Wash	14
2	Ed Walsh, CWS	28	Jack Quinn, NYH	4	Ja	ck Warhop, NYH	12
3	Joe Wood, Bos	28	Ray Fisher, NYH	3	Ja	ck Powell, StLB	11
4	Walter Johnson, Wash	26	Ed Walsh, CWS	3	Вс	b Groom, Wash	10
5	George Mullin, Det	24	Nine tied with	2	Ro	y Mitchell, StLB	9
6	Russ Ford, NYH	23			Fr	itz Blanding, Cleve	8
7	Vean Gregg, Cleve	22			Ro	y Works, Det	8
8	Chief Bender, Phila	21			Ru	iss Ford, NYH	7
9	Eddie Plank, Phila	20				olly Gray, Wash	7
10	Ray Caldwell, NYH	19				ve tied with	6
	Wild nitches		Hit hataman		Da	.llra	
1	Wild pitches	0	Hit batsmen	1.0		ı <u>lks</u>	3
1	Ray Caldwell, NYH	9	Jack Warhop, NYH	16		y Caldwell, NYH	
2	Jack Coombs, Phila	9	Ray Collins, Bos	13		fty George, StLB	1
3	Joe Wood, Bos	9	Bob Groom, Wash	13	,	e Hovlik, CWS	1
4	Ray Fisher, NYH	8	Doc White, CWS	13		ene Krapp, Cleve	1
5	Walter Johnson, Wash	8	Ray Caldwell, NYH	12		ank Lange, CWS	1
6	Joe Lake, StLB	8	Jack Coombs, Phila	12	Re	ed Nelson, StLB	1
7	Roy Works, Det	8	Barney Pelty, StLB	12			
8	Gene Krapp, Cleve	7	Ray Caldwell, NYH	11			
9	Ed Lafitte, Det	7	Russ Ford, NYH	11			
10	Frank Lange, CWS	7	Walter Johnson, Wash	11			
	Jack Quinn, NYH	7	Jim Scott, CWS	11			
	Games Lost		Worst W-L Pct. (10 Dec)	W-L	Pct	High ERA (77 IP)	
1	Jack Powell, StLB	9-20	Red Nelson, StLB	1-10	.091	Red Nelson, StLB	9.76
2	Tom Hughes, Wash	10-18	Lefty George, StLB	3-11	.214	Fritz Blanding, Cleve	5.72
3	Walter Johnson, Wash	22-16	Dolly Gray, Wash	3-11	.214	Jack Lively, Det	5.62
4	Earl Hamilton, StLB	6-16	Earl Hamilton, StLB	6-16	.273	Earl Hamilton, StLB	5.52
5	Bob Groom, Wash	16-15	Fred Olmstead, CWS	4-10	.286	Roy Mitchell, StLB	5.26
6	Ed Summers, Det	8-15	Jack Powell, StLB	9-20	.310	Hippo Vaughn, NYH	5.26
7	Ed Walsh, CWS	27-14	Ed Summers, Det	8-15	.348	Lefty George, StLB	5.24
8	Jack Warhop, NYH	11-14	Tom Hughes, Wash	10-18	.357	Dolly Gray, Wash	5.14
9	Barney Pelty, StLB	9-14	Joe Lake, StLB	8-14	.364	Jack Quinn, NYH	5.04
10	Joe Lake, StLB	8-14	Irv Young, CWS	4-7	.364	Roy Works, Det	4.89
	Hannamad man allawad						
1	Unearned runs allowed						
1	Jack Powell, StLB	38					
2	Russ Ford, NYH	37					
3	Ray Collins, Bos	28					
4	Tom Hughes, Wash	28					
5	George Mullin, Det	28					
6	Ray Fisher, NYH	27					
7	Joe Lake, StLB	25					
8	Eddie Cicotte, Bos	24					
9	Roy Mitchell, StLB	24					
10	Bob Groom, Wash	23					

Boston's Joe Wood, Detroit's Ty Cobb head 1911 AL All-Star team

The pennant-winning Philadelphia A's (four players) and runner-up Boston Red Sox (three players) dominated the AL All-Star team selections. Shut out in the All-Star selections were Cleveland and St. Louis.

The pennant-winning A's were represented by **2b Eddie Collins** (.334, 81 RBIs), whose defense was equal to his batting prowess. The third baseman on the All-Star team was **Frank Baker** (10 HR, 98 RBIs, 36 doubles and 13 triples. The A's pitching ace, **Jack Coombs**, lead the AL in ERA at 1.72 and was 25-12 with five shutouts. **C Ira Thomas** (.265) was selected primarily because of his defensive abilities and a dearth of outstanding catching performances elsewhere in the American League.

Runner-up Boston was represented by Cy Young winner **Joe Wood** (26-12, 2.03, 8 shutouts), **LF Duffy Lewis**, who hit .368, 12 home runs, tied with Sam Crawford for the AL lead, and 98 RBI, despite playing in only 120 games, and **SS Steve Yerkes**, who surprised with his hitting (.292, 78 RBIs) and made only 15 errors at SS.

The underachieving Tigers were led by **CF Ty Cobb**, who led the league in batting average (.427), runs (152), hits (267), triples (26), and slugging (.621) and was runner-up in SB with 61. **RF Sam Crawford**, hitting behind Cobb, hit .414 and drove in 157 runs while scoring 118 times. Crawford's 12 HRs tied with Boston's Duffy Lewis for the AL HR title. Also making the team from Detroit was 1b **Jim Delahanty** (.336, 132 RBI, 34 doubles), who just edged New York's **Hal Chase** at 1b (.283, 80 RBI).

Chicago rode **Ed Walsh**'s strong right arm (27-14, .233, 238 Ks) to a tie for fourth place. Washington's starting ace **Walter Johnson** (22-16, 2.10, 26 CG, six shutouts) was outstanding despite a lackluster Washington offense that only hit .244 as a team. Johnson lost one contest by a 1-0 score and three more games by 2-1 scores.

<u>Player</u>	Avg	<u>OBP</u>	<u>G</u>	<u>AB</u>	<u>R</u>	<u>H</u>	<u>2b</u>	<u>3b</u>	HR	<u>RBI</u>	<u>BB</u>	<u>K</u>	SB-CS	Sac	SF	<u>HBP</u>	<u>E</u>	
C Ira Thomas, Phila	.265	.332	84	294	28	78	15	3	2	40	31	34	0-0	5	1	9	8	
1B Jim Delahanty, Det	.336	.397	147	590	89	198	34	18	6	132	55	63	14-2	4	5	8	17	
2b Eddie Collins, Phila	.334	.424	133	518	88	173	22	10	4	81	72	26	53-19	7	4	12	16	
SS Steve Yerkes, Bos	.292	.343	145	541	63	158	23	4	4	78	41	66	10-0	3	1	0	15	
3B Frank Baker, Phila	.275	.322	149	611	90	168	36	13	10	98	44	37	23-8	3	9	3	32	
LF Duffy Lewis, Bos	.368	.421	120	478	80	176	38	5	12t	98	34	20	10-8	4	6	14	7	
CF Ty Cobb, Det	.427	.468	147	626	152	267	46	26	8	106	40	30	61-25	0	2	11	18	
RF Sam Crawford, Det	.414	.488	150	568	118	235	38	15	12t	157	97	30	19-11	1	17	2	13	
Starting pitchers	W-L	ER	<u>A</u> <u>G</u>	<u>G</u> :	<u>CG</u>	<u>Sh</u>	<u>Sv</u>	IF	-	<u>H</u>	<u>I</u>	R-ER	<u>HR</u>	<u>BB</u>	<u>SO</u>	<u>H</u>]	<u>3</u> <u>V</u>	<u>NP</u>
Joe Wood, Bos	26-12	2.0	4 3	88 34	4 28	8 8	0	31	9.0	215	8	2-72	3	97	254		5	9
Jack Coombs, Phila	25-12	1.7	2 3	8 37	7 29	9 5	1	30	8.7	224	8	1-59	4	90	157	1	2	9
Walter Johnson, Wash	22-16	2.1	0 4	0 3	7 20	6 6	0	33	3.7	210	9	1-78	6	83	196	1	1	8
Ed Walsh, Chicago	27-14	2.3	3 4	5 37	7 28	8 4	3	32	8.7	256	10	0-85	5	80	238	1	0 -	4
Reliever																		
Ray Caldwell, NYH1	3-1	2.4	5 1	.5 () (0 0	2	2	9.3	31	1	0-8	1	20	22		1	0

Most Valuable Player: Ty Cobb, Detroit Cy Young Award: Joe Wood, Boston Reliever Award: Ray Caldwell, Cleveland

٠

¹ Statistics only in relief appearances

★ 1911 American League All Star team ★



LF Duffy Lewis Boston Red Sox



CF Ty Cobb Detroit Tigers



RF Sam Crawford Detroit Tigers



3b Frank Baker Philadelphia A's



SS Steve Yerkes Boston Red Sox



2b Eddie Collins Philadelphia A's



1b Jim Delahanty Detroit Tigers



P Joe Wood Boston Red Sox



C Ira Thomas Philadelphia A's



SP Ed Walsh Chicago White Sox



P Jack Coombs Philadelphia A's



SP Walter Johnson Washington Senators



RP Ray Caldwell New York Highlanders

Red Sox ace Joe Wood edges Ed Walsh, Jack Coombs for Cy Young honors. Detroit CF Ty Cobb picked MVP over teammate Sam Crawford

The American League top pitching award may have been named for Cy Young (who the 1911 season with Cleveland in the American League and ended with the lowly Boston Rustlers in the National League), but the

> honors went to Boston's **Joe Wood**, who had a spectacular second half and led the American League in strikeouts and shutouts.



Ty Cobb, Detroit Most Valuable Player, hit .427

The MVP was a more controversial choice with Detroit CF Ty Cobb (.427) selected over hard-hitting teammate RF Sam Crawford (.414, league-leading .488 OBP, 38 doubles, 15 triples, 12 HR, league-leading 157 RBI).

Cobb was a one-man gang, dominating the league's batting statistics leading in batting with a remarkable .427 average. He also led in base hits (267), runs scored (152), triples (26), slugging (.621), total bases (389), and stole 61 bases, second only to Washington's Clyde Milan (73 SB). Cobb was second in the league with 46 doubles and, despite hitting behind relatively week 1-2 hitters, drove in 106 runs, third in the league. He also hit eight

home runs, tied for fifth in the league.

Crawford, hit .438 and drove in 56 runs in the Tigers first 39 games. He reached the 100 RBI plateau on July 12 and continued to batter AL pitching, driving in 57 more runs in the Tigers' final 68 games. Crawford had more explosiveness and power than Cobb, resulting in opposing teams intentionally walking him 37 times. He also excelled on defense with his strong arm usually preventing opposing teams from scoring or taking an extra base.

Others who contended for MVP consideration included Boston's **Duffv Lewis.** whose defense was equal to his offense (.368, tied for league lead in HRs with 12, 98 RBIs), diminutive New York LF Birdie Cree (.354, 98



Sam Crawford, Detroit MVP runner-up drove in 157 runs

RBIs), Philadelphia RF **Danny Murphy** (.364, 97 RBIs, outstanding defense), Cleveland CF **Joe Jackson** (.381, 80 RBIs), and A's 2b Eddie Collins, who hit .514 in April to help the A's get off to a terrific start, and whose defense anchored a solid Philadelphia infield.

Boston's Joe Wood (26-12, 1.97) led the Red Sox to an outstanding second half that led them past Cleveland into second place. After a lackluster 6-7 start through June 10, despite a fine 2.23 ERA, Wood went 20-5, 1.86, for the rest of the season. His surge included a seven-game win streak from July 2-July 28 and a six-game winning streak from Aug. 8-28.



Joe Wood, Boston 26-12, 1.97 Hit six home runs

During an eight-game stretch, from Aug. 10-Sept. 11, Wood was 7-1 with an 0.61 ERA, and fired consecutive shutouts against St. Louis on Aug. 10 (3-0 win, onehitter with nine strikeouts), Philadelphia (7-0 win, five hitter) and Aug. 19 against hard-hitting Detroit (2-0, three hits, all singles). Wood struck out nine or more batters in eight games, peaking with 13 strikeouts in a 2-0 three-hit shutout against Cleveland on July 6. Wood also hit six home runs, tying him with four others ranked at tenth in the league.

Other pitchers who were considered for Cy Young honors included Chicago's Ed Walsh (27-14, 2.33), who led the league in wins, Philadelphia's Jack Coombs (25-12, league-leading 1.72 ERA), Washington workhorse Walter Johnson (22-16, 2.10), and New York's Russ Ford (20-13, 2.08), who won 12 of his first fifteen starts before fading as the season progressed.

1911 Philadelphia Athletics

101-53, .656, -31 games, first place

Player	Avg	OBP	G	AB	R	Н	2b	3b	HR	RBI	ВВ	K	SB-CS	Sac	SF	НВР	DP	E
Ira Thomas, c	.265.	.352	84	294	28	78	15	3	2	40	31	34	0-0	5	1	9	17	8
Stuffy McInnis, 1b	.316	.351	127	471	72	149	18	10	1	59	25	30	16-12	11	5	3	6	5
Eddie Collins, 2b	.334	.424	133	518	88	173	22	10	4	81	72	26	53-19	7	4	12	1	16
Jack Barry, ss	.233	.296	126	459	54	107	27	8	1	60	41	48	15-7	7	9	4	16	33
Frank Baker, 3b	.275	.322	149	611	90	168	36	13	10	98	44	37	23-8	3	9	3	15	32
Bris Lord, lf	.301	.337	144	582	86	175	51	12	4	49	30	34	14-3	9	3	3	3	9
Rube Oldring, cf	.242	.271	124	537	76	130	7	17	4	47	18	51	21-4	17	5	5	7	8
Danny Murphy, rf	.364	.405	139	538	92	196	31	15	8	97	38	71	23-3	4	8	4	5	19
Willie Hogan, t	.348	.348	6	23	6	8	1	0	0	1	0	2	0-0	0	0	0	0	0
Jack Lapp, c	.331	.431	56	172	30	57	7	1	3	24	31	16	0-1	2	1	0	4	8
Topsy Hartsel, of	.318	.400	25	44	5	14	1	0	0	8	5	3	0-0	0	0	1	1	1
Paddy Livingston, c	.309	.380	26	68	11	21	3	1	0	13	9	7	0-1	1	2	0	2	2
Amos Strunk, cf-lf	.265	.341	61	223	34	59	6	3	1	21	24	26	7-3	2	0	2	3	2
Harry Davis, 1b	.250	.340	67	200	22	50	12	3	3	30	28	41	1-0	6	5	2	3	6
Claud Derrick, if	.239	.331	41	113	15	27	3	3	0	13	12	18	3-0	1	1	4	2	6
Chuck Emerson, of	.200	.368	10	30	6	6	0	0	0	1	6	3	1-1	0	0	2	0	0
Pitchers	.224	.256	154	509	46	114	14	2	1	54	22	103	1-0	18	6	2	16	24
Team	.284	.341	154	5392	761	1532	254	101	42	696	436	550	178-62	93	59	56	101	182

PB Ira Thomas 9, Jack Lapp 6 OF assists Bris Lord 11, Danny Murphy 22, Rube Oldring 4, Amos Strunk 1. Pitcher HR Jack Coombs 1.

<u>Pitcher</u>	<u>W-L</u>	ERA	G	GS	CG	Sh	Sv	<u>IP</u>	<u>H</u>	R-ER	HR	BB	<u>SO</u>	HB	<u>WP</u>
Jack Coombs	25-12	1.72	38	t 37	29	5	1	308.7	224	81-59	4	90	157	12	t 9
Chief Bender	20-6	2.48	32	25	21	2	2	239.7	162	74-66	4	71	107	8	3
Cy Morgan	19-7	2.30	36	30	16	5	1	262.0	192	84-67	1	125	144	8	2
Eddie Plank	17-11	2.10	32	30	20	4	1	287.7	227	86-67	5	94	144	7	1
Hal Krause	14-7	3.71	28	20	11	1	0	179.7	183	89-74	5	66	92	6	2
Dock Martin	3-3	6.16	11	4	2	0	1	38.0	52	28-26	0	14	32	2	1
Lefty Russell	2-3	7.77	7	3	1	0	0	24.3	31	23-21	2	15	9	1	0
Dave Danforth	1-3	9.64	7	3	0	0	0	23.3	34	26-25	2	10	15	4	0
Tiny Leonard	0-0	7.72	5	1	0	0	0	9.3	16	8-8	0	3	4	1	0
Allan Collamore	0-0	4.50	2	0	0	0	0	4.0	7	2-2	0	0	0	0	0
Boardwalk Brown	0-1	4.00	2	1	0	0	0	9.0	13	7-4	0	4	4	0	0
Team	101-53	2.76	203	154	100	17	6	1391.3	1154	516-426	23	494	709	49	18

Balks none

1911 Boston Red Sox

87-67, -14 games, second place

Player	Avg	OBP	G	AB	R	Н	2b	3b	HR	RBI	ВВ	K	SB-CS	Sac	SF	НВР	DP	E
Bill Carrigan, c	.206	.283	74	243	25	50	5	1	1	21	20	25	1-1	3	2	7	11	13
Clyde Engle, 1b	.281	.356	136	558	98	157	17	4	2	59	65	33	13-13	9	5	2	t 20	17
Heinie Wagner, 2b	.244	.307	74	287	33	70	13	7	0	24	24	30	8-6	3	4	4	4	18
Steve Yerkes, ss	.292	.343	145	541	63	158	23	4	4	78	41	66	10-0	5	7	5	15	23
Larry Gardner, 3b	.252	.352	131	532	70	134	21	8	2	72	59	55	26-9	8	8	3	9	13
Duffy Lewis, lf	.368	.421	120	478	80	176	38	5	12	98	34	20	10-8	4	6	14	10	7
Tris Speaker, cf	.315	.395	133	531	108	167	36	8	8	80	61	32	12-15	1	6	14	14	11
Harry Hooper, rf	.349	.424	134	558	104	195	28	12	2	73	72	61	30-5	3	1	1	4	10
Bunny Madden, c -t	.471	.471	8	17	3	8	0	0	0	7	0	2	0-0	0	0	0	1	0
Hugh Bradley, 1b	.395	.438	12	43	6	17	3	0	0	6	4	7	0-0	1	1	0	0	1
Olaf Henriksen, of	.352	.432	31	122	14	43	3	1	0	14	17	10	0-3	1	0	0	1	5
Hap Myers, 1b- t, a	.325	.372	15	40	8	13	1	0	1	5	3	4	1-2	1	0	0	1	1
Les Nunamaker, c	.297	.349	52	192	21	57	3	0	0	20	16	21	0-0	3	1	0	4	15
Joe Riggert, of	.251	.362	53	179	24	45	4	4	5	14	26	45	5-6	1	0	5	4	8
Jack Thoney, of, ph	.238	.238	25	21	6	5	0	0	0	1	0	4	1-0	0	0	0	2	0
Billy Purtell, if	.229	.250	31	109	13	25	5	2	0	16	2	7	2-0	0	0	1	5	4
Rip Williams, c, 1b	.227	.321	95	326	38	74	7	8	0	38	31	51	5-6	1	4	16	4	17
Walter Longergan, if	.200	.200	7	30	4	6	0	0	0	3	0	5	0-0	0	0	0	0	0
Pitchers	.163	.224	154	496	52	81	13	6	8	46	33	107	0-0	14	4	7	8	22
Team	.278	.348	154	5369	776	1495	220	70	41	684	512	592	124-74	59	51	84	t 120	192

PB Carrigan 6, Nunamaker 4 OF assists Hooper 10, Speaker 10, Lewis 9, Henriksen 1 Pitcher HR J. Wood 6, Karger 1, C. Hall 1

<u>Pitcher</u>	W-L	<u>ERA</u>	<u>G</u>	<u>GS</u>	<u>CG</u>	<u>Sh</u>	Sv	<u>IP</u>	<u>H</u>	R-ER	HR	<u>BB</u>	<u>SO</u>	<u>HB</u>	WP
Joe Wood	26-12	1.97	38	34	28	8	0	319.0	215	80-70	3	97	254	5	t 9
Ray Collins	15-10	3.11	29	25	15	2	1	217.0	230	103-75	3	43	101	13	0
Eddie Cicotte	13-12	3.32	32	26	18	0	1	228.0	202	108-84	3	71	130	7	1
Larry Pape	8-11	2.53	25	19	12	3	0	163.3	133	67-46	4	53	60	5	0
Ed Karger	7-5	4.28	20	18	7	0	0	147.3	181	85-70	4	46	83	4	2
Charley Hall	5-7	4.51	28	10	3	0	t4	107.7	139	66-54	0	53	66	4	2
Jack Killalay	4-5	4.12	13	7	3	1	0	63.3	68	38-29	2	38	37	4	0
Buck O'Brien	3-2	2.89	5	5	2	0	0	43.7	40	19-14	0	23	30	1	0
Jack Bushelman	2-0	0.82	3	1	1	0	0	11.0	6	1-1	0	5	5	0	0
Walter Moser	1-0	7.76	6	3	1	0	0	29.0	54	29-25	0	14	20	1	0
Judge Nagle-t	1-1	2.61	5	1	0	0	0	20.7	21	7-6	1	7	10	0	0
Frank Smith-t	1-0	0.00	1	1	1	0	0	9.0	5	1-0	0	1	4	0	0
Charlie Smith-t	1-0	2.00	1	1	1	0	0	9.0	10	5-2	0	2	3	1	0
Marty McHale	0-0	3.77	4	1	0	0	0	14.3	18	11-6	1	6	8	1	0
Blaine Thomas	0-1	12.54	2	2	0	0	0	9.3	18	15-13	1	3	5	0	0
Casey Hageman	0-1	81.82	1	0	0	0	0	0.3	3	3-3	1	0	0	0	0
Team	87-67	3.22	213	154	92	14	6	1392.0	1343	638-498	22	462	816	46	14

Balks none

1911 Cleveland Naps

85-69, .552, -16 games, third place

Player	Avg	OBP	G	AB	R	Н	2b	3b	HR	RBI	ВВ	K	SB-CS	Sac	SF	НВР	DP	E
Gus Fisher, c	.275	.313	60	204	11	56	9	3	0	17	7	33	4-3	2	1	5	6	18
George Stovall, 1b	.300	.336	122	523	70	157	20	10	2	75	28	66	4-4	5	4	2	17	8
Neal Ball, 2b	.259	.315	113	429	59	111	18	10	6	51	33	48	18-4	8	2	3	12	9
Ivy Olson, ss	.244	.289	144	591	82	144	30	10	1	39	32	71	13-3	14	1	6	14	23
Terry Turner, 3b	.247	.314	118	433	57	107	16	9	0	42	43	51	6-7	6	6	2	13	12
Jack Graney, lf	.276	.370	137	529	76	146	37	4	4	49	62	64	16-8	8	1	18	5	9
Joe Birmingham, cf	.310	.337	117	465	50	144	30	8	1	77	22	38	7-4	5	7	1	9	4
Joe Jackson, rf	.381	.448	146	583	108	222	46	19	9	80	66	16	19-16	6	3	8	18	13
Nap Lajoie, 1b-2b	.353	.415	104	343	52	121	17	4	3	56	36	7	12-7		22	2	6	11
Ted Easterly, c-rf	.317	.325	86	319	48	101	13	7	5	49	5	23	8-2	5	4	1	7	10
Bill Lindsay, 3b-if	.310	.319	19	71	9	22	4	1	0	9	1	10	0-0	0	0	0	1	0
Art Griggs, if	.301	.338	22	73	13	22	5	4	1	11	4	7	1-0	0	0	0	3	1
Syd Smith, c	.278	.301	44	151	14	42	11	1	0	18	4	15	1-2	0	0	1	3	6
Steve O'Neill, c	.250	.273	9	32	3	8	1	0	0	4	1	8	0-0	0	0	0	0	4
Hank Butcher, of	.212	.293	42	132	17	28	5	2	0	14	13	20	4-1	0	0	2	1	4
Grover Land, c	.200	.216	26	95	9	19	0	1	1	12	2	9	0-0	0	0	0	4	4
Pitchers	.179	.211	154	497	41	89	17	1	4	45	20	129	2-0	14	3	1	6	24
Team	.281	.332	154	5470	719	1539	279	94	37	648	379	615	115-61	75	34	52	125	161

PB G. Fisher 10, S. Smith 1 OF assists Graney 9, Birmingham 8, J. Jackson 7, Butcher 1, Easterly 1 Pitcher HR Spec Harkness 2, Vean Gregg 1, Gene Krapp 1

<u>Pitcher</u>	W-L	<u>ERA</u>	<u>G</u>	<u>GS</u>	<u>CG</u>	<u>Sh</u>	<u>Sv</u>	<u>IP</u>	<u>H</u>	R-ER	HR	BB	<u>SO</u>	<u>HB</u>	WP
Vean Gregg	18-7	2.07	30	26	22	7	2	244.0	152	65-56	3	78	142	8	2
George Kahler	14-6	3.49	30	17	12	2	0	170.3	148	75-66	4	77	99	9	2
Gene Krapp	14-12	2.91	35	26	15	2	1	235.0	196	94-76	3	101	128	10	7
Cy Falkenberg	8-5	3.05	16	13	7	1	1	115.0	118	47-39	2	38	58	6	1
Willie Mitchell	8-12	3.68	24	22	9	1	1	176.0	188	89-72	0	48	86	3	5
Fritz Blanding	7-6	5.72	26	15	6	0	0	135.3	178	99-86	9	41	82	5	6
Hi West	6-3	3.34	15	8	4	1	1	72.7	78	32-27	3	22	22	1	0
Spec Harkness	4-2	5.13	13	6	2	1	0	66.7	87	47-38	3	27	35	2	2
Pat Paige	2-0	0.00	2	1	1	0	0	10.0	6	2-0	0	4	1	0	0
Bill James	2-6	4.67	9	7	2	0	0	54.0	70	30-28	0	34	25	1	1
Jim Baskette	1-0	3.60	2	2	1	0	0	15.0	15	6-6	0	7	8	0	0
Cy Young -t	1-6	4.98	7	7	4	0	0	59.7	79	38-33	2	17	36	2	2
Josh Swindell	0-0	0.00	2	0	0	0	0	15.0	4	0-0	0	4	5	1	1
Earl Yingling	0-4	9.10	5	4	1	0	0	28.7	63	34-29	3	10	10	2	0
Team	85-69	3.58	216	154	86	15	6	1397.3	1382	658-556	32	508	737	50	29

Balk Krapp 1

1911 Chicago White Sox 77-77, .500, -24 games, tied for fourth place

Player	Avg	OBP	G	AB	R	Н	2b	3b	HR	RBI	BB	K	SB-CS	Sac	SF	НВР	DP	E
Billy Sullivan, c	.150	.217	83	254	18	38	4	1	0	10	19	38	0-0	8	1	3	12	11
Shano Collins 1b	.244	.305	115	406	50	99	15	14	5	52	31	60	10-8	11	3	6	11	9
Amby McConnell, 2b	.313	.366	122	419	50	131	15	3	1	57	31	63	9-8	7	3	6	6	12
Lee Tannehill, ss	.211	.262	139	464	40	98	21	2	1	53	31	53	1-2	23	6	3	13	23
Harry Lord, 3b	.298	.331	146	594	77	177	19	17	2	50	26	49	34-15	24	2	4	13	24
Nixey Callahan, lf	.291	.315	123	484	60	141	16	8	7	48	18	66	36-13	7	3	0	11	13
Ping Bodie, cf	.261	.315	143	545	77	142	30	4	5	70	47	77	15-9	12	8	0	7	14
Marty McIntyre, rf	.305	.379	144	583	73	178	20	10	0	37	70	57	10-2	12	3	1	8	19
Rollie Zieder, 1b, if	.308	.378	84	234	24	72	3	0	2	28	25	19	11-12	9	1	2	5	6
Bruno Block, c	.300	.325	34	110	10	33	6	2	1	16	4	9	0-0	3	0	0	4	7
Paul Meloan, lf -t	.250	.400	1	4	0	1	0	0	0	1	0	1	1-0	0	0	0	1	0
Patsy Dougherty, lf	.237	.361	68	198	28	47	9	5	0	26	36	35	6-2	5	3	4	3	6
Ralph Kreitz, c	.214	.389	5	14	1	3	1	0	0	1	4	3	0-0	0	0	0	0	1
Cuke Barrows, of	.211	.279	22	38	6	8	2	0	0	5	2	3	1-0	0	1	2	0	2
Roy Corhan, ss	.197	.329	45	122	9	24	6	1	0	16	20	21	1-3	3	0	4	2	6
Fred Payne, c	.185	.242	47	151	13	28	4	1	2	18	11	28	3-1	5	2	1	2	14
Charlie Mullen, 1b	.182	.262	30	55	6	10	2	0	1	3	6	8	0-0	0	0	0	0	3
Tex Jones, 1b	.138	.194	13	29	0	4	1	0	0	0	2	8	0-0	2	0	0	0	1
Bobby Messenger, lf	.111	.158	6	18	2	2	0	0	0	0	1	5	0-0	0	0	0	0	1
Felix Chounarid, if	.111	.107	9	27	1	3	0	0	1	4	0	7	0-0	2	1	0	0	1
Pitchers	.204	.249	154	490	46	100	21	3	1	32	25	97	1-4	18	3	5	10	16
Team	.256	.312	154	5239	591	1339	195	71	29	527	409	707	139-79	151	40	42	107	189

PB Sullivan 6, Payne 4, Block 1 OF assists McIntyre 11, Callahan 8, Bodie 6, Doughterty 1 Pitcher HR Irv Young 1

<u>Pitcher</u>	W-L	<u>ERA</u>	<u>G</u>	<u>GS</u>	<u>CG</u>	Sh	Sv	<u>IP</u>	<u>H</u>	R-ER	HR	<u>BB</u>	<u>SO</u>	<u>HB</u>	<u>WP</u>
Ed Walsh	27 -14	2.33	45	t 37	28	4	3	328.7	256	100-85	6	80	238	10	4
Jim Scott	15-11	2.59	32	26	16	4	2	243.7	204	85-70	3	79	147	11	1
Doc White	12-12	2.96	30	29	16	4	0	249.7	240	98-82	5	68	74	13	1
Frank Lange	8-12	4.72	24	22	8	1	0	179.3	188	116-94	3	119	101	8	7
Irv Young	4-7	4.37	16	11	4	1	0	94.7	137	59-46	2	21	38	1	3
Fred Olmstead	4-10	4.28	23	11	4	0	1	117.7	161	70-56	2	33	54	6	4
Joe Benz	3-1	1.38	7	6	3	1	0	52.0	39	10-8	0	14	26	5	0
Joe Hovlik	3-2	2.91	10	3	0	0	1	46.3	51	19-15	2	14	23	0	0
George Mogridge	1-0	4.00	2	1	0	0	0	9.0	13	4-4	1	2	3	0	0
Jesse Baker	0-7	5.32	15	8	2	0	0	69.3	91	46-41	4	32	35	4	1
Team	77-77	3.24	504	154	81	15	7	1390.3	1380	607-501	27	462	739	58	21

Balks Lange 1, Hovlik 1

1911 New York Highlanders 77-77, .500, -24 games, tied for fourth place

Player	Avg	OBP	G	AB	R	Н	2B	3B	HR	RBI	BB	K	SB-CS	Sac	SF	НВР	DP	E
Ed Sweeney, c	.246	.305	71	252	25	62	4	5	0	24	15	39	0-1	6	1	7	11	9
Hal Chase, 1b	.283	.303	137	575	82	163	36	8	6	80	19	47	31-9	8	7	0	13	13
Earl Gardner, 2b	.244	.293	100	365	38	89	8	2	0	36	24	51	7-8	5	7	4	10	16
Jack Knight, ss	.274	.333	131	504	59	138	23	8	4	86	37	45	11-8	8	11	13	9	34
Roy Hartzell, 3b	.313	.400	143	515	82	161	18	14	3	73	72	39	17-15	8	0	3	12	35
Birdie Cree, lf	.354	.408	142	545	78	193	32	17	7	98	53	46	36-7	3	6	1	13	13
Bert Daniels, cf	.284	.353	119	503	85	143	14	8	2	43	40	51	22-7	6	5	16	10	20
Harry Wolter, rf	.305	.391	120	462	71	141	14	18	5	65	62	35	20-14	8	0	3	16	10
Guy Zinn, of	.326	.426	14	46	10	15	1	0	0	5	8	10	0-0	0	0	0	0	2
Charles Hemphill, cf	.323	.421	74	217	42	70	4	5	0	26	37	21	11-4	0	0	0	5	3
Cozy Dolan, 3b	.256	.356	38	90	14	23	0	3	0	9	12	11	10-1	0	0	2	2	8
Otis Johnson, if	.253	.372	69	221	34	56	11	6	1	33	41	18	12-3	2	4	3	4	14
Mike Fitzgerald, of	.233	.303	17	60	8	14	0	0	0	7	6	9	0-1	0	0	0	0	1
Walter Blair, c	.209	.261	70	239	21	50	8	2	0	19	15	46	0-1	7	1	2	4	15
Johnny Priest, if	.190	.370	11	21	2	4	0	0	0	2	6	2	0-1	0	0	0	0	0
Roxey Roach, ss-if	.185	.290	28	54	8	10	2	2	0	7	8	12	0-0	0	0	0	1	4
Bob Williams, c	.153	.254	18	59	7	9	3	0	0	5	8	14	0-0	0	0	0	3	5
Stubby Magner, if	.130	.200	8	23	1	3	0	0	0	0	2	6	1-1	0	0	0	0	0
Pitchers	.187	.242	154	509	55	95	6	6	4	51	34	98	1-1	3	6	5	13	11
Team	.275	.340	154	5269	714	1451	92	100	28	661	491	628	181- 85	72	48	54	t 120	229

PB Blair 14, Sweeney 4, Williams 2 OF assists Cree 11, Wolter 7, Daniels 5, Hemphill 4 Pitcher HR none

<u>Pitcher</u>	W-L	<u>ERA</u>	<u>G</u>	GS	<u>CG</u>	<u>Sh</u>	<u>Sv</u>	<u>IP</u>	<u>H</u>	R-ER	<u>HR</u>	BB	<u>SO</u>	<u>HB</u>	<u>WP</u>
Ray Caldwell	20-10	3.41	41	26	19	2	2	242.7	252	109-92	4	99	156	11	t 9
Russ Ford	20-13	2.08	38	35	23	3	2	303.0	224	107-70	7	79	134	11	4
Jack Warhop	11-14	4.28	31	25	12	0	1	214.3	229	124-102	12	52	93	16	1
Hippo Vaughn	7-10	5.26	24	19	6	1	0	154.0	224	106-90	3	42	102	5	4
John Picus Quinn	7-11	5.04	35	15	3	0	t 4	144.7	203	89-81	5	36	92	6	7
Red Hoff	1-0	6.10	3	1	0	0	0	10.3	13	7-7	0	3	5	0	1
Hans Ables	1-1	4.74	3	2	0	0	0	19.0	33	15-10	0	9	9	1	0
Andy Coakley	0-0	6.42	3	1	0	0	0	14.0	23	15-10	1	7	5	0	0
Lew Brockett	1-7	8.81	18	8	2	0	1	72.3	136	91-70	6	37	83	1	3
Team	77-77	4.15	223	154	77	6	13	1354.7	1538	783-625	40	437	722	63	37

Balks Caldwell 3

1911 Detroit Tigers 74-80, .481 -27 games, sixth place

Player	Avg	OBP	G	AB	R	Н	2b	3b	HR	RBI	BB	K	SB-CS	Sac	SF	HBF	DP	E
Oscar Stanage, c	.247	.264	137	510	48	126	16	3	3	56	11	63	0-1	14	4	2	11	25
Jim Delahanty, 1b	.336	.397	147	590	89	198	34	18	6	132	55	63	14-2	4	5	8	20t	17
Charlie O'Leary, 2b	.244	.302	83	299	23	73	8	1	0	36	22	26	5-3	5	5	5	10	10
Donie Bush, ss	.199	.311	t 154	604	138	120	21	6	2	39	98	61	25-6	2	1	1	11	18
Geo. Moriarity , 3b	.209	.248	120	497	52	104	23	3	2	51	26	67	18-6	7	4	1	12	23
Davy Jones, lf	.244	.316	95	385	68	94	5	0	1	23	36	58	6-12	4	1	5	4	5
Ty Cobb, cf	.427	.468	147	626	152	267	46	26	8	106	40	30	67-21	0	2	11	15	18
Sam Crawford, rf	.414	.488	150	568	118	235	38	15	t 12	157	97	30	19-11	1	17	2	5	13
Squanto Wilson c	.400	.471	5	15	2	6	0	0	0	3	2	3	0-0	0	0	0	0	3
Guy Tutweiler, of	.364	.364	3	11	1	4	0	0	0	1	0	4	0-0	0	0	0	0	0
Pddy Baumann, 2b	.326	.337	23	89	10	29	2	4	2	23	4	6	0-1	1	3	2	1	7
Del Gainer , 1b	.294	.388	78	252	29	74	12	5	3	49	27	23	6-2	4	2	13	5	7
Delos Drake, lf	.271	.321	71	288	44	78	8	7	3	19	19	37	14-8	4	2	3	2	5
Joe Casey, c	.257	.297	15	35	8	9	0	0	0	2	2	4	0-0	1	0	0	2	0
Chick Lathers, if	.250	.271	20	44	4	11	2	0	0	6	1	14	0-0	1	2	1	0	0
Charlie Schmidt, c	.214	.233	16	42	4	9	2	0	1	4	0	5	0-0	1	0	1	0	0
Bill Schaller, of	.182	.203	29	77	6	14	0	0	0	7	1	11	2-0	1	0	1	1	0
Pitchers	.197	.266	154	502	47	99	16	8	3	46	46	99	0-0	5	3	2	19	27

.285 .347 154 5434 **843 1550** 233 96 **46 760** 487 634 176-73 55 51 58 118 178

Team

PB Stanage 8 OF assists Crawford 11, Cobb 9, D. Jones 6, Drake 2, Schaller 2, Casey 1 Pitcher HR Ed Willett 1, George Mullin 1, Jack Lively 1

<u>Pitcher</u>	W-L	ERA	<u>G</u>	<u>GS</u>	<u>CG</u>	Sh	Sv	<u>IP</u>	<u>H</u>	R-ER	HR	BB	<u>SO</u>	HB	WP
Ed Willet	18-9	3.43	34	27	18	2	0	241.3	256	112-92	4	95	87	5	0
George Mullin	15-13	2.80	30	29	24	3	0	254.0	236	107-79	5	62	84	4	4
Bill Donovan	9-8	3.75	21	20	13	1	0	158.3	168	79-66	2	61	78	5	0
Ed Lafitte	8-12	4.74	25	20	7	0	1	171.0	197	104-90	1	52	61	9	7
Ed Summers	8-15	4.32	29	20	13	2	2	185.3	217	102-89	1	54	60	4	0
Judge Works	6-10	4.89	27	15	3	0	0	141.7	173	93-77	8	54	72	7	8
Jack Lively	5-6	5.62	18	14	6	1	0	113.7	143	82-71	2	42	33	6	2
Tex Covington	4-5	4.17	17	6	3	0	0	73.3	77	4-34	0	41	26	3	2
Wiley Taylor	1-0	4.11	3	2	1	0	0	15.3	15	11-7	0	8	8	0	0
Clarence Mitchell	0-2	9.00	4	1	0	0	0	730	14	7-7	1	5	2	0	0
Team	74-80	4.05	208	154	88	9	3	1361.0	1496	738-612	23	474	511	43	23

Balk none

1911 Washington Senators 70-84, .455 games, -31 games, seventh place

Player	Avg	OBP	G	AB	R	Н	2b	3b	HR	RBI	ВВ	K	SB-CS	Sac	SF	HBP	DP	E
Gabby Street, c	.205	.257	72	249	26	51	7	1	2	13	16	34	4-2	4	1	2	4	10
Germny Schaefer, 1b	.305	.371	114	462	70	141	13	5	1	53	51	40	39-8	5	5	0	11	6
Kid Elberfeld, 2b	.231	.393	128	420	84	97	11	2	1	38	95	43	38-8	5	3	19	14	16
George McBride, ss	.200	.264	152	570	43	114	8	0	1	66	50	86	10-5	9	6	2	13	31
Wid Conroy, 3b	.202	.257	100	376	32	76	9	1	2	30	27	75	17-1	5	4	2	9	24
Tilly Walker, lf	.276	.299	101	366	34	101	5	3	3	62	13	64	15-5	3	5	1	5	8
Clyde Milan, cf	.295	.376	t 154	650	105	192	22	4	4	51	81	44	73-34	3	1	3	5	16
Doc Gessler, rf-1b	.309	.426	133	459	65	142	22	7	1	77	83	41	28-14	3	6	15	5	20
Tom Long, rf	.355	.375	16	62	11	22	3	3	0	6	2	4	10-0	2	0	0	2	3
Jack Lelivelt, lf-rf	.317	.395	70	249	17	79	10	4	1	31	32	25	4-3	2	0	0	6	2
Eddie Ainsmith, c	.208	.255	44	149	19	31	3	3	0	15	8	22	1-0	1	2	2	6	9
John Henry, c	.191	.263	70	251	17	48	6	1	0	19	25	53	3-0	3	2	0	5	15
Bill Cunningham, 2b	.185	.234	89	335	32	62	12	5	4	44	18	67	10-3	3	2	4	4	14
Ray Morgan, 3b	.175	.192	25	97	6	17	3	0	0	7	2	15	1-0	0	0	0	2	2
Warren Miller, rf	.147	.171	19	34	3	5	0	0	0	0	1	11	0-0	0	0	0	0	0
Jack Somerlott, 1b	.093	.109	22	43	2	4	0	0	0	2	0	7	1-1	0	2	1	0	1
Pitchers	.208	.237	154	510	49	106	14	3	1	36	17	127	2-0	11	2	3	3	16
Team	.244	.316	154	5282	615	1288	148	42	21	55	521	758	256 -84	59	41	54	94	193

PB: Street 4, Ainsmith 4, Henry 3 OF assists: Gessler 13, T. Walker 6, Milan 6, Lilivelt 4, Long 2 Pitcher HR: Walter Johnson 1

<u>Pitcher</u>	W-L	<u>ERA</u>	<u>G</u>	GS	<u>CG</u>	<u>Sh</u>	<u>Sv</u>	<u>IP</u>	<u>H</u>	R-ER	HR	BB	<u>SO</u>	<u>HB</u>	<u>WP</u>
Walter Johnson	22-16	2.10	40	t 37	26	6	0	333.7	210	91-78	6	83	196	11	8
Bob Groom	16-15	4.44	38	32	17	1	1	271.7	306	157-134	10	76	156	13	3
Dixie Walker	11-12	4.49	33	24	14	1	0	241.7	245	126-107	0	43	88	7	4
Tom Hughes	10-18	3.92	35	27	15	1	2	236.3	266	131-103	14	74	85	8	4
Fred Sherry	3-1	5.02	10	3	2	0	1	37.7	50	22-21	1	15	18	0	0
Dolly Gray	3-11	5.14	29	15	5	1	1	126.0	180	82-72	7	40	42	9	6
Buck Becker	2-3	4.54	11	5	0	0	0	39.7	61	23-20	3	9	24	1	0
Carl Cashion	2-7	5.45	13	9	2	0	0	66.0	77	54-40	9	27	27	7	4
Team	57-97	4.29	223	154	71	8	8	1367.3	1446	787-652	52	615	607	48	13

Balk none

1911 St. Louis Browns

 $45\text{-}109,.292, -56 \ games, eighth \ place$

Player	Avg	OBP	G	AB	R	Н	2b	3b	HR	RBI	BB	K	SB-CS	Sac	SF	HBP	DP	E
Jay (Nig) Clarke, c	.240	.314	90	288	32	69	11	3	0	24	32	53	3-1	5	2	0	10	27
Jack Black, 1b	.199	.237	65	206	17	41	6	0	0	19	9	37	9-3	3	2	2	2	7
Frank LaPorte, 2b	.261	.301	130	533	47	139	28	13	2	74	28	51	1-1	9	4	4	15	23
Bobby Wallace, ss	.220	.281	130	454	39	100	13	2	0	31	39	61	6-4	6	4	1	10	31
Jimmy Austin, 3b	.261	.341	148	587	85	153	19	11	5	51	68	90	38-12	11	4	6	14	26
Willie Hogan, lf -a	.205	.279	125	443	38	91	15	5	1	42	43	47	17-2	5	4	4	7	9
Burt Shotton, cf	.296	.350	145	608	84	180	9	7	0	33	51	64	21-15	3	1	0	5	17
Paul Meloan rf-a	.221	.275	66	217	26	48	11	4	2	25	16	36	10-3	4	2	1	3	10
Dave Rowan, 1b	.403	.459	19	67	11	27	3	0	0	10	7	9	0-0	1	0	0	2	3
Pete Compton, rf	.342	.383	30	120	14	41	3	0	1	18	8	18	1-2	0	0	0	1	3
Dode Criss, 1b-ph	.337	.413	37	92	10	31	5	1	2	17	11	17	0-0	2	0	1	2	0
Paul Krichell, c	.319	.333	24	91	6	29	5	0	1	10	2	18	0-0	1	0	0	1	12
Jim Stephens, c	.278	.357	71	216	21	60	10	8	0	17	22	22	0-1	5	1	5	4	32
Hap Myers, 1b-a, t	.278	.341	11	36	5	10	1	0	0	5	4	3	2-1	0	1	0	0	0
Joe Kutina, 1b	.240	.238	27	104	4	25	5	0	3	15	0	12	2-1	0	1	0	2	3
Al Schweitzer ,of	.220	.320	74	254	33	56	11	1	1	3	39	57	25-4	2	4	0	4	4
Pat Newnan, 1b	.208	.278	20	72	5	15	2	0	0	5	7	20	2-1	2	0	0	3	1
Jim Murray, of	.198	.252	37	111	12	22	6	0	4	18	8	17	0-0	2	0	0	0	3
Ed Hallinan, if	.180	.226	53	183	14	33	1	3	1	12	11	38	6-2	2	1	0	3	8
Danny Hoffman, of	.163	.247	24	80	7	13	3	0	0	7	9	30	0-0	4	0	0	1	2
Pitchers	.170	.211	154	464	37	79	5	3	1	30	24	131	0-0	13	0	0	8	35
Team	.242	.302	154	5225	547	1262	172	61	24	493	438	831	143-53	80	31	24	97	256

PB J. Clarke 9, J. Stephens 7. OF assists Shotton 9, Meloan 8, Hogan 3, Schweitzer 3, Compton 2, Murray 2. Pitcher HR Roy Mitchell 1.

<u>Pitcher</u>	W-L	ERA	G	GS	<u>CG</u>	<u>Sh</u>	Sv	<u>IP</u>	<u>H</u>	R-ER	HR	BB	<u>SO</u>	<u>HB</u>	WP
Jack Powell	9 -20	2.89	32	28	15	2	1	258.3	240	121-83	11	73	82	9	3
Barney Pelty	9-14	3.46	30	23	11	2	2	202.7	178	89-78	6	56	58	12	2
Joe Lake	8-14	4.25	31	25	10	0	1	228.7	264	133-108	5	60	90	10	8
Roy Mitchell	6-9	5.26	28	12	3	0	2	113.0	176	90-66	9	40	50	6	0
Earl Hamilton	6-16	5.52	18	4	0	0	0	168.0	238	120-103	5	60	74	7	2
Lefty George	3-11	5.24	27	13	6	0	0	127.0	166	92-74	0	52	50	8	1
Walter Moser-a	1-0	4.82	2	2	1	0	0	9.3	13	8-5	0	2	5	0	0
Curly Brown	1-2	3.00	3	2	0	0	0	24.0	20	9-8	1	4	12	1	2
Elmer Brown	1-2	3.16	5	3	1	0	0	25.7	27	10-9	0	14	8	1	0
Red Nelson	1-10	9.76	16	13	3	0	0	86.7	144	109-94	1	63	42	3	2
Joe Willis-t	0-1	4.05	2	1	0	0	0	6.7	16	12-3	0	4	4	0	0
Dode Criss	0-1	12.15	5	2	0	0	0	20.0	42	27-27	1	15	12	1	1
Bill Bailey	0-2	4.05	7	2	0	0	0	26.7	29	21-12	0	16	4	3	3
Ed Hawk	0-2	5.33	5	4	0	0	0	27.0	45	23-16	1	5	8	0	0
George Curry	0-2	7.11	4	3	1	0	0	19.0	34	17-15	1	5	10	0	0
Team	45 -109	4.69	234	154	56	4	6	1367.7	1658	903-713	41	474	520	62	24

Balks: L. George 2, R. Nelson 1

1911 AL Traded Players Combined Statistics

Position Players

					,	031	uon i	luy										
Willie Hogan	Avg	OBP	G	AB	R	Н	2b	3b		RBI	BB	K	SB-CS	Sac	SF	HBP	DP	E
Philadelphia AL	.348		6	23	6	8	1	0	0	1	0	2	0-0	0	0	0	0	0
St. Louis AL	<u>.205</u>	<u>.279</u>	<u>125</u>	<u>443</u>	<u>38</u>	<u>91</u>	<u>15</u>	<u>5</u>	<u>1</u>	<u>42</u>	<u>43</u>	<u>47</u>	<u>17-2</u>	<u>5</u>	<u>4</u>	<u>4</u>	<u>7</u>	9
Total	.212	.282	131	466	44	99	16	5	1	43	43	49	17-2	5	4	4	7	9
Paul Meloan	Avg	OBP	G	AB	R	Н	2b	3b	HR	RBI	BB	K	SB-CS	Sac	SF	HBP	DP	E
Chicago AL	.250	.400	1	4	0	1	0	0	0	1	0	1	1-0	0	0	0	1	0
St. Louis AL	.221	.275	66	217	26	49	11	<u>4</u>	2	26	16	37	11-3	4	2	2	3	10
Total	.222	.278	67	221	26	49	11	4	2	26	16	37	11-3	4	2	2	3	10
Bunny Madden	Avg	OBP	G	AB	R	Н	2b	3b	HR	RBI	ВВ	K	SB-CS	Sac	SF	НВР	DP	Е
Boston AL	.471		8	17	3	8	0	0	0	7	0	2	0-0	0	0	0	1	0
Philadelphia NL	.304		29	88	<u>9</u>	<u>27</u>	<u>0</u>	0	0	<u>14</u>	6	<u>17</u>	0-0	<u>2</u>	<u>1</u>	<u>1</u>	<u>2</u>	<u>3</u>
Total	.333		37	105	12	35	0	0	0	21	6	19	0-0	2	1	1	3	3
Total	.555	.372	37	103	12	33	U	U	U	21	U	19	0-0	2	1	1	3	3
Hap Myers	A	OBP	G	AB	R	Н	2b	3b	HR	RBI	ВВ	K	SB-CS	Sac	SF	НВР	DP	Е
= -	Avg																	
Boston AL		.372	15	40	8	13	1	0	1	5	3	4	1-2	1	0	0	1	1
St Louis AL	.278		11	<u>36</u>	<u>5</u>	<u>10</u>	1	0	0	<u>5</u>	<u>4</u>	3	<u>2-1</u>	0	1	0	0	0
Total	.303	.357	26	76	13	23	2	0	1	10	7	7	3-3	1	1	0	1	1
						1	Pitch	ers										
Walter Moser	W-L	ER.	A G	GS	CG	Sh	Sv	IF)	Н	ı	R-ER	HR	ВВ	К	: НЕ	s 1	VP
Boston AL	1-0	7.7		6 3			0		9.0	54		9-25	0	14	20			0
St. Louis AL	1-0	4.8		<u>2</u> <u>2</u>			0		9.3	13		8-5	0	<u>2</u>	5			0
Total	2-0	7.0	4	8 5			0	38	3.3	67	3	7-30	0	16	25	1		0
Judge Nagle	W-L	ER.				Sh	Sv	IF		Н		R-ER	HR	BB	K			VP
Boston AL	1-1	2.6		5 1			0		0.7	21		7-6	0	7	10			0
<u>Pittsburgh</u> <u>NL</u> Total	1-2 2-3	3.4 3.0	<u> </u>	$\frac{7}{2}$ $\frac{2}{3}$. <u>1</u> 1	1 1	<u>0</u>	_	<u>6.3</u> 7.0	21 42		3-10 0-16	<u>2</u> 2	<u>6</u> 13	18 28	_	<u>.</u>	<u>0</u> 0
Total	2 3	5.0	0 1	2 3	1	1	U	1	7.0	12	J	0 10		13	20	_	•	,
Charlie Smith	W-L	ER.	A G	GS GS	CG	Sh	Sv	IF)	Н	I	R-ER	HR	ВВ	К	: НЕ	8 V	VP
Boston AL	1-0	2.0				0	0	9	9.0	10		3-2	<u>0</u>	2	3	1		0
Chicago NL	<u>4-1</u>	1.4	7	<u>6</u> <u>5</u>	3	3	0		3.0	26		9-7	0	<u>10</u>	10	1	. !	0
Total	5-1	1.5	6	7 6	4	3	0	52	2.0	36	1	2-9	0	12	13	2	2	0
Formula Constala	*** *	ED				61	•						IID.	D.D.	•			. ID
Frank Smith Boston AL	W-L 1-0	ER. 0.0		GS 1 1		Sh 0	Sv 0	IF	, 9.0	Н 5		R-ER 1-0	HR 0	ВВ 1	К 4			VP O
Cincinnati NL	6-9	6.9		0 16			<u>0</u>	129		177		1-0 1-10		<u>73</u>	<u>53</u>			<u>3</u>
Total	3-9	6.5		$\frac{3}{1}$ 17			0	138		182		2-10		74	57			3
Cy Young	W-L	ER.				Sh	Sv	IF		H		R-ER	HR	BB	K			VP
Cleveland AL Boston NL	1-6 <u>5-4</u>	4.9 2.9		7 7 <u>1 11</u>			0		9.7 5.0	79 <u>98</u>		8-33 8-31	2	17 <u>25</u>	36 62			2
Total	6-10			$\frac{1}{8}$ $\frac{11}{18}$			<u>0</u> 0	154		177		7-64		42	98			<u>4</u> 6
10001	0 10	. 3.7	- 1	5 10	,	U	U	13	,	1//	10	, от	3	1.77	70			,
Joe Willis	W-L	ER	A G	GS GS	CG	Sh	Sv	IP	•	Н	R	-ER	HR	BB	K	НЕ	8 V	۷P
St. Louis AL	0-1	4.0	5	2 1	0		0		6.7	16	1	2-3	0	4	4			0
St. Louis NL	0-2	12.9		<u>2</u> <u>2</u>	<u>5</u>	0	0		7. <u>7</u>	<u>17</u>		1-11		<u>3</u>	3			0
Total	0-3	8.7	9	4 3	5	0	0	14	4.3	33	2	3-14	1	7	7	C)	0

1911 American League Pinch Hitting

Pinch hitters in the American League excelled in their roles in the 1911 replay.

Three American League teams (Cleveland, Philadelphia, and Chicago) exceeded .300 and only two teams (Washington and Detroit) fell below the .200 line in pinch hitting.

Cleveland hit a robust .349, led by pinch-hitting leader Napoleon Lajoie, who hit an astounding .529 (9-17) and led AL pinch-hitters with eight RBI. The pennant-winning Athletics hit .333 and fourth-place Chicago hit .306. The White Sox and Browns went to their bench the most often, both teams with 72 pinch-hit appearances. The Browns generated nine extra-base hits from their pinch-hitters .

<u>Team</u>	<u>Avg</u>	<u>AB</u>	<u>H</u>	<u>2B</u>	<u>3B</u>	HR	RBI	<u>BB</u>	<u>Other</u>
Cleveland	.349	43	15	2	2	0	12	5	HBP, SF
Philadelphia	.333	42	14	4	2	1	10	2	2 GIDP
Chicago	.306	72	22	2	0	1	10	7	SF, GIDP
St. Louis	.264	72	19	7	0	2	10	2	Sac
New York	.264	53	14	1	2	1	8	6	
Boston	.239	46	11	1	1	0	7	2	2 GIDP, SF
Washington	.185	54	10	0	0	0	5	3	
Detroit	.179	39	7	0	0	0	3	3	2 HBP

Pinch hit leaders

Napoleon Lajoie was a pinch-hitting machine, with nine pinch-hits, three for extra bases. Lajoie led pinch-hitters with eight RBI, followed by Washington's Tilly Walker and Dode Criss, who hit two of the league's five pinch-hit home runs hit during the season. The busiest pinch-hitter was Boston's Jack Thoney (21 at bats). Lajoie got on base 11 times in 19 pinch-hit appearances, followed by New York's Charlie Hemphill, who walked five times and had three pinch hits.

10 or more AB	Avg	AB	<u>H</u>	<u>2B</u>	<u>3B</u>	HR	<u>RBI</u>	<u>BB</u>	<u>Other</u>
Napoleon Lajoie, Cleve	.529	17	9	1	2	0	8	2	
Tilly Walker, Wash	.333	12	4	0	0	0	4	1	
Charlie Hemphill, NYH	.300	10	3	0	0	0	3	5	
Charlie Mullen, CWS	.286	14	4	1	0	1	3	2	
Rollie Zeider, CWS	.267	15	4	0	0	0	1	0	SF, GIDP
Cuke Barrows, CWS	.250	12	3	0	0	0	1	1	
Jack Thoney, Bos	.238	21	5	0	0	0	2	0	2 GIDP
Patsy Dougherty, CWS	.231	13	3	0	0	0	1	1	
Cozy Dolan, NYH	.213	13	3	0	0	0	2	1	

Pinch hits	<u>Hits</u>	Runs Batted In	<u>RBI</u>	Bases on balls	BB
Napoleon Lajoie, Cleve	9	Napoleon Lajoie, Cleve	8	Charlie Hemphill, NYH	5
Jack Thoney, Boston	5	Three tied with	4	Five tied with	2

Pinch hit at bats	AB
Jack Thoney, Boston	21
Napoleon Lajoje, Cleve	17

Doubles Bris Lord, Phila 2
Triples Napoleon Lajoie, Cleve 2
Home runs Dode Criss, St. Louis 2

Individual pinch-hitting results

Philadelphia Athletics	Avg	<u>AB</u>	<u>H</u>	<u>2B</u>	<u>3B</u>	HR	<u>RBI</u>	<u>BB</u>	<u>Other</u>
Rube Oldring	1.000	2	2	0	1	0	1	0	
Bris Lord	1.000	2	2	2	0	1	3	0	
Willie Hogan-t	1.000	1	1	0	0	0	0	0	
Danny Murphy	1.000	1	1	0	1	0	0	0	
Topsy Hartsel	.429	7	3	0	0	0	2	1	GIDP
Jack Lapp	.400	5	2	1	0	0	0	0	
Stuffy McInnis	.200	5	1	0	0	0	1	0	
Harry Davis	.100	10	1	1	0	0	1	0	
Amos Strunk	.143	7	1	0	0	0	2	2	GIDP
Eddie Collins	.000	1	0	0	0	0	0	0	
<u>Claud</u> <u>Derrick</u>	<u>.000</u>	<u>1</u>	0	0	0	0	<u>0</u>	0	
Total	.333	42	14	4	2	1	10	2	2 GIDP
Boston Red Sox	<u>Avg</u>	<u>AB</u>	<u>H</u>	<u>2B</u>	<u>3B</u>	<u>HR</u>	<u>RBI</u>	BB	<u>Other</u>
Olaf Henriksen	1.000	1	1	0	0	0	0	0	
Bill Purtell	1.000	1	1	1	0	0	0	0	
Clyde Engle	.500	2	1	0	0	0	0	0	
Duffy Lewis	.500	2	1	0	0	0	0	1	
Joe Riggert	.400	5	2	0	1	0	4	1	
Jack Thoney	.238	21	5	0	0	0	2	0	2 GIDP
Hugh Bradley	.000	1	0	0	0	0	0	0	
Bunny Madden-t	.000	2	0	0	0	0	0	0	
Tris Speaker	.000	2	0	0	0	0	0	0	
Rip Williams	.000	4	0	0	0	0	0	0	
Hap Myers –t, a	.000	5	0	0	0	0	0	0	
Harry Hooper	∞	0	0	0	0	0	1	0	SF
Total	.239	46	11	1	1	0	7	2	2 GIDP, SF
Cleveland Indians	Avg	AB	Н	2B	3B	HR	RBI	BB	Other
Jack Graney	.600	5	3	1	0	0	0	0	HBP
Napoleon Lajoie	.529	17	9	1	2	0	8	2	
Neal Ball	.500	2	1	0	0	0	0	0	
Grover Land	.500	2	1	0	0	0	0	0	
Ted Easterly	.333	3	1	0	0	0	0	1	
Joe Birmingham	.000	1	0	0	0	0	1	0	
	.000 .000	1 1	0 0	0	0 0	0 0	1	0	
Joe Birmingham Ivy Olson George Stovall	.000 .000 .000	1 1 1	0 0 0	0 0 0	0	0	1 1	0 0	
Joe Birmingham Ivy Olson George Stovall Art Griggs	.000 .000 .000	1 1 1 2	0 0 0 0	0 0 0 0	0 0 0	0 0 0	1 1 0	0 0 0	
Joe Birmingham Ivy Olson George Stovall Art Griggs Hank Butcher	.000 .000 .000 .000	1 1 2 6	0 0 0 0	0 0 0 0 0	0 0 0 0	0 0 0 0	1 1 0 0	0 0 0 2	
Joe Birmingham Ivy Olson George Stovall Art Griggs Hank Butcher Bill Lindsay	.000 .000 .000	1 1 2 6 3	0 0 0 0 0	0 0 0 0 0	0 0 0 0 0	0 0 0 0 0	1 1 0 0 1	0 0 0 2 0	
Joe Birmingham Ivy Olson George Stovall Art Griggs Hank Butcher Bill Lindsay Gus Fisher	.000 .000 .000 .000 .000 .000	1 1 2 6 3 0	0 0 0 0 0 0	0 0 0 0 0 0	0 0 0 0 0 0	0 0 0 0 0	1 1 0 0 1	0 0 0 2 0 0	SF
Joe Birmingham Ivy Olson George Stovall Art Griggs Hank Butcher Bill Lindsay Gus Fisher Syd Smith	.000 .000 .000 .000 .000 .000	1 1 1 2 6 3 0 0	0 0 0 0 0 0 0	0 0 0 0 0 0 0	0 0 0 0 0 0 0	0 0 0 0 0 0 0	1 0 0 1 0	0 0 0 2 0 0 1	_
Joe Birmingham Ivy Olson George Stovall Art Griggs Hank Butcher Bill Lindsay Gus Fisher	.000 .000 .000 .000 .000 .000	1 1 2 6 3 0	0 0 0 0 0 0	0 0 0 0 0 0	0 0 0 0 0 0	0 0 0 0 0	1 1 0 0 1	0 0 0 2 0 0	SF HBP, SF
Joe Birmingham Ivy Olson George Stovall Art Griggs Hank Butcher Bill Lindsay Gus Fisher Syd Smith Total Chicago White Sox	.000 .000 .000 .000 .000 .000 .000 .349	1 1 1 2 6 3 0 0	0 0 0 0 0 0 0 0 0 0 15	0 0 0 0 0 0 0	0 0 0 0 0 0 0	0 0 0 0 0 0 0	1 1 0 0 1 0 0 0 12 RBI	0 0 0 2 0 0 1	_
Joe Birmingham Ivy Olson George Stovall Art Griggs Hank Butcher Bill Lindsay Gus Fisher Syd Smith Total Chicago White Sox Tex Jones	.000 .000 .000 .000 .000 .000 .000 .349 Avg	1 1 1 2 6 3 0 0 43 AB	0 0 0 0 0 0 0 0 0 0 15	0 0 0 0 0 0 0 0 0 0 2 2	0 0 0 0 0 0 0 0 2	0 0 0 0 0 0 0 0 0 0 HR	1 1 0 0 1 0 0 0 12 RBI 1	0 0 0 2 0 0 0 1 5	HBP, SF
Joe Birmingham Ivy Olson George Stovall Art Griggs Hank Butcher Bill Lindsay Gus Fisher Syd Smith Total Chicago White Sox Tex Jones Bruno Block	.000 .000 .000 .000 .000 .000 .000 .00	1 1 1 2 6 3 0 0 43 AB 1 4	0 0 0 0 0 0 0 0 0 0 15	0 0 0 0 0 0 0 0 0 0 2 2	0 0 0 0 0 0 0 0 2	0 0 0 0 0 0 0 0 0 0 0 0 0 0	1 1 0 0 1 0 0 12 RBI 1	0 0 0 2 0 0 1 5 BB 0	HBP, SF
Joe Birmingham Ivy Olson George Stovall Art Griggs Hank Butcher Bill Lindsay Gus Fisher Syd Smith Total Chicago White Sox Tex Jones Bruno Block Nixey Callahan	.000 .000 .000 .000 .000 .000 .000 .00	1 1 2 6 3 0 0 43 AB 1 4 3	0 0 0 0 0 0 0 0 0 0 15 H	0 0 0 0 0 0 0 0 0 0 2 2	0 0 0 0 0 0 0 0 2	0 0 0 0 0 0 0 0 0 0 HR	1 1 0 0 1 0 0 0 12 RBI 1 1 2	0 0 0 2 0 0 1 5 BB 0 0	HBP, SF
Joe Birmingham Ivy Olson George Stovall Art Griggs Hank Butcher Bill Lindsay Gus Fisher Syd Smith Total Chicago White Sox Tex Jones Bruno Block Nixey Callahan Charlie Mullen	.000 .000 .000 .000 .000 .000 .000 .00	1 1 2 6 3 0 0 43 AB 1 4 3	0 0 0 0 0 0 0 0 0 0 15	0 0 0 0 0 0 0 0 0 0 2 2 2B 0	0 0 0 0 0 0 0 0 0 2 3B 0	0 0 0 0 0 0 0 0 0 0 0 0 0 0	1 1 0 0 1 0 0 0 12 RBI 1 1 2 3	0 0 0 2 0 0 1 5 BB 0	HBP, SF Other
Joe Birmingham Ivy Olson George Stovall Art Griggs Hank Butcher Bill Lindsay Gus Fisher Syd Smith Total Chicago White Sox Tex Jones Bruno Block Nixey Callahan Charlie Mullen Rollie Zeider	.000 .000 .000 .000 .000 .000 .000 .00	1 1 2 6 3 0 0 43 AB 1 4 3 14	0 0 0 0 0 0 0 0 0 0 15 H 1 3 2 4 4	0 0 0 0 0 0 0 0 0 0 2 2 2 2 8 0 0 0 0 0	0 0 0 0 0 0 0 2 3B 0 0 0 0	0 0 0 0 0 0 0 0 0 0 0 0 0 0 0 0 0 0 0	1 1 0 0 0 1 0 0 12 RBI 1 1 2 3 1	0 0 0 2 0 0 1 5 BB 0 0 1 2 0	HBP, SF
Joe Birmingham Ivy Olson George Stovall Art Griggs Hank Butcher Bill Lindsay Gus Fisher Syd Smith Total Chicago White Sox Tex Jones Bruno Block Nixey Callahan Charlie Mullen Rollie Zeider Cuke Barrows	.000 .000 .000 .000 .000 .000 .000 .00	1 1 2 6 3 0 0 43 AB 1 4 3 14 15 12	0 0 0 0 0 0 0 0 0 15 H 1 3 2 4 4 3	0 0 0 0 0 0 0 0 0 2 2 2B 0 0 0 0 0	0 0 0 0 0 0 0 2 3B 0 0 0 0 0	0 0 0 0 0 0 0 0 0 0 0 0 0 0 0 0 0 0 0	1 1 0 0 1 0 0 12 RBI 1 1 2 3 1	0 0 0 2 0 0 1 5 BB 0 0 1 2 0	HBP, SF Other
Joe Birmingham Ivy Olson George Stovall Art Griggs Hank Butcher Bill Lindsay Gus Fisher Syd Smith Total Chicago White Sox Tex Jones Bruno Block Nixey Callahan Charlie Mullen Rollie Zeider Cuke Barrows Roy Corhan	.000 .000 .000 .000 .000 .000 .000 .00	1 1 2 6 3 0 0 43 AB 1 4 3 14 15 12 4	0 0 0 0 0 0 0 0 0 15 H 1 3 2 4 4 4 3 2	0 0 0 0 0 0 0 0 0 2 2 2 2 8 0 0 0 0 0 0	0 0 0 0 0 0 0 2 3B 0 0 0 0 0	0 0 0 0 0 0 0 0 0 0 0 0 0 0 0 0 0 0 0	1 1 0 0 1 0 0 12 RBI 1 1 2 3 1	0 0 0 2 0 0 1 5 BB 0 0 1 2 0 1 2 0 1 2 1 2	HBP, SF Other
Joe Birmingham Ivy Olson George Stovall Art Griggs Hank Butcher Bill Lindsay Gus Fisher Syd Smith Total Chicago White Sox Tex Jones Bruno Block Nixey Callahan Charlie Mullen Rollie Zeider Cuke Barrows Roy Corhan Patsy Dougherty	.000 .000 .000 .000 .000 .000 .000 .00	1 1 2 6 3 0 0 43 AB 1 4 3 14 15 12 4 13	0 0 0 0 0 0 0 0 0 15 H 1 3 2 4 4 4 3 2 3	0 0 0 0 0 0 0 0 0 2 2 2 2 8 0 0 0 0 0 0	0 0 0 0 0 0 0 2 3B 0 0 0 0 0 0	0 0 0 0 0 0 0 0 0 0 0 1 0 0 0 0 0 0 0 0	1 1 0 0 1 0 0 12 RBI 1 1 2 3 1 1 0	0 0 0 2 0 0 1 5 BB 0 0 1 2 0 1 2 1 2	HBP, SF Other
Joe Birmingham Ivy Olson George Stovall Art Griggs Hank Butcher Bill Lindsay Gus Fisher Syd Smith Total Chicago White Sox Tex Jones Bruno Block Nixey Callahan Charlie Mullen Rollie Zeider Cuke Barrows Roy Corhan Patsy Dougherty Ping Bodie	.000 .000 .000 .000 .000 .000 .000 .00	1 1 2 6 3 0 0 43 AB 1 4 3 14 15 12 4 13	0 0 0 0 0 0 0 0 15 H 1 3 2 4 4 4 3 2 3 0	0 0 0 0 0 0 0 0 2 2 2B 0 0 0 0 1 0 0 0 1 0 0 0 0 0 0 0 0 0 0	0 0 0 0 0 0 0 2 3B 0 0 0 0 0 0	0 0 0 0 0 0 0 0 0 0 0 1 0 0 0 0 0 0 0 0	1 1 0 0 0 1 0 0 12 RBI 1 1 2 3 1 1 0 0	0 0 0 2 0 0 1 5 BB 0 0 1 2 0 1 2	HBP, SF Other
Joe Birmingham Ivy Olson George Stovall Art Griggs Hank Butcher Bill Lindsay Gus Fisher Syd Smith Total Chicago White Sox Tex Jones Bruno Block Nixey Callahan Charlie Mullen Rollie Zeider Cuke Barrows Roy Corhan Patsy Dougherty Ping Bodie Fred Payne	.000 .000 .000 .000 .000 .000 .000 .00	1 1 2 6 3 0 0 43 AB 1 4 3 14 15 12 4 13 1	0 0 0 0 0 0 0 0 15 H 1 3 2 4 4 4 3 2 3 0 0	0 0 0 0 0 0 0 0 2 2 2 2 8 0 0 0 0 1 0 0 0 0 1 0 0 0 1 0 0 0 0 0	0 0 0 0 0 0 0 2 3B 0 0 0 0 0 0 0 0 0 0 0 0 0 0 0 0 0 0	0 0 0 0 0 0 0 0 0 0 1 0 0 0 0 0 0 0 0 0	1 1 0 0 0 1 0 0 12 RBI 1 1 2 3 1 1 0 0	0 0 0 2 0 0 1 5 BB 0 0 1 2 0 1 2 0 0	HBP, SF Other
Joe Birmingham Ivy Olson George Stovall Art Griggs Hank Butcher Bill Lindsay Gus Fisher Syd Smith Total Chicago White Sox Tex Jones Bruno Block Nixey Callahan Charlie Mullen Rollie Zeider Cuke Barrows Roy Corhan Patsy Dougherty Ping Bodie	.000 .000 .000 .000 .000 .000 .000 .00	1 1 2 6 3 0 0 43 AB 1 4 3 14 15 12 4 13	0 0 0 0 0 0 0 0 15 H 1 3 2 4 4 4 3 2 3 0	0 0 0 0 0 0 0 0 2 2 2B 0 0 0 0 1 0 0 0 1 0 0 0 0 0 0 0 0 0 0	0 0 0 0 0 0 0 2 3B 0 0 0 0 0 0	0 0 0 0 0 0 0 0 0 0 0 1 0 0 0 0 0 0 0 0	1 1 0 0 0 1 0 0 12 RBI 1 1 2 3 1 1 0 0	0 0 0 2 0 0 1 5 BB 0 0 1 2 0 1 2	HBP, SF Other

New York Highlanders Hal Chase Birdie Cree Harry Wolter Otis Johnson Johnny Priest Charlie Hemphill Mike FitzGerald Cozy Dolan Bert Daniels Earle Gardner Stubby Magner Jeff Sweeney Roxy Roach Total	Avg 1.000 1.000 .333 .333 .300 .250 .213 .000 .000 .000	AB 2 1 6 3 3 10 4 13 1 1 1 7 53	H 2 1 2 1 1 3 3 1 3 0 0 0 0 0 0 0 1 4	2B 1 0 0 0 0 0 0 0 0 0 0 0 0 0	3B 0 0 1 1 0 0 0 0 0 0 0 0 0 0 0 0 0	HR 0 0 1 0 0 0 0 0 0 0 0 0 0 0 0 1 1 0	RBI 2 0 1 0 0 0 3 0 0 0 0 0 0 8	BB 0 0 0 0 0 5 0 1 0 0 0 0 0 0 0 0 0 0 0 0 0	Other
Detroit Tigers Ty Cobb Guy Tutweiler Bill Schaller Davy Jones George Moriarity Joe Casey Delos Drake Charlie O'Leary Boss Schmidt Del Gainer Chick Lathers	Avg 1.000 1.000 .375 .333 .000 .000 .000 .000	AB 1 1 8 6 1 2 2 3 3 6	H 1 1 3 2 0 0 0 0 0 0	2B 0 0 0 0 0 0 0 0 0 0	3B 0 0 0 0 0 0 0 0 0	HR 0 0 0 0 0 0 0 0 0	RBI 0 0 2 0 0 0 0 0 0	BB 0 0 0 0 0 0 0 0 1 0 2	Other HBP
<u>Chick Lathers</u> Total	<u>.000</u> .179	<u>6</u> 39	<u>0</u> 7	<u>0</u> 0	<u>0</u> 0	<u>0</u> 0	<u>1</u> 3	<u>1</u> 3	2 HBP
Washington Senators Jack Lelivelt Kid Elberfeld Tilly Walker Jack Somerlott John Henry Tom Long Germany Schaefer Doc Gessler Eddie Ainsmith Bill Cunningham Walter Miller Total	Avg 1.000 .667 .333 .076 .000 .000 .000 .000 .000 .000 .000	AB 3 12 13 1 1 1 2 3 5 10 54	H 3 2 4 1 0 0 0 0 0 0 0 0 0 0	2B 0 0 0 0 0 0 0 0 0 0 0 0	3B 0 0 0 0 0 0 0 0 0 0 0	HR 0 0 0 0 0 0 0 0 0 0 0 0 0 0 0 0 0 0 0	RBI 1 0 4 0 0 0 0 0 0 0 0 5	BB 0 0 1 1 0 1 1 0 0 0 0 3	Other
St. Louis Browns Pete Compton Hap Myers-a,t Bobby Wallace Ed Hallinan Dave Rowan Jack Black Paul Krichell Jim Murray Nemo Stephens Dode Criss Paul Meloan-a Frank LaPorte Al Schweitzer John (Nig) Clarke Total	Avg 1.000 1.000 1.000 .667 .556 .500 .429 .250 .200 .222 .000 .000 .000	AB 1 1 3 3 9 2 7 4 20 9 2 4 6 72	H 1 1 2 2 5 1 3 1 4 2 0 0 0	2B 1 1 0 0 1 0 3 0 0 0 0 0 0 0 0 0 0 0 0 0	3B 0 0 0 0 0 0 0 0 0 0 0 0 0 0 0 0 0 0 0	HR 0 0 0 0 0 0 0 0 0 0 0 0 0	RBI 0 1 0 0 2 1 0 0 1 4 2 0 0 0 0 1 4 2 0 0 0 1	BB 1 0 0 0 0 0 0 1 0 0 0 0 0 0 0 0 0 0 0 0 0	Other Sac Sac

Pinch hitters, two or more teams

Hap Myers Boston AL St. Louis AL Total	Avg .000 <u>1.000</u> .176	AB 5 <u>1</u> 6	H 0 <u>1</u> 1	2B 0 <u>1</u> 1	3B 0 <u>0</u> 0	HR 0 <u>0</u> 0	RBI 0 <u>1</u> 1	BB 0 <u>0</u> 0	Other
Bunny Madden	Avg	AB	Н	2B	3B	HR	RBI	BB	Other
Boston AL Philadelphia NL	.000	2	0	0	0	0	0	0	GIDP
Total	<u>.333</u> .200	<u>3</u> 5	<u>1</u> 1	$\frac{0}{0}$	<u>0</u> 0	<u>0</u> 0	<u>2</u> 2	<u>0</u> 0	GIDP

1911 American League Batting Highlights

Cv	zcl	le
u	/ CJ	ıe

<u>Date</u>	<u>Batter</u>	<u>Opponent</u>	<u>Description</u>
Sept 4	Joe Jackson, Cleve	Det	4-5, 2R HR, RBI triple, 2b, single

Two home runs in one game (pitchers noted in italics)

June 8	Duffy Lewis, Bos	Cleve	3R HR, 2R HR, both off Spec Harness, 5 RBI
June 29	Delos Drake, Det	StL	3R HR, 2R HR, one off Red Nelson, one off Dode Criss
July 9	Tris Speaker, Bos	StL	2R HR, solo HR, both off Barney Pelty
Sept 13	Harry Wolter, NY	Det	3R HR, 2R HR, 5 RBI
Sept 16	Joe Wood, Bos	Phila	Two solo HRs in 3-2 win over Jack Coombs

Five or more RBI in one game (pitchers in italics)

Tive of in	ore Kbi in one game (p	nichers in itu	iicsj	
<u>Date</u>	<u>Batter</u>	<u>Opponent</u>	<u>RBI</u>	<u>Description</u>
Apr 17	Lee Tannehill, CWS	StL	5	3R triple, RBI single, SF, 2b BB, run
Apr 22	Rip Williams, Bos	StL	5	3R triple, RBI single, HBP w bases loaded
Apr 24	Sam Crawford, Det	NY	5	2R HR, 2R double, SF, 2 BB (1 int)
May 10	Duffy Lewis, Bos	Wash	8	GS HR, 3R double, RBI single in 17-4 win
May 13	Duffy Lewis, Bos	Cleve	5	Two 2R doubles, RBI single in 12-0 win
May 27	Larry Gardner, Bos	NY	5	4-5, 2R single, 3 RBI singles in 11-2 win
May 28	Sam Crawford, Det	StL	7	4-5, 3R HR, 2R single, two RBI singles in 12-11 loss
June 8	Duffy Lewis, Bos	Cleve	5	3R HR, 2R HR, both off Spec Harkness
June 9	Frank LaPorte, StL	Bos	5	3R double, 2R double in 13-12 loss
June 10	Steve Yerkes, Bos	StL	6	3R triple, 2R single, RBI single in 12-11 loss
June 15	Clyde Engle, Bos	Phila	5	4-6, 3R double, 2 run double, two singles
June 15	George Moriarity, Det	Chi	5	4-5, 3R HR, RBI 2b, RBI single
June 29	Delos Drake, Det	StL	5	3R HR, 2R HR, one off Red Nelson, one off Dode Criss
July 20	Tilly Walker, Wash	Cleve	5	3R triple, RBI single, SF
July 24	Tilly Walker, Wash	StL	5	4-6, 3R HR, 2 run single, 3 runs
July 30	Sam Crawford, Det	StL	5	4-5, 2R 2b, RBI single, RBI single, ground out RBI
Sept 1	Sam Crawford, Det	Cleve	6	3-5, 2R HR, two 2R triples
Sept 11	Bridie Cree, NY	Det	5	2-5, 3R HR, 2R triple
Sept 13	Harry Wolter, NY	Det	5	2-4, 3R HR, 2R HR

Grand slam home runs

<u>Date</u>	<u>Batter</u>	Opposing pitcher
June 10	Paul Meloan, StL	Marty McHale, Bos
July 15	Del Gainer, Det	Jim Scott, Chi

Back-to-back home runs

<u>Date</u>	<u>Batters</u>	Opposing pitcher D	<u>escription</u>
Apr 13	Ty Cobb, Sam Crawford	Jack Powell, StL	Solo home runs in 8-5 win
Aug 13	Ty Cobb, Sam Crawford	Hippo Vaughn, NY	Solo home runs in 5-4 loss

Leadoff home runs

<u>Date</u>	<u>Batter</u>	Opposing pitcher
Apr 21	Jack Graney, Cleve	Ed Karger, Bos
June 8	Nixey Callahan, Chi	Lew Brockett, NY
June 10	Clyde Milan, Wash	Jesse Baker, Chi
June 28	Jack Graney, Cleve	Jesse Baker, Chi
Aug 31	Bris Lord, Phila	Carl Cashion, Wash

Pinch hit home runs

<u>Date</u>	<u>Batter</u>	Opposing pitcher	<u>Description</u>
May 7	Dode Criss, Bos	Judge Works, Det	3R HR in 8th in 10-5 win
May 12	Bris Lord, Phila	Jack Powell, StL	3R HR in six-run 6th inning in 8-7 loss
June 17	Harry Wolter, NY	Walter Johnson, Wash	Solo HR in 11th won game 2-1
July 23	Dode Criss, StL	Walter Johnson, Wash	2R HR in 3-2 loss
Aug 9	Joe Riggert, Bos	Hi West, Cleve	3R HR in 9-8, 12 inn loss
Aug 12	Charlie Mullen, Chi	Buck Becker, Wash	Solo HR in bottom of 12th won game 6-5

Notable performances, team Date Team Oppor

<u>Date</u>	<u>Team</u>	<u>Opponent</u>	Description
Apr 22	Boston	StL	22 hits, in 14-5 win, 8 runs in 6th inning
Apr 26	Philadelphia	StL	21 hits in 15-1 win
Apr 28	Cleveland	Wash	18 singles, 1 double in 9-0 win
May 3	Philadelphia	Det	23 hits in 19-3 win, 11 runs in 6 th inning
May 8	Detroit	Cleve	23 hits in 17-7 win
May 10	Cleveland	Det	22 hits, nine extra base hits in 15-3 win
May 16	Detroit	NY	21 hits in 17-1 win; 9 runs in 8th inning
May 19	Washington	NY	20 hits , all singles, in 12-6 win
May 24	Washington	StL	Nine runs in 2 nd inning in 13-1 win
May 30	Cleveland	Chi	20 hits in 12-11, 10 inn loss
May 30	Detroit	StL	23 hits in 14-3 win; 18 singles
June 3	Boston	Wash	21 hits in 10-8 win; scored 10 runs in final two innings
June 10	New York	Det	24 hits in 17-3 win; nine runs in 8th inning
June 16	New York	Wash	Seven doubles in 12-10 loss
June 16	Detroit	Chi	21 hits (20 singles) in 10-3 win
June 21	New York	StL	20-7 win , 21 hits
July 12	Chicago	Wash	6 sacrifices in 4-3 win
July 12	Detroit	NY	20 hits in 13-1 win; Sam Crawford reach 100 RBIs
July 18	Cleveland	Wash	21-0 win, 30 hits
July 20	Cleveland	Wash	24 hits in 18-8 win; Birmingham 5-5
July 21	St. Louis	NY	22 hits in 13-12 win
July 24	Washington	StL	23 hits in 17-1 win; Tom Hughes allowed only three hits
July 25	Detroit	Phila	20 hits in 12-7 win; four doubles, 16 singles
July 30	Chicago	Cleve	22 hits in 10-6 win
Aug 31	New York	Bos	Eight extra base hits in 14-3 win; 2 HR, 2 triples, 4 doubles
Sept 9	Detroit	Wash	20 hits in 12-4 win
Sept 14	Detroit	NY	23 hits in 15-11 win; 11 runs in 6th inning
Sept 22	Cleveland	Wash	21 hits in 9-8 win, included HR by P Spec Harkness

Five or more hits in one game

Date	Batter	Opponent	Description
Apr 13	Eddie Collins, Phila	Wash	5-5, 2b, four singles, 3 runs 2 RBI
May 3	Danny Murphy, Phila	Det	5-6, 2b, four singles, 4 RBI, 3 runs
May 6	Stuffy McInnis, Phila	Wash	5-5, fives singles, run, GWBI in 8-7 win
-	=	NY	=
May 7	Harry Hooper, Bos		6-6 , 2b, five singles, 2 RBI, run, GWRBI
May 14	Doc Gessler, Wash	Chi	5-6, 3b, four singles, 2 RBI, run
May 16	Ty Cobb, Det	NY	5-6, 2R triple, four singles, 2 SB, 5 RBI, 3 runs
May 21	Frank LaPorte, StL	NY	5-5, 3b, four singles, 3 RBI, run in 8-7 loss
May 23	Oscar Stanage, Det	Bos	5-5, 3b, 2b, three singles, RBI, 3 runs in 12-4 win
May 27	Harry Hooper, Bos	NY	5-5, RBI triple, four singles, 2 runs in 11-2 win
May 30	Napoleon Lajoie, Cleve	Chi	5-6, 2R HR, four singles, SB, 2 RBI, run in 12-11 10 inn loss
May 30	Jim Delahanty, Det	StL	5-6, 2R double, four singles, 3 RBI, 2 runs in 14-3 win
June 10	Germany Schaefer, Wash	Chi	5-6, five singles, 2 SB, 2RBI, run in 5-4, 11 inn win
June 15	Sam Crawford, Det	Chi	5-5, five singles, 3 runs in 12-3 win
June 16	Birdie Cree, NY	Wash	5-5, 3b, 2b, three singles, 3 RBI, 2 runs in 12-10 win
June 17	Ty Cobb, Det	Chi	5-5, five singles, 3 RBI
June 21	Jack Black, StL	NY	5-5 five singles, BB, 2 RBI, 2 runs in 20-11 loss
June 23	Clyde Engle, Bos	Chi	5-5, five singles, 2 runs
July 3	Ping Bodie, Chi	StL	5-5, two 2b, three singles, RBI, 4 runs
July 4	Clyde Milan, Wash	Bos	5-6,2b, four singles, 2 RBI, 2 runs in 12-8, 10 inn win
July 17	Stuffy McInnis, Phila	Bos	5-5, 2b, four singles, 2 RBI, 3 runs in 7-0 win
July 18	George Stovall, Cleve	Wash	5-6, 2b, four singles 3 RBI, 4 runs in 21-0 win
July 20	Joe Birmingham, Cleve	Wash	5-5, two 2b, three singles, 4 runs
July 21	Jimmy Austin, StL	NY	5-6, 2b, four singles, RBI, 2 runs
July 24	Doc Gessler, Wash	Stl	6-6 , six singles 2 RBI, 3 runs
Sept 7	Delos Drake, Det	Wash	5-6, solo HR, four singles, 3 RBI, 2 runs
Sept 14	Ty Cobb, Det	NY	5-7, 2R triple, 2b, three singles, 2 SB, 3 RBI, 3 runs
Sept 27	Clyde Engle, Bos	Chi	5-5, five singles, run
Sept 27	diyac Biigic, bos	GIII	5 5, 11ve 3111g1e3, 1 till

Notable individual batter performances (pitchers noted in italics)

Notable indi	Notable individual batter performances (pitchers noted in italics)								
<u>Date</u>	<u>Batter</u>	<u>Opponent</u>	<u>Description</u>						
Apr 14	Eddie Collins, Phila	Wash	4-5, four singles, run						
Apr 15	Dixie Walker, Wash	Bos	Stole home on botched sacrifice						
Apr 16	Ty Cobb, Det	Cleve	4-6, four singles, 3 runs, 2 SB, RBI						
Apr 16	Sam Crawford, Det	Cleve	4-6, 3R HR, RBI double, 2 runs						
Apr 17	Sam Crawford, Det	Cleve	4-5, 2b, three singles, 2 runs, 2 RBI						
Apr 17	Harry Lord, CWS	StL	4-5, four singles, 3 runs, BB						
Apr 20	Steve Yerkes, Bos	Cleve	3-3, 4 RBI, HBP, BB						
Apr 21	Eddie Collins, Phila	StL	4-4, two 2b, RBI, BB, SB, 2 runs						
Apr 21	Doc Gessler, Wash	Det	4-5, 3b, 2 RBI, 2 runs						
Apr 22	Harry Hooper, Bos	StL	4-5, 2b, three singles, RBI, 2 runs						
Apr 22	Duffy Lewis, Bos	StL	4-5, 2b, three singles, RBI, 3 runs						
Apr 22	Les Nunamaker, Bos	StL	4-5, four singles, 3 RBI, run						
Apr 23	Clyde Milan, Wash	Chi	4-5, solo HR, 2b, 2 RBI, 2 runs, SB						
Apr 23	Terry Turner, Cleve	Phila	Stole home on botched sacrifice						
Apr 24	Donie Bush, Det	NY	4-6, four singles, RBI, 2 SB, 2 runs						
-	Willie Hogan, Phila	StL	4-6, 2b, three singles, RBI, 3 runs						
Apr 26									
Apr 26	Jack Coombs, Phila	StL	3-3, 3 runs, BB RBI						
Apr 28	Birdie Cree, NY	StL	4-5, 3b, three singles, RBI, 3 runs						
Apr 28	Jack Graney, Cleve	Wash	4-5, four singles, 4 RBI						
Apr 28	Joe Jackson, Cleve	Wash	4-4, four singles, BB						
Apr 28	Eddie Collins, Phila	Chi	4-5, 2b, three singles, 4 RBI						
Apr 29	Neal Ball, Cleve	Wash	4-5, 2b, three singles, SB 3 runs						
Apr 29	Steve Yerkes, Bos	Det	4-5, four singles, 2 runs						
Apr 30	Ty Cobb, Det	Bos	Stole home on botched hit & run						
May 2	Cy Morgan, Phila	Det	3-4, 2b, two singles						
May 2	Bris Lord, Phila	Det	4-5, four singles RBI, 3 SB, 2 runs						
May 2	Jim Delahanty, Det	Phila	4-4, 3b, three singles, BB, 2 RBI, run						
May 3	Eddie Collins, Phila	Detroit	4-5, four singles, BB, RBI, 2 runs						
May 3	Jack Lelivelt, Wash	St. Louis	4-5, four singles, RBI, run						
May 3	Dixie Walker, Wash	StL	4-5, four singles, 3 RBI, run						
May 6	Roy Hartzell, NY	Bos	4-4, 2b, three singles, BB, RBI, 2 runs						
May 6	Earle Gardner, NY	Bos	4-5, four singles, RBI, 2 runs						
May 7	Shano Collins, Chi	Cleve	4-4, 2b, three singles, HBP, RBI, run						
May 8	Jim Delahanty, Det	Cleve	4-6, 2b, 3b, two singles, 3 RBI, 3 runs						
May 8	Delos Drake, Det	Cleve	4-5, 2R single, two RBI singles, 4 RBI, 3 runs						
May 9	Harry Hooper, Bos	Wash	4-5, four singles, 2 SB, 2 runs						
May 10	Napoleon Lajoie, Cleve	Det	4-5, 2R HR, three singles, 3 RBI, BB, 2 runs						
May 10	Syd Smith, Cleve	Det	4-5, Three 2b, single RBI, run						
May 10	Cy Falkenberg, Cleve	Det	4-5, Two 2b, two singles, 4 RBI 3 runs						
May 12	Tris Speaker, Boston	Cleve	4-4, 2b, three singles, 2 runs						
-	Tris Speaker, Boston	Cleve	4-5, four singles, BB, 2 RBI, 3 runs						
May 13	Duffy Lewis, Boston	Cleve	4-5, Two 2R doubles, RBI single, 5 RBI						
May 13									
May 13	Sam Crawford, Detroit	Wash	4-5, 2b, three singles, BB, 2 RBI, 2 runs						
May 13	Clyde Milan, Wash	Detr	4-5, 3R 2b, three singles, BB, 4 RBI, run						
May 14	Bert Daniels, NY	Det	4-5, four singles, SB, run						
May 14	Jack Knight, NY	Det	3 hit by pitch, BB						
May 15	Ping Bodie, Chi	Wash	4-5, 2R 3b, three singles, 3 RBI, 3 runs						
May 16	Sam Crawford, Detroit	NY	4-6, Two RBI triples, RBI single, 3 RBI, 2 runs						
May 19	Tilly Wallker, Wash	NY	4-5, four singles (inc. two 2R singles), 4 RBI						
May 19	Bob Groom, Wash	NY	4-5, four singles, run						
May 20	Germany Schaefer, Wash	NY	4-6, four singles, SB, 3 RBI, 2 runs						
May 21	Terry Turner, Cleve	Wash	4-4, Two 3b, 2b, single, RBI, run						
May 22	Birdie Cree, NY	StL	4-5, Two 2b, two singles, RBI, 2 runs						
May 23	Bert Daniels, NY	StL	4-5, four singles, 2 runs						
May 23	Joe Birmingham, Cleve	Wash	4-5, 2b, three singles, 2 RBI						
May 26	Birdie Cree, NY	Cleve	4-5, Two 3b, two singles, 2 RBI, 2 runs						
May 27	Larry Gardner, Bos	NY	4-5, four singles, 5 RBI						
May 28	Clyde Engle, Bos	NY	4-6, 3b, three singles, 2 RBI, run						
May 28	Earle Gardner, NY		4-5, four singles, RBI, run						
-	•		<u> </u>						

Notable individual batter performances (pitchers noted in italics)

	Notable individual batter performances (pitchers noted in italics)						
<u>Date</u>	Batter C	<u>Opponent</u>	<u>Description</u>				
May 28	Terry Turner, Cleve	Chi	4-7, Two RBI triples, two singles in 16 inn. win				
May 28	Sam Crawford, Det	StL	4-5, 3R HR, two 2R single, two RBI singles, 7 RBI				
May 30	George Stovall, Cleve	Chi	4-6, four singles, 2 RBI, 3 runs				
May 30	Tex Covington, Det	StL	4-5, four singles, 2 RBI, run				
June 1	Harry Wolter, NY	Phila	4-4 , triple, 2b, 3 RBI				
June 3	Tris Speaker, Bos	Wash	4-6, , four singles, 2 RBI, 2 runs				
June 3	Hal Chase, NY	Phila	4-5, two 2b, two singles, 2 RBI, 2 runs				
June 5	Ty Cobb, Det	Wash	4-4, 3b, three singles, SB, 2 RBI, run				
June 8	Amby McConnell, Chi	NY	4-5, 3b, 2 RBI, 2 runs				
June 9	Frank La Porte, StL	Bos	4-4, two 2b, HBP 5 RBI , 2 runs				
June 10	Harry Lord, Chi	Wash	4-5, 2b, three signles, 2 SB, RBI, run in 11 inn				
June 10	Clyde Milan, Wash	Chi	4-6, leadoff HR, 2b (GWRBI), two singles, 2 RBI, 2R				
June 10	Al Schweitzer, StL	Bos	3-6; stole 2 nd , 3 rd , home (on botched squeeze) in 12-11 win				
June 10	Billy Purtell, Bos	StL	4-6, 3R triple, three singles, 6 RBI, 3 runs in 12-11 loss				
June 10	Steve Yerkes, Bos	StL	4-6, four singles, RBI, run				
June 10	Jack Knight, NY	Det	4-6, 3b, 2b, two singles, 3 RBI, 3 runs				
June 10	Earle Gardner	Det	4-6, four singles, 3 RBI, run				
June 10	Sam Crawford, Det	NY	4-4, 2b, three singles, 2 RBI, run				
June 14	Jack Killalay, Det	Bos	3-5, three doubles, 4 RBI				
June 15	Clyde Engle, Bos	Phila	4-6, 3R double, 2 run double, two singles, 5 RBI				
June 15	Clyde Milan, Wash	NY	2-2, 2 BB, <i>4 stolen bases</i> , 4 runs in 7-1 win				
June 15	George Moriarity, Det	Chi	4-5, 3R HR, 2R 2b, two singles, 5 RBI in 12-3 win				
June 16	Danny Murphy, Phila	Bos	Stole home on botched squeeze				
June 16	Sam Crawford, Det	Chi	4-5, four singles 3 RBI, run				
June 16	Ty Cobb, Det	Chi	4-5, four singles, 4 RBI				
June 16	George Stovall, Cleve	StL	4-5, 3b, three singles, 2 SB, 2 RBI, run				
June 16	Dode Criss, StL	Cleve	4-5, 2b, three singles, RBI, run				
June 18	Ray Caldwell, NY	StL	4-5, four singles, SB, RBI				
June 20	Frank Baker, Phila	Chi	4-8, HR, 2b, two singles, 2 RBI, run in 6-5, 17 inn loss				
June 20	Stuffy McInnis, Phila	Chi	4-7, 3b, three singles, SB, RBI, run in 6-5, 17 inn loss				
June 21	Mike Fitzgerald, NY	StL	4-5, four singles, 2BB, 4 RBI, 2 runs in 20-11 win				
June 21	Ty Cobb, Det	Bos	Stole home to win game 7-6 with two out in bottom of 9th				
June 21	Larry Gardner, Bos	Det	Stole home on botched squeeze in 7-6 loss				
June 21	Bris Lord, Phila	Chi	4-6, four singles, run				
June 21	Eddie Collins, Phila	Chi	4-6, four singles, run				
June 22	Birdie Cree, NY	Cleve	4-5, 2b three singles, 3 RBIs, run				
June 23	Ed Sweeney, NYT	Cleve	4-5, four singles, 2 RBI, 2 runs				
June 25	Birdie Cree, NY	Cleve	4-5, 2b, three singles 4 SB, 2 RBI, run, GWRBI in 5-4 win				
July 2	Burt Shotton, StL	Chi	4-5, 2b, three singles, 2 runs				
July 2	Harry Hooper, Bos	Wash	4-5, four singles, BB, 4 RBI, 2 runs				
	Tris Speaker, Bos	Wash	4-5, HR, 2b, two singles, BB, 2 RBI, 2 runs				
July 2 July 3	Frank LaPorte, StL	Chi	4-6, 2b, three singles, RBI, run				
July 3	Roy Mitchell, StL	Chi	4-4, 3R HR, three singles, BB, 4 RBI, 2 runs in 10-9 loss				
			Stole home on botched sacrifice				
July 6	Gabby Street, Wash Danny Murphy, Phila	Det					
July 7	Tris Speaker, Bos	StL	4-4, four singles, BB, SB, 2 RBI, 3 runs in 13-0 win 4-6, 2b, three singles, SB, RB, 3 runs				
July 11		StL	4-5, four singles, run				
July 16	Eddie Ainsmith, Wash Walter Blair, NY	NY C+I					
July 19	·	StL	4-4, two 2b, two singles, run				
July 19	Bris Lord, Phila	Chi	4-5,2b, three singles 3 runs				
July 20	Charles Hemphill, NY	StL	4-5, four singles, 2 RBI, 2 runs				
July 20	Duffy Lewis, Bos	Det	4-6, 2b, three singles, RBI				
July 21	Duffy Lewis, Bos	Det	4-5, 3R HR, 2b, two singles, 4 RBI, run				
July 21	Birdie Cree, NY	StL	4-5, 2R triple, three singles, 2 runs				
July 20	Napoleon Lajoie, Cleve	Wash	4-6, four singles, SB, 2 RBI, run				
July 22	Clyde Engle, Bos	Chi	4-5, 3b, three singles, BB, RBI, 2 runs				
July 23	Charles Hemphill, NY	Cleve	4-5, four singles, BB, SB, RBI, run				
July 24	Tilly Walker, Washq	StL	4-6, 3R HR, 2 run single, 3 runs				
July 25	Joe Jackson, Cleve	NY	4-4, 2b, three singles, BB, RBI, 3 runs				
July 25	Joe Birmingham, Cleve	NY	4-5, 2b, three singles, 2 RBI, 2 runs				

 $Notable\ individual\ batter\ performances\ (pitchers\ noted\ in\ italics)$

Date	Batter	Opponent	<u>Description</u>
July 25	Sam Crawford, Det	Phila	4-5, four singles, 4RBI, run
July 25	Del Gainer, Det	Phila	4-6, 2b, 2 RBI
July 29	Willie Hogan StL	Det	4-5, four singles, RBI, run
July 29	Sam Crawford, Det	StL	4-6, foursingles, 4 RBI, 2 runs
July 30	Sam Crawford, Det	StL	4-5, two 2b, two singles, IBB, 5 RBI
July 30	Rollie Zeider, Chi	Cleve	4-5, solo HR, three singles, 2 runs
July 30	Ty Cobb, Det	StL	4-6, two 2b, two singles, 3SB, RBI, 4 runs
Aug 1	Jack Lapp, Phila	NY	4-4, 2b, three singles, 2 BB, 3 runs
Aug 2	Joe Riggert, Bos	Wash	4-5, 3b, three singles, RBI, run
Aug 2	Ivy Olson, Cleve	Det	4-5, 2b, three singles, 3 RBI, run
Aug 4	Bill Lindsay, Cleve	Det	4-5, 3R 3b, three singles, BB, 3 runs
Aug 7	Ty Cobb, Det	Wash	4-4, three 2b, single, RBI, 3 runs
Aug 8	Joe Jackson, Cleve	Bos	4-4, 3R HR, three singles, 4 RBI
Aug 12	Les Nunamaker, Bos	StL	4-5, four singles, run
Aug 13	Sam Crawford, Det	NY	4-4, 2b, three singles, IBB, RBI, 2 runs
Aug 15	Napoleon Lajoie, Cleve	StL	4-5, four singles, SB, 3 runs
Aug 18	Rube Oldring, Phila	Bos	4-6, 3b, three singles, 2 RBI, run
Aug 18	Roy Hartzell, NY	Wash	4-5, 2b, three singles, SB, 4 RBI 2 runs
Aug 18	Joe Birmingham, Cleve	StL	4-6, four singles, SB, RBI
Aug 18	George Stovall, Cleve	StL	4-6, 3b, 2b, two singles, 2RBI, run
Aug 20	Danny Murphy, Phila	Chi	4-5, four singles, 3 RBI, run
Aug 21	Steve Yerkes, Bos	Det	4-5, 3b, three singles, BB, 2 RBI, run
Aug 22	George Stovall, Cleve	Wash	4-5, 3R HR, three singles, HBP, 2 runs
Aug 22	Bris Lord, Phila	Chi	2b, three singles, 2 RBI
Aug 26	Jim Delahanty, Det	Phila	4-5, 2b, three singles, 3 RBI, 2 runs
Aug 26	Willie Hogan, StL	Wash	4-5, Solo HR, 3b, two singles, 2 RBI
Aug 27	Bill Cunningham, Wash	StL	Stole home on botched sacrifice
Aug 29	Ray Caldwell, NY	Bos	4-5, two doubles, 2 singles, BB, RBI, 3 runs (as LF)
Aug 29	Doc Gessler, Wash	Phila	Single, 4 BB, SB, 2 runs in 13-8 win
Aug 29	Harry Lord, Chi	Cleve	4-4, 3b, SB, three singles
Sept 1	Ty Cobb, Det	Cleve	4-5, four singles, 2 RBI, 3 runs
Sept 3	Ted Easterly, Cleve	Det	4-4, 2b, RBI, single
Sept 4	Harry Davis, Phila	NY	4-5, four singles, RBI, single
Sept 9	Paddy Baumann, Det	Wash	4-5, 3R HR, 3b, two singles, 4 RBI, 3 runs
Sept 14	Squanto Wilson, Det	NY	4-5, four singles, 3 RBI, 2 runs
Sept 21	Shano Collins, Chi	Phila	4-5, 3b, three singles, RBI, 2 runs
Sept 27	Joe Jackson, Chi	NY	4-5, four singles, SB, RBI

1911 American League pitcher home runs



Joe Wood not only won the Cy Young award for his pitching, but his six home runs tied him for tenth place in the American League.

Altogether, American League pitchers hit 14 home runs in the 1911 AL replay. Wood's six home runs comprised nearly half (42%) of that total.

Two home runs by AL pitchers were game-winners. On August 6, Cleveland's Vean Gregg hit a two-run homer off Joe Wood that gave the Naps a 4-3 lead, which Cleveland preserved for a 5-3 win over Boston.

Philadelphia's Jack Coombs hit a three-run homer off Detroit's Ed Lafitte in the eighth inning of a 9-7 on September 26, in Coombs final start of the season.

<u>Date</u>	<u>Batter</u>	Opposing pitcher	<u>Details</u>
Apr 16	Ed Lafitte, Det	Fritz Blanding, Cleve	Solo HR in 7th inning in 10-3 win
Apr 16	Walter Johnson, Wash	Ed Karger, Bos	Solo HR in 3 rd inning in 5-2 loss
Apr 25	Joe Wood, Bos	Lefty Russell, Phila	2R HR in 2 nd inning in 10-6 win
June 8	Irv Young, Chi	Lew Brockett, NY	3R HR in 3 rd inning in 13-0 win
June 12	Ed Karger, Bos	Roy Mitchell, StL	2R HR in 7 th inning in 7-4 win
June 16	Spec Harkness, Cleve	Junior Lake, StL	2R HR in 8th inning in 8-7 win
June 28	Joe Wood, Bos	Ray Fisher, NY	Solo HR in 8th inning in 6-2 loss (2nd HR)
July 11	Ed Willet, Det	Jack Warhop, NY	3R HR, also 2R 2b, 4 RBIs in 9-3 win
July 15	Joe Wood, Bos	Eddie Plank, Phila	Solo HR in 7th inning in 3-1 win (3rd HR)
July 19	Joe Wood, Bos	Judge Works, Det	Solo HR in 8th inning in 5-4, 10 inn win (4th HR)
Aug 6	Vean Gregg, Cleve	Joe Wood, Bos	2R HR (GWRBI) in 7th inning in 5-3 win
Sept 9	Jack Lively, Det	Buck Becker, Wash	3R HR, 3-5 in 12-4 win
Sept 16	Joe Wood, Bos	Jack Coombs, Phila	Solo HRs in 5th, 7th innings in 3-2 win, (5, 6th HRs)
Sept 26	Jack Coombs, Phila	Ed Lafitte, Det	3R HR (GWRBI) in 8th inning in 9-7 win

1911 American League Batting Notes

Season Ty Cobb dominates American League batting stats

Detroit's Ty Cobb, the AL MVP, was the dominant hitter in the American League, leading the AL in batting (.427), slugging (.621), runs scored (152), base hits (267) and extra base hits (80, including 46 doubles, 26 triples, 8 home runs). He was runner up in stolen bases (67) and on-base percentage (.468). Some of the highlights of Cobb's extraordinary year:

Apr 15-17	7-15 in a three game series against Cleveland.
Apr 22-May 6	14 game hitting streak.
Apr 30	Stole home in the first inning in an 8-5 loss to Boston, finished April hitting .411.
May 16-17	Eight straight hits, including 5-6, 5 RBI, 2 SB in 17-1 win over New York.
June 16-18	Eleven straight hits over a three-game period. Cobb went 4-5 in a 10-3 win over Chicago, then
	went 5-5 game as the Tigers lost to the White Sox 5-4. Against Boston, on June 18, Cobb tripled
	his first time up and singled in his second at-bat, giving him 11 consecutive hits.
June 21	Tripled, hit a two-run home run and stole home with two out in the ninth to lift the Tigers to a 7-
	6 win over the Red Sox.
Aug 6-9	10-15, .667 with 7 RBI, including a two-run HR, in a four-game series sweep over Washington.
Aug 15-18	8-16, .500 in a four-game series split against Chicago. Included 2 doubles, 2 triples, 3 RBI.
Sept 14	5-7, double, triple, 3 RBI, 3 runs, 2 SB in 15-11 win over St. Louis.

Season Athletics RF Danny Murphy shines all season long

A's RF **Danny Murphy** was the leader of the Philadelphia offense. Murphy hit .364 and had several outstanding games. On June 16, in a 4-1 win over Boston, Murphy walked, stole second and third, and then stole home when Ira Thomas botched a squeeze play. On June 30, he singled Eddie Collins home in the bottom of the ninth to beat Washington 6-5. On Sept. 11, Murphy hit his eighth home run of the season in the bottom of the 12th, off Vean Gregg, to lift the A's to a 2-1 win. Only the exceptional performance of Detroit's Sam Crawford kept Murphy off the 1911 AL All-Star team.

Season Tigers Sam Crawford drives in 157 runs

Detroit RF **Sam Crawford**, batting behind Cobb, drove home an extraordinary 157 runs in the 1911 replay. Crawford never slumped, starting out .477 and driving in 19 runs in Detroit's first dozen games.

By May 13, Crawford's RBI total was 40 in Detroit's first thirty contests, while hitting at a .438 clip. He reached the 50 RBI mark by May 20 and by June 11 had reached 75 RBIs. After a 3-3, 3 RBI performance in a win over New York on July 12, Crawford attained the 100 RBI mark. On July 29, he drove in four runs against St. Louis and next day drove in five more runs against the Browns. By August 9, his RBI total had reached 126. On September 1, Crawford drove in six runs in a win over Cleveland.

Season Detroit's Jim Delahanty generates 132 RBI

Detroit 1b **Jim Delahanty** took advantage of batting behind both Cobb and Crawford. Like Crawford, he got off to a fast start, going 51-121, .421 in his first 30 games, reaching the 50 RBI mark in Detroit's 51st game. Delahanty hit the century mark on August 15 and wound up second in the American League with 132 RBIs.

Individual highlights

Apr 12-May 3 Philadelphia 2b **Eddie Collins** went 45-88, .511 for the first 21 games of the season getting the A's off to a 15-6 start. Included in the hitting spree was a 15-game hitting streak that ended on May, when Washington's Walter Johnson blanked Philadelphia 2-0. On May 13, Collins was injured sliding into second base and was out for nine games. After his return, he was never quite the same, but still hit a robust .334 for the season. Apr 27-May 2

May 1, July 23 Part-time St. Louis 1b **Dode Criss** hit two home runs in the replay, both of them pinch-hit home runs. On May 1, Criss hit a three-run pinch-hit home run off Detroit's Judge Works in a 10-5 win. On July 23, Criss struck again, hitting an 8th inning two-run pinch-hit shot off Washington's Walter Johnson, but Johnson held on to defeat the Browns by a 3-2 score.



ashington

May 7-13 Boston leadoff man RF **Harry Hooper** had a remarkable seven-game stretch, going 24-34, .706, with a home run, 6 RBI and 3 SB. A detailed breakout of Hooper's incredible week:

Dode Criss,	StL

May 7	6-6, five singles and game-winning RBI double in 9th to
beat New York 8-7	
May 8	3-4, RBI double in 3-2 loss to Washington
May 9	4-5, singled in ninth, stole two bases and scored winning run in 4-3 v. Wa
May 10	3-6, RBI, three runs in 17-4 win over Washington

May 12 2-5, two runs, RBI in 14-0 win over the Naps May 13 2-4, two runs, RBI, BB in 12-0 win at Cleveland

May 11

May 11-14 Washington's **Doc Gessler** reached base 11 straight times in a three-game series against Detroit. On May 11, Gessler singled twice, driving in three runs, and walked twice. The next day, he singled, walked twice and was hit twice by pitches thrown by Detroit's Ed Lafitte. He then singled and doubled his first two times upon May 13, driving in four runs, before flying out to left and ending his on-base string at 11.

Gessler, who had hit in the two games preceding the Detroit series, remained hot on May 14, going 5-6 in a 16-2 route of Chicago, driving in two runs and hitting a triple. His hitting streak of 11 games ended on May 22, when he went 0-2, with three walks.

3-3, RBI triple and RBI single, BB, and two SB in 5-4 loss at Cleveland

- May 27-29 Two weeks after his first hot streak, Boston's **Harry Hooper** turned up the juice a second time, going 10-14, with 7 RBI as Boston won the first three games of a four-game series at New York.
- June 14-17 White Sox leadoff man **Marty McHale** went 9-18 to help the ChiSox split a four-game series with Detroit. McHale went 1-5 in the series opener, a 4-2 win, notched three hits in 12-3 loss on June 15, had three more hits in a 10-3 loss on June 16, then led the Pale Hose to a 9-4 win in the series finale, driving in four runs and walking twice.
- June 15-16 Detroit's **Sam Crawford** went 5-5 on June 15 in a 12-3 win over Chicago. Crawford had hits in his first three at-bats the next day, giving him eight consecutive hits, as the Tigers dumped the ChiSox by a 1-3 score.
- Jun 20-July 24 A's 3b **Frank Baker** hit five home runs in just over a month, including two in a four-game series against the Highlanders. Baker's HR on the bottom of the ninth on July 24 beat Detroit 9-8.
- July 9-11 Boston CF **Tris Speaker** hit three home runs in two games and then went 4-6 as Boston took two of three at St. Louis. Speaker hit a pair of home runs on July 9, but the Red Sox dropped a 5-3 decision to Barney Pelty. The next day, Speaker went 2-4 and homered off the Browns Jack Powell to give Joe Wood a tough 2-1 win. In Game Three, Speaker went 4-6, with a double, three runs, an RBI and a stolen base as Boston seized a ragged 15-9 win.
- July 19-24 Senators LF **Tilly Walker** drove in 13 runs in a five-game stretch, including a five-RBI performance in an 18-8 loss to Cleveland on July 20 and another five-RBI game, including a three-run home run on July 24 as the Senators thumped St. Louis 17-1.
- June 22, 25 New York LF **Birdie Cree** was the driving force behind a pair of wins as the Highlanders swept Cleveland in a four-game series. On June 22, Cree was 4-5, with a double and three RBI as the Highlanders won 9-2 behind Russ Ford. In the fourth game of the series, Cree was again 4-5, hitting a double, driving in two runs, and stealing four bases while scoring a run to spark a 5-4 win to complete the Highlander sweep
- June 26-30 Chicago 3b **Harry Lord** went 11-18, .611, and stole five bases, scoring six runs as the White Sox split a four-game series at home in Comiskey Park against Cleveland.
- June 27-30 St. Louis leadoff man **Burt Shotton** went 9-18, all singles as the Browns took three of four from the Tigers. Shotton scored twice in the series and stole three bases in the series win.

July 18-21 Detroit LF **Delos Drake** went 10-22, .455 as the Tigers split a fourgame series with Boston. Drake tripled, walked and scored twice as Detroit won the opener 10-1; went 3-4, with another triple and two more runs as the Tigers lost Game Two in 10 innings by a 5-4 score; went 2-5, with a double and BB in Game Three, won by Detroit 4-3 in 14 innings, and 2-5 in the finale, won 11-4 by the Red Sox.

Delos Drake, Detroit

In the same series, Boston's **Duffy Lewis** was 4-6, with a double and an RBI in the third game and 4-5, with a double and a three-run HR

in Game Four.

- July 14-17 The Naps **Joe Jackson** was 10-17, .588, including a homer in a four-game series split with St. Louis. Jackson drove in four runs in the series opener and had three hits in the final two games.
- July 18-21 Cleveland's **Joe Birmingham** went 12-21, .571 to lead the Naps to three of four wins at Washington. Birmingham drove in eight runs in the series and was 5-5 in the third game. In the same series, Cleveland C **Syd Smith** went 9-14, .693, with seven RBI in the first three games.
- Aug 1-4 Little used Cleveland infielder **Bill Lindsay** led a four-game series sweep over the Tigers, going 12-19, .632, with six RBI against Detroit. Lindsay went 4-5 in the series final game, including a three-run home run and a walk.
- Sept 4 Cleveland's **Joe Jackson** hit for the cycle in an 8-7 win over Detroit. Jackson's double in the ninth completed the cycle and he scored the game's winning run on a double by George Stovall.
- Sept 28 In Chicago's final game of the season, White Sox 3b **Harry Lord** hit a walk-off three-run HR off Boston's Casey Hageman, with one out in the ninth to lift Chicago to a come-from-behind 7-4 win over the Red Sox. Lord's home run evened the White Sox record at 77-77 and enabled them to tie for fourth place. Lord's homer saddled Hageman with the loss in Hageman's only appearance of the season.
- Boston backup C **Les Nunamaker** was ejected from a game twice in less than three weeks. On May 15, Nunamaker, while catching, was tossed after arguing about a ball four call that allowed the Browns Hap Myers to reach first base. Eighteen days later, on June 2, Nunamaker again was ejected, while batting, while arguing a called third strike thrown by Washington's Bob Groom.
- Philadelphia's **Stuffy McInnis** had two five-hit games. On May 6, McInnis hit five singles and drove in the winning run in the ninth inning in an 8-7 comeback win over Washington. On July 17, he hit a double, triple, and three singles and drove in two runs in a 7-0 win over Boston
- All Star Boston LF **Duffy Lewis** exploded for 8 RBI in a 17-4 win over Washington on May 10. Lewis hit a grand slam home run, three doubles and an RBI single to lead the Red Sox to the lopsided victory.

Lewis, who had four games with five or more RBI during the season, hit a three-run home run and a two-run home run off Cleveland's Spec Harkness in a 7-0 Boston win over the Naps on June 8.

- **Steve Yerkes**, Boston, the league's All-Star SS, had a great series June 9-12 as the Red Sox took three of four from St. Louis. Yerkes hit 12-19, .632, driving in seven runs. In the opener, a 13-12 Boston win, Yerkes three-run home run in the bottom of the eighth was the game-winning hit, concluding a stirring six-run rally.
- On June 10, Browns OF Al **Schweitzer**'s base-running exploits in the 12th inning gave St. Louis a 12-11 win over Boston. Schweitzer singled off Joe Wood to lead off the 12th. He stole second and third and when Bobby Wallace missed a sacrifice attempt, stole home as the Browns won a wild come-frombehind win. Earlier, in the same contest, Browns rf **Paul Meloan** hit a grand-slam home run off Boston starter Marty McHale.

Reserve infielder **Billy Purtell**, Boston, had a career day in the same contest, going 4-6, including a bases-loaded triple, and driving in six runs, but it was not enough to hold off the Browns.

• Boston's **Larry Gardner** drove in three runs without a hit on June 19 in a 6-1 Red Sox win over Detroit. Gardner hit a pair of sacrifice flies and squeezed home a run to account for his 3 RBI.

Billy Purtell, Boston

- Light-hitting St. Louis 1b **Jack Black** hit only .199 for the season, but his bat came alive on June 21, when he went 5-5, all singles, and drew a base on balls in a 20-11 Browns loss to New York.
- The Naps **Jack Graney** had two leadoff home runs during the season. Graney hit a leadoff shot off Boston's Ed Karger in a 6-2 Cleveland win. On June 28, Graney homered off Chicago's Jesse Baker to lead off the game in an 8-2 Naps victory.
- New York Highlander SS **Jack Knight** was hit by pitches three times and walked, all off Detroit's Judge Works, as New York beat Detroit 8-6.
- Players from both teams stole home in the same game on June 21. Boston's **Larry Gardner** stole home on a botched squeeze and Detroit's **Ty Cobb** won the game in the bottom the ninth as Detroit eked out a 7-6 win over the Red Sox.
- Philadelphia's **Jack Coombs** not only pitched at an All-Star level, he also swung a mean bat. Coombs hit .357 (45-136) with a .406 OBP and .452 slugging percentage. Coombs drove in seven runs, hit seven doubles and, in his final game of the regular season, hit a three-run home run off Detroit's Judge Works.

Cobb September hitting spree outpaces teammate Sam Crawford for 1911 AL batting title

Detroit's hard-hitting duo of Ty Cobb and Sam Crawford waged a spirited battle for the '11 batting championship. Crawford looked like he could win the Triple Crown as late as September 10, but Cobb passed him in the final two weeks of the season to win the batting title. Cobb hit a spectacular 50-106, .471 from August 27 through the end of the season while Crawford went 36-96, .375.

Crawford may have fallen short of the batting title, but he tied for the home run title with Boston's Duffy Lewis (12) and he far outdistanced teammate Jim Delahanty for the RBI lead with 157 RBIs to Delahanty's total of 132.

Batter	Aug 17	Aug 31	Sept 4	Sept 9	Sept 14	Sept 19	Sept 23	Final
Ty Cobb, Det	.417	.416	.418	.424	.430	.431	.435	.427
Sam Crawford, Det	.422	.422	.421	.423	.420	.420	.419	.414
Joe Jackson, Cleve	.382	.379	.386	.383	.378	.379	.377	.381
Duffy Lewis, Bos	.363	.363	.363	.364	.364	.367	.367	.368
Danny Murphy, Phila	.376	.380	.381	.377	.370	.365	.359	.364
Birdie Cree, NY	.349	.351	.352	.353	.350	.352	.352	.354
Harry Hooper, Bos	.355	.355	.359	.358	.355	.353	.352	.349

1911 American League Pitching Highlights

No hit ga	imes			
Date	<u>Pitcher</u>	<u>vs</u>	Sco	re
Apr 30	Cy Falkenberg, Cleve	Wash	2-0	
Aug 7	Jack Coombs, Phila	StL	1-0	
) a c i i d c c i i i i i i i i i i i i i i	502	- `	o no, 122 to outdust surney 1 erry, who allowed only o mile
One hit g	games			
Date	<u>Pitcher</u>	<u>vs</u>	Sco	re
Apr 28	George Kahler, Cleve	Wash	9-(
June 2	Jack Coombs, Phila	NY	1-(
Aug 10	Joe Wood, Bos	StL	3-(
Aug 10 Aug 17	Jack Warhop, NY	Wash	9-1	
Sept 16	Walter Johnson, Wash		2-(1
sept 10	waiter joinison, wasn	11 1	2-0	mai chase leadon shigle in seventii
Two hit	games			
Date	Pitcher	<u>vs</u>	Score	
Apr 21	Cy Morgan, Phila	StL	7-0	Frank LaPorte 2b, Bobby Wallace single
Apr 23	Barney Pelty, StL	Bos	1-0	Larry Gardner, Steve Yerkes singles
May 13	Jim Scott, Chi	NY	3-0	Birdie Cree 2b, Roy Harzell single
May 27	Eddie Cicotte, Bos	NY Ch:	11-2	Two singles; both runs scored via errors and walks
June 6	Ray Caldwell, NY	Chi	3-0	Amby McConnell and Jesse Baker singles
June 7	Cy Morgan, Phila	StL	1-0	Two hitter to beat Joe Lake, who only allowed four hits
July 1	Ed Walsh, Chi	StL	4-0	Dode Criss and Paul Meloan singles; won seventh in a row
July 1	Larry Pape, Bos	Wash	0-2	Lost to Walter Johnson 3-hitter on 2R HR by Gabby Street
July 8	Larry Pape, Bos	Cleve	7-0	Rebounded fr. July 1 loss, gave up two hits to Joe Jackson
July 10	Joe Wood, Bos	StL	2-1	Jimmy Austin 2b, run; Nig Clarke single
July 21	Doc White, Chi	Phila	3-1	Danny Murphy PH 3b in 9th broke up no hit bid, Lord RBI single
July 27	Jack Coombs, Phila	Wash	7-1	Germany Schaefer, Wid Conroy singles
Aug 16	Eddie Cicotte, Bos	Phila	4-1	Frank Baker single, Jack Barry double, only run was unearned
Aug 17	Larry Pape, Bos	Phila	4-0	Second straight Boston two-hit win over Athletics in two days
Aug 15	Walter Johnson, Wash	NY	1-2	Lost on as result of error; both runs unearned; lost to Russ Ford
Sept 23	Gene Krapp, Cleve	Wash	1-2	Took no-hitter into 8th, lost on Ray Morgan 2b, Street RBI single
Sept 28	Carl Cashion, Wash	StL	4-1	First two batters singled; allowed no hits rest of way
Three hi				
<u>Date</u>	<u>Pitcher</u>	<u>VS</u>	<u>Score</u>	
Apr 12	Ed Walsh, Chi	Cleve	3-0	Rollie Zeider, Billy Sullivan, Ping Bodies singles
Apr 14	Cy Morgan, Phila	Wash		Wid Conroy 2b, Doc Gessler, Tilly Walker singles
Apr 15	Chief Bender, Phila	NY	12-2	Jack Knight 2R HR, Hal Chase 2b, Earle Gardner single
Apr 25	Vean Gregg, Cleve	StL	9-0	Scattered singles by Austin, LaPorte, Danny Hoffman
Apr 29	Doc White, Chi	Phila	2-0	Harry Davis 3b, Eddie Collins 2b, Ira Thomas single
Apr 30	Jack Powell, StL	NY	2-1	Earle Gardner 2 singles, Hal Chase single
May 3	Russ Ford, NY	Cleve	4-0	Joe Jackson 2b, George Stovall, Earl Yingling singles
May 5	Walter Johnson, Wash	Phila	2-0	Beat Jack Coombs, who also threw three-hitter
May 5	Jack Coombs, Phila	Wash	0-2	Lost to Walter Johnson; 3 A's errors led to two unearned runs
May 9	Ed Walsh, Chi	StL	4-0	Nig Clarke two singles, Paul Meloan single
May 15	Gene Krapp, Cleve	Phila	6-1	Singles by Stuffy McInnis, Bris Lord, Rube Oldring
May 21	Cy Morgan, Phila	Chi	3-0	Patsy Dougherty 2b, Amby McConnell, Lee Tannehill singles
June 6	Jack Coombs, Phila	StL	5-1	Dave Rowan two hits, RBI, Paul Meloan single
June 14	Russ Ford, NY	NY	7-2	Improved to 9-3; Gessler 2b, single, Tilly Walker RBI double
June 21	Gene Krapp, Cleve	Wash	1-0	Beat Walter Johnson; gave up three singles
June 27	Gene Krapp, Cleve	Chi	2-3	Lost to Ed Walsh on Tannehill squeeze in bottom of ninth
June 29	George Kahler, Cleve	Chi	1-0(1	
July 1	Walter Johnson, Wash		2-0	Beat Larry Pape, who threw 2-hitter; won on Street 2R HR
July 5	Walter Johnson, Wash		6-1	Second straight low-hit win; Moriarity, Cobb with doubles
July 5 July 6	Joe Wood, Bos	Cleve	2-0	Terry Turner, Joe Birmingham doubles, Ivy Olson single
July 0 July 18	Vean Gregg, Cleve	Wash		Scattered three singles; second shutout in a row
July 18 July 20	Eddie Plank, Phila	Chi	4-0	Shano Collins 3b, P Frank Lange, Matty McIntyre singles
july 20	Lauie I Iank, Fillia	CIII	4-0	onano comino ou, i Frank Lange, Matty Memityre singles

Three hit a	ames, continued				
Date	Pitcher	V.C	Score		
July 24	Tom Hughes, Wash	<u>vs</u> StL	17-1	Carria	d no hittor into Oth, broken up by Pobby Wallace single
					d no-hitter into 8th; broken up by Bobby Wallace single
July 27	Barney Pelty, StL	Det	8-0		elahanty two singles, Oscar Stanage double
July 28	Ed Lafitte, Det	StL	3-1		arke double, Jack Powell, Jimmy Austin singles
July 28	Chief Bender, Phila	Wash			red singles by Clyde Milan, Kid Elberfeld, John Henry
Aug 1	Jack Coombs, Phila	NY	12-1		night RBI double, John Quinn double
Aug 2	Jim Scott, Chi	StL	8-0		n 3b, singles by Jimmy Austin, Nig Clarke
Aug 4	Doc White, Chi	StL	5-1		weitzer 2b, singles by Bobby Wallace, Nemo Stephens
Aug 7	Barney Pelty, StL	Phila	0-1		o Jack Coombs no-hitter; Eddie Collins RBI single in 3rd
Aug 15	Russ Ford, NY	Wash	2-1		Valter Johnson, who threw 2-hitter; gave up 3 singles
Aug 19	Joe Wood, Bos	Det	2-0		bb with two singles
Aug 22	Ed Walsh, Chi	Chi			ord triple, Eddie Collins and Jack Lapp doubles
Aug 22	Dnfrth, C. Morgan, Phi		5-0		rth fanned 10, gave 3 hits; Morgan pitched final inning
Aug 25	Bailey, R. Mitchell, StL		6-5		8 BB, HB, three hits in 7 innings; Mitchell won in relief
Aug 28	Joe Wood, Bos	NY	3-1		Cree HR, Hal Chase triple, Roy Hartzell single
Sept 1	Walter Johnson, Wash				tered singles; outdueled Joe Wood, who allowed 4 hits
Sept 11	Joe Wood Bos	StL	5-0		Stephens 3b, Bobby Wallace 2b, Pete Compton single
Sept 13	Buck O'Brien, Bos	StL	2-1		red three singles to outduel Barney Pelty
Sept 14	Jack Bushelman, Bos	StL	11-0		se from little used starter, gave up three singles
Sept 17	Russ Ford, NY	Wash	5-0		ong 2b and single, PH Jack Lelivelt single
Sept 21	Vean Gregg, Cleve	Wash	7-0		red three singles; Gabby Street, Lelivelt, John Henry
Sept 25	Joe Lake, StL	Wash	2-1	Three	scattered singles; Milan, Doc Gessler, Jack Lelivelt
Nino on m					
Date	nore strikeouts in one Pitcher	_	Scoro	<u>K</u>	
Apr 14	Ed Willet, Det	<u>vs</u> StL	Score 4-3 (11)		Allowed nine hits, 3 runs in 11 innings
Apr 25	Walter Johnson, Wash		2-1 (11)		Four-hit CG
May 5	Ed Walsh, Chi	Cleve	6-4	9	Held on to outlast Cleveland comeback
-	Eddie Cicotte, Bos	StL	6-2	9	Five-hit CG; Hogan 2R double
May 15	Vean Gregg, Cleve	Wash		9	Five hit CG, Gessler 2b, four scattered singles
May 23 May 28	Vean Gregg, Cleve	Chi	4-3 (16)		Walked five; won in 16th on Birmingham RBI single
May 29	Walter Johnson, Wash		3-2 (13)		13-inning four-hitter won on McBride squeeze
-	Judge Works, Det	StL	3-2 (13)	11	Gave up 17 hits; Rowan RBI single in 8th beat Works
May 29 June 8	Joe Wood, Bos	Cleve	7-0	11	Four hitter, all singles
June 9	Ed Walsh, Chi	Wash		10	Six hitter, Tilly Walker 2b, five singles
June 10		Chi	5-4 (11)		Allowed 11 hits, but prevailed in wild game
June 10	Bob Groom, Wash	Wash	4-5 (11)		Gave up 15 hits, lost slugfest to Groom in 11 innings
,	Jesse Baker, Chi Jim Scott, Chi	Wash	0-4	11	Lost to Walter Johnson, walked five
June 12 June 12	Ed Karger, Bos	StL	7-4	9	Gave up 3R HR to Jim Murray
	Fritz Blanding, Cleve	StL	3-4 (10)		Gave up 5K IIK to Jilli Mulifay Gave up two runs in 9th, winning run in 10th
June 17 June 22	Bill Otey, Wash	StL			Best outing of year for Otey, who went 18 innings
	Ray Collins, Bos	Chi	5-4 (18) 1-6	9	Gave up six runs, nine hits, three runs unearned
June 24			8-2 (10)		
June 28 June 30	Joe Wood, Bos Cy Young, Cleve	NY Chi	8-2 (10) 3-4) 11 9	Hit HR in 8th to tie game; NY scored 6 runs in 10th All four runs scored in first three innings
June 30				9	
June 30 July 1	Hippo Vaughn, NY Walter Johnson, Wash	Bos	3-1 2-0	9	Allowed nine singles Three-hitter; beat Larry Pape, who threw 2-hitter
July 6	Joe Wood, Bos Joe Wood, Bos	Cleve Phila	2-0 3-1	13 9	Three-hitter with Wood at his peak Hit solo HR; Bris Lord, Jack Barry both doubled
July 15					Hit solo HR; wonin 10th on Rip Williams RBI single
July 19	Joe Wood, Bos	Det	5-4 (10)		
July 22	Joe Wood, Bos	Chi	10-1	9	Four-hit CG win
July 29	Ray Fisher, NY	Bos	6-4	9	Gave up seven hits, five unearned runs
Aug 8	Harry Krause, Phila	StL	6-1	9	Six hit CG, gave up only run in 1st inning
Aug 10	Joe Wood, Bos	StL	3-0	9	One-hitter, Bobby Wallace double in 6th inning
Aug 15	Vean Gregg, Cleve	StL	8-6	11	Held off Browns in ninth to hang onto win
Aug 16	Ray Caldwell, NY	Wash	5-3	9	Seven hit CG
Aug 22	Dave Danforth, Phila	Chi	5-0	10	Gave up three hits over 8 innings
Sept 1	Joe Wood, Bos	Wash	0-1 (11)		Lost to Walter Johnson on Ray Morgan RBI in 11th
Sept 4	Ed Walsh, Chi	StL	5-3	11	Four hitter to send Browns to 11th loss in a row
Sept 7	Jim Scott, Chi	NY	5-6	9	Gave up four in 1st, settled down, but lost game
Sept 9	Chief Bender, Phila	StL	9-2	9	Four hitter; 2R HR Joe Kutina

Nine or more strikeouts in one game

<u>Date</u>	<u>Pitcher</u>	<u>vs</u>	<u>Score</u>	<u>K</u>	
Sept 12	George Kahler, Cleve	Phila	2-5	9	Lost in ninth when A's poured over four runs
Sept 19	Cy Falkenberg, Cleve	StL	10-1	9	Six hit CG

1-0 games

<u>Date</u>	Winner	<u>Loser</u>	<u>Description</u>
Apr 23	Barney Pelty, StL	Larry Pape, Bos	Pelty threw 2-hitter, SF by Nig Clarke in 6th won game
May 16	Willie Mitchell, Cleve	Cy Morgan, Phila	Naps Gus Fisher singled home Lajoie in 10th inning
June 2	Jack Coombs, Phila	Ray Caldwell, NY	Coombs threw 1-hitter; Caldwell 8 hits, 1st inn run
June 7	Cy Morgan, Phila	Joe Lake, StL	Jack Lapp RBI single in 4th scored McInnis
June 21	Gene Krapp, Cleve	Walter Johnson, Wash	Stovall squeezed Joe Jackson home in 6th inning
June 29	George Kahler, Cleve	Doc White, Chi	Allowed three hits; only run was unearned
Aug 7	Jack Coombs, Phila	Barney Pelty, StL	Coombs threw no-hitter; Pelty gave up only 3 hits
Sept 1	Walter Johnson, Wash	Joe Wood, Bos	11-inning classic; Wood 9 Ks

Wild men

<u>Date</u>	<u>Pitcher</u>	<u>Opponent</u>	Score	BB	<u>Description</u>
May 24	Frank Lange, Chi	Bos	5-4 (11)	10	CG win, gave up 4 in 2nd, no runs rest of game
May 27	Eddie Cicotte, Bos	NY	11-2	5	Walked five men in 9th inning; but threw 2-hitter
June 2	Ed Willet, Det	Cleve	5-3	7	Gave up only seven hits; kept Naps at bay
June 18	Bill James, Cleve	Wash	4-3 (11)	9	Walked nine in 10 innings, gave up 10 hits in ND
Aug 25	Bill Bailey, StL	Wash	6-5	8	Gave up 3 hits, 8 BB, HB, 5 runs, three unearned
Aug 26	Jack Killalay, Bos	Chi	<i>3-8</i>	8	Wildness and Block HR, four other Chi XBH led
to defeat					

1911 American League Pitching Notes

Ed Walsh anchors White Sox bid for first division with mid-season 12-game win streak

White Sox ace Ed Walsh reeled off 12 wins in a row from June 9-July 18, including two shutout wins, three wins over pennant-winning Philadelphia and a one-hitter against the Red Sox. Two of the wins were in relief roles.

The White Sox went 25-20 during Walsh's win streak and moved into the first division. Even though the Pale House were on the winning side of the ledger, however, they lost four games to the league-leading A's, falling 18 games out of first by the end of Walsh's streak.

Date	Opponent	Score	IP	Н	R-ER	HR	BB	K	Notes
June 9	Washington	11-1	9.0	6	1-1	0	1	10	W Totally in command
June 14	at Detroit	4-2	9.0	7	2-2	0	3	5	W Held hard-hitting Tigers in check
June 18	Philadelphia	3-2	9.0	6	2-1	0	1	6	W Tough win over Jack Coombs
June 20	Philadelphia	6-5	4.0	3	1-1	1	1	3	W Relief win; HR Baker; hit RBI single in 17th
June 22	at Boston	5-1	9.0	1	1-0	1	2	8	W Nunamaker RBI single in 8th
June 27	Cleveland	3-2	9.0	8	2-2	0	0	1	W Tough win over Gene Krapp
July 1	St. Louis	4-0	9.0	2	0-0	0	2	6	W Cruised to shutout v. Barney Pelty
July 6	at New York	4-2	9.0	7	2-2	0	0	6	W Ended Russ Ford nine-game win streak
July 9	at Washington	3-2	9.0	8	2-2	0	5	6	W Battled to beat Walter Johnson
July 14	Detroit	2-0	9.0	5	0-0	0	2	3	W Tough win v. Ed Summers
July 17	Detroit	4-3	1.0	0	0-0	0	0	1	W Relief win; won in 12th inning
<u>July 18</u>	<u>Philadelphia</u>	<u>3-1</u>	9.0	6	<u>1-1</u>	0	3	8	W 20th win of season
Total		49-21	95.0	59	14-13	1	20	63	12-0, 1.23 ERA during 12 game win streak

New York's Russ Ford wins 12 of 15 to start season, including nine game win streak

Highlander righthander Russ Ford was the driving force behind his team's ability to remain around the .500 mark, particularly during the first three months of the season, when he started with a 12-3 record, highlighted by a nine-game winning streak (detailed below). After his streak was snapped on July 5 in a 4-2 loss to Chicago's Ed Walsh, Ford never again quite found the same form, going 6-9 over the final three months of the campaign.

Date	Opponent	Score	ΙP	Н	R-ER	HR	BB	K	Notes
May 14	at Detroit	8-6	9.0	8	5-1	0	3	4	W Despite 5 NY errors, five unearned runs
May 22	St. Louis	10-9	3.0	0	0-0	0	1	1	- No decision; HBP in 4 th , out 4 games
May 26	at Cleveland	6-2	9.0	9	4-2	0	1	1	W Pitched well to beat Cy Young
June 1	Philadelphia	9-2	9.0	7	2-1	0	1	7	W Kept A's under control; beat Cy Morgan
June 5	at Chicago	2-1	10.0	5	1-0	0	3	2	W Outstanding performance to be Ed Walsh
June 9	at Detroit	5-0	9.0	4	0-0	0	2	2	W Superb start
June 14	at Washington	7-2	9.0	3	2-1	0	3	4	W Two hits by Gessler, Tilly Walker double
June 22	Cleveland	9-2	9.0	4	2-2	1	1	5	W 2R HR Neal Ball only Nap runs
June 27	at Boston	6-5	10.0	8	5-5	0	2	1	W Struggled, gave up 7 XBH, but won game
<u>July 1</u>	at Philadelphia	<u>3-2</u>	9.0	8	<u>1-1</u>	1	6	3	W HR Frank Baker; held off A's in 9th
		65-31	86.0	56	22-13	2	23	30	9-0, 1.36 during nine-game win streak

• After a disappointing 3-9 start, Chicago lefty **Doc White** turned things around with a six-game win streak that began July 8 with a 5-0 four-hit shutout over New York. White then ran off five more consecutive wins before his streak ended on Sept. 6, where it began, in New York, where three White Sox errors allowed two unearned runs derailed his win streak. White's streak included a pair of shutouts and was highlighted by a near no-hitter against Philadelphia on July 21.



- White Sox righty **Jim Scott** (left) ran off six straight wins from July 23-August 16. During the win streak, Scott threw back-to-back shutouts against St. Louis 8-0 on Sept. 2 and New York 6-0, allowing four hits, on Sept. 8.
- New York's **Ray Caldwell**, the Reliever of the Year, went 16-3 from May 20, when he won 10-9 vs. Washington in a relief appearance, to August 29, when he beat Boston 9-8, also in relief and also seeing action in LF. During his impressive run, Caldwell had two five-game win streaks and a 2-0 two-hit shutout win against Chicago on June 6.

Jim Scott, Chicago

Philadelphia's Chief Bender goes 9-0 to start the 1911 season

A's righthander Chief Bender kicked off the 1911 season with nine wins in a row, starting April 15 with a 12-2 three-hit win over New York and continuing through June 17 with a three hit win over the Red Sox. The streak ended on June 22 when Bender lost a tough 3-2 decision to Ed Summers in Detroit, but the A's righty rebounded with wins in his next three starts to improve to 12-1 before losing two in a row in mid-July. During the streak, Bender received considerable support from the A's offense, including 53 runs in his first four starts. The support allowed him to win despite a couple of sub-par outings. As the streak progressed, Bender gained momentum, giving up only 9 runs from May 3-June 5.

Date	Opponent	Score	ΙP	Н	R-ER	HR	BB	K	Notes
April 15	at New York	12-2	9.0	3	2-2	1	4	5	W Jack Knight hit 2R HR for Highlanders
Apr 23	Cleveland	11-9	9.0	12	9-9	0	4	2	W Ugly outing, had nothing, but won
Apr 28	at Chicago	11-4	9.0	8	4-4	0	6	3	W Overcame shaky start, wildness
May 3	at Detroit	19-3	9.0	11	3-2	0	3	2	W Had RBI, controlled Detroit offense
May 9	New York	5-3	9.0	5	3-2	0	3	3	W Allowed five doubles
May 12	at St. Louis	7-8	2.0	1	0-0	0	1	0	- No decision in relief appearance
May 22	Chicago	2-1	9.0	6	1-1	0	1	4	W Beat Ed Walsh in tough matchup
May 27	at Washington	4-1	9.0	8	1-1	0	2	7	W Sharp performance to beat Bob Groom
June 4	at New York	11-9	1.0	0	0-0	0	0	1	Save #1 in relief appearance
June 5	at St. Louis	6-1	9.0	5	1-1	0	2	6	W Allowed four extra base hits
<u>June 9</u>	<u>Boston</u>	<u>5-2</u>	9.0	3	<u>2-2</u>	1	2	6	W Outstanding; HR Steve Yerkes
Total		93-43	84.0	62	26-20	2	28	39	9-0, 2.14 during 9-game win streak, 1 save

Boston's Joe Wood tosses three consecutive shutouts in August

Cy Young winner Joe Wood led the league with eight shutouts, three of them in consecutive order in August, when he blanked St. Louis on one-hit, Philadelphia on five hits, and hard-hitting Detroit on three singles. Wood compiled 32.3 consecutive scoreless innings before giving up a run to Chicago in a 9-2 win on August 24.

Date	Opponent	Score	IP	Н	R-ER	HR	BB	K	Notes
Aug 10	St. Louis	3-0	9.0	1	0-0	0	1	9	Bobby Wallace single in 6th
Aug 15	at Philadelphia	7-0	9.0	5	0-0	0	0	4	Blanked pennant-winning A's
Aug 19	at Detroit	2-0	9.0	3	0-0	0	3	7	Three singles, one BB intentional

• A's lefty **Harry Krause** won 9 of his final 11 decisions over the second half of the season. The highlight of Krause's excellent second half was a 7-0 four-hit shutout win over Boston on July 17.

- Highlander **Jack Warhop** (right) won five straight from August 3, beating Philadelphia 7-2, with both runs unearned, through Aug. 24, when he threw a one-hitter at Washington, winning 9-1 and only allowing an RBI triple by Germany Schaefer in the sixth inning.
- Chicago's **Frank Lange** won six of seven starts from May 20-July 16, including a 5-0, six-hitter at Boston. Lange suffered from periodic control problems, walking 10 batters, but winning, in a 5-4 win over Boston on May 24, twice walking nine batters in losses to Philadelphia and New York and walking eight batters in a no-decision 4-3 White Sox win over Washington on April 22.



Jack Warhop, NY

- Ancient White Sox southpaw **Irv Young** won only four games all season long, but shone on June 8, shutting out New York 13-0 on six hits and adding to the rout by hitting a three-run home run.
- New York's **Ray Fisher** got off to a horrible start, losing his first five starts of the season before settling down to beat Chicago's Ed Walsh 6-2, despite giving up 10 hits.
- Boston's **Ray Collins** won seven of his last eight decisions from July 27 to the end of the season. The only defeat suffered by Collins during the final two months of the season was a 6-2 loss to Washington on Sept. 3
- Boston's **Larry Pape** went 8-11 in the replay, but was often victimized from a lack of support from the usually hard-hitting Boston offense. Pape, who ranked tenth in the league in ERA, suffered shutout losses to St. Louis, Chicago, and Philadelphia when Boston failed to score and twice lost when Boston only scored a single run.
- The most surprising single game pitching performance in the replay came from **Jack Bushelman**, an obscure Red Sox righty. In his only start of the season, on Sept. 14, Bushelman shut out St. Louis 11-0, allowing only three singles.



Bill Otey, Wash

- Washington's **Bill "Steamboat" Otey** (left) also delivered a remarkable pitching performance to record his only win of the season on June 22, beating St. Louis 5-4. Otey battled through 18 innings, allowing four runs and striking out nine.
- Cleveland's **Vean Gregg** the year in fine style, shutting out Chicago on April12 with an Opening Day 3-0 whitewash, allowing only three singles and walking none. After a 7-4 win against Boston, Gregg then threw back-to-back shutouts, blanking St. Louis 4-0 on three singles on April 25 and then shutting out New York on May 1 on eight hits, giving him three shutouts in his first four starts.
- Gregg twice through back-to-back shutouts among his season total of seven shutouts. In addition to his early season shutouts, he whitewashed St. Louis a second time on July 14 by in a 5-0 three hitter and four days later, on July 18, as the Naps slaughtered Washington 21-0, Gregg threw a three hit shutout.
- With a 16-11 record on August 29, Senators righty **Bob Groom** had an outside chance at a 20-win season. Groom lost his last four starts, however, with the Senators scoring only four runs while Groom was hit hard by opposition in each of the four losses. Groom wound up with a 16-15 record, exceeding expectations.

- Detroit's **George Mullin** had a remarkably inconsistent season. Mullin started 4-8 but then reversed course and won five in a row from July 8-August 6. The Tiger righthander then lost four straight to fall to 9-12, but once again rebounded, winning six in a row before losing his last start of the season 2-1 to Philadelphia's Chief Bender. Mullin finished the season at 15-13.
- Washington ace **Walter Johnson** was 22-16. The Senators failed to provide Johnson much support throughout the season. Johnson was on the losing end of shutouts on four occasions and in five of his losses, Washington scored only a single run.
- Cleveland's **Gene Krapp** threw back-to-back shutouts in June. Krapp first blanked Philadelphia 4-0 on five hits on June 11. Ten days later, on June 21, Krapp outdueled Walter Johnson 1-0, allowing three hits and fanning six to improve to 8-3. He faded, however, going only 6-9 the remainder of the campaign
- Browns righthander Barney Pelty was 8-3 from May 26-July 27, highlighted by an 8-0 three-hit shutout over Detroit in the final game of the stretch. Pelty, however, never won another game after the shutout, finishing 9-14.
- Detroit's Ed **Willet**, regarded as Detroit's number three starter, got off to a 10-3 start to the season, including a six-game win streak from April 24-May 21 that included a pair of shutout wins. Willet went 8-6 the rest of the way, but continued to perform beyond expectations, winding up as Detroit's most dependable starter with an 18-9 record.
- The Naps' **Bill James** was ineffective from mid-July through the end of the season, losing his five final starts to end the season at 2-6.
- Old-timer **Cy Young**, who started the season with Cleveland before being dealt to the National League Boston Rustlers in mid-season, was not effective. Young lost his first three decisions before beating Jack Coombs 4-3 on June 10 in a terrific matchup. Young, however, could not find any more magic and dropped three more games in a row before the Naps sent him packing.
- Detroit righty **Ed Summers**, expected to be a strong number two starter for the Tigers, had a disappointing season, losing four of five games to start the season, including a 19-8 loss to Philadelphia on May 3 (6.2 innings, 19 hits, 19 runs, 18 earned) and 15-3 to Cleveland in his next start on May 10 (9 innings, 22 hits, 15 runs, all earned). Summers won three straight in late June and early July to improve to 6-8, but went 2-7 the rest of the campaign, finishing with a lackluster 8-15 record.
- Chicago lefty **Jesse Baker** had a perfect season. Unfortunately for Baker, the perfection was in losing, going 0-7, losing six starts and one relief appearance.
- Naps lefty **Willie Mitchell** (right), whose 5-1 start helped keep Cleveland in an early season lead, faded down the stretch. Mitchell went 2-8 from July 16-August 30, contributing to Cleveland's fall into third place behind Boston.

Winning streaks	Streak	Dates
Russ Ford, NY	9	May 14-July 1
Vean Gregg, Cleve	8	Apr 12-July 1
Joe Wood, Bos	7	July 2-July 28
Cy Morgan, Phila	6	Apr 14-May 8
Jack Coombs, Phila	6	May 10-June 6
Cy Morgan, Phila	6	June 13-July 21
Joe Wood, Bos	6	Aug 10-Aug 28
Chief Bender, Phila	6	Aug 21-Sept 29
Jack Coombs, Phila	6	Aug 24-Sept 11
George Mullin, Det	6	Aug 28-Sept 21
Willie Mitchell, Cleve	5	Apr 21-June 3
Ray Caldwell, NY	5	June 6-June 23
Jack Coombs, Phila	5	July 7-Aug 12
George Mullin, Det	5	July 8-Aug 6
Jack Warhop, NY	5	Aug 3-Aug 21
Ray Caldwell, NY	5	Aug 11-Aug 29
Vean Gregg, Cleve	5	Aug 15-Sept 2

Willie Mitchell, Cleveland

Losing streaks	Streak	Dates
Tom Hughes, Wash	9	May 30-July 6
Earl Hamilton, StL	7	Apr 14-May 22
Jack Powell, StL	7	May 20-June 22
Red Nelson, StL	6	Apr 28-June 5
Dixie Walker, Wash	6	June 11-July 18
Carl Cashion, Wash	6	Aug 4-Sept 4
Ray Fisher, NY	5	Apr 15-May 7
Lew Brockett, NY	5	Apr 24-June 15
Ed Lafitte, Det	5	May 19-June 17
Hippo Vaughn, NY	5	July 4-Aug 10
Jack Killalay, Bos	5	July 4-Sept 9
Bill James, Cleve	5	July 15-Sept 14
Dolly Gray, Wash	5	July 28-Aug 21
Frank Lange, Chi	5	Aug 8-Sept 8

1911 American League individual pitching records against opponents

Dhiladalphia A'a	Dog	Clarra	Chi	MV	Dot	Mach	C+I	Total
Philadelphia A's	<u>Bos</u> 3-2	<u>Cleve</u> 4-1	<u>Chi</u> 2-4	<u>NY</u> 5-2	<u>Det</u> 3-1	<u>Wash</u> 5-1	<u>StL</u> 3-1	<u>Total</u> 25-12
Jack Coombs Chief Bender	3-2 1-2	4-1 3-0	2-4 4-1	5-2 2-1	3-1 3-1	5-1 4-0	3-1 3-1	20-6
Cy Morgan	1-2	3-0 3-2	3-0	2-1	3-1	2-1	5-1 5-0	20-6 19-7
Eddie Plank	3-2	3-2	1-2	1-3	4-0	4-2	1-1	17-11
Harry Krause	3-2	1-3	1-0	3-0	2-3	1-1	3-0	14-7
Doc Martin	0-1	0-0	0-0	1-0	0-1	0-0	2-1	3-3
Lefty Russell	0-1	0-1	2-0	0-0	0-0	0-0	0-1	2-3
Dave Danforth	0-1	0-1	0-2	1-0	0-0	0-0	0-1	1-3
Bill Bailey	0-0	0-0	0-0	0-0	0-0	0-2	0-0	0-1
Team	11-11	14-8	13-9	15-7	15-7	16-6	17-5	101-53
Boston Red Sox	<u>Phila</u>	<u>Cleve</u>	<u>Chi</u>	NY	<u>Det</u>	<u>Wash</u>	<u>StL</u>	<u>Total</u>
Joe Wood	5-1	5-2	4-1	3-2	4-1	2-4	3-1	26-12
Ray Collins	1-4	3-1	3-2	3-0	2-2	0-1	3-0	15-10
Eddie Cicotte	2-1	2-4	1-1	1-2	1-3	3-1	3-0	13-12
Larry Pape	1-2	1-1	1-2	2-0	2-2	1-3	0-1	8-11
Ed Karger	0-1	0-1	0-1	1-1	0-1	4-0	2-0	7-5
Charlie Hall	0-1	0-0	1-0	1-3	0-1	0-1	3-1	5-7
Jack Killalay	1-0	0-2	1-1	1-0	0-1	0-1	1-1	4-5
Buck O'Brien	0-1	0-0	1-0	0-0	1-1	0-0	1-0	3-2
Jack Bushelman	1-0	0-0	0-0	0-0	0-0	0-0	1-0	2-0
Walter Moser	0-0	0-0	0-0	0-0	0-0	1-0	0-0	1-0
Charlie Smith	0-0	0-0	0-0	1-0	0-0	0-0	0-0	1-0
Frank Smith	0-0	0-0	1-0	0-0	0-0	0-0	0-0	1-0
Judge Nagle	0-0	0-1	0-0	0-0	0-0	0-0	1-0	1-1
Casey Hageman	0-0	0-0	0-1	0-0	0-0	0-0	0-0	0-1
Blaine Thomas	0-0	0-0	0-0	0-1	0-0	0-0	0-0	0-1
Team	11-11	11-11	13-9	13-9	10-12	11-11	18-4	87-67
Cleveland Naps	Phila	Bos	Chi	NY	Det	Wash	<u>StL</u>	Total
Vean Gregg	1-3	2-2	3-1	3-1	2-0	4-0	3-0	18-7
George Kahler	0-2	1-1	4-1	1-2	4-0	3-0	1-0	14-6
Gene Krapp	3-2	1-1	1-3	1-1	3-3	3-2	2-0	14-12
Cy Falkenberg	1-2	0-1	0-1	1-0	2-0	3-1	1-0	8-5
Willie Mitchell	1-2	1-1	1-3	0-3	2-0	1-1	2-2	8-12
Fritz Blanding	0-1	3-1	1-0	0-1	1-2	1-0	1-1	7-6
Hi West	0-1	2-0	0-0	1-1	1-0	0-0	2-1	6-3
Spec Harkness	1-0	0-2	0-0	1-0	0-0	0-0	2-0	4-2
Pat Paige	0-0	1-0	0-0	0-0	0-0	1-0	0-0	2-0
Bill James	0-1	0-1	1-0	0-2	0-0	0-0	1-2	2-6
Jim Baskette	0-0	0-0	1-0	0-0	0-0	0-0	0-0	1-0
Cy Young	1-0	0-0	0-1	0-2	0-1	0-1	0-1	1-6
Earl Yingling	0-0	0-1	0-0	0-1	0-1	0-1	0-0	0-4
Team	8-14	11-11	12-10	8-14	15-7	16-6	15-7	85-69
Chicago White Sox	Phila	Bos	Cleve	<u>NY</u>	<u>Det</u>	Wash	<u>StL</u>	Total
Ed Walsh	4-3	2-2	4-2	4-2	5-2	3-2	5-1	27-14
Jim Scott	4-3 1-4	3-0	3-3	3-1	3-2 2-2	3-2 2-2	3-1 1-0	15-12
Doc White	3-1	0-3	3-3 1-2	1-3	3-1	2-2 2-1	2-1	
Frank Lange	0-3	0-3 2-1	1-2 0-4	1-3 1-2	3-1 3-1	0-1	2-1	12-12 8-12
Irv Young	0-3	1-3	0-4	1-2 1-1	0-0	0-1	2-0 2-1	6-12 4-7
Fred Olmstead	0-0 1-2	0-2	1-0	0-0	0-0	0-2 1-2	1-3	4-7 4-10
Joe Benz	0-0	0-2	1-0 1-0	0-0 1-1	1-0	0-0	0-0	3-1
Joe Hovlik	0-0	1-0	0-0	0-0	0-0	0-0	2-0	3-1 3-2
George Mogridge	0-0	0-0	0-0	0-0	0-0	0-2	2-0 1-0	3-2 1-0
Jesse Baker	0-0	0-0	0-0 0-1	0-0	0-0	0-0	0-0	0-7
Team	9-13	9-13	10-1 10-12	11-11	14-8	8-14	16-6	77-77
ı callı	7-13	7-13	10-12	11-11	14.0	0-14	10-0	, , - , ,

NY Highlanders	Phila	Bos	Cleve	<u>Chi</u>	Det	Wash	<u>StL</u>	Total
Russell Ford	3-3	2-2	5-2	1-2	4-2	3-1	2-1	20-13
Ray Caldwell	1-4	2-1	3-1	2-1	4-2	3-1	5-0	20-10
Jack Warhop	2-2	0-2	0-2	2-2	1-3	3-2	3-1	11-14
Ray Fisher	1-2	2-3	3-1	1-2	1-1	1-2	0-0	9-11
Hippo Vaughn	0-1	2-1	1-1	2-1	0-2	1-2	1-2	7-10
John Picus Quinn	0-2	1-1	2-1	2-2	0-2	0-0	2-3	7-11
Harry Ables	0-0	0-1	0-0	0-0	0-0	1-0	0-0	1-1
Lew Brockett	0-1	0-2	0-0	0-1	0-0	0-2	1-1	1-7
Red Hoff	0-0	0-0	0-0	1-0	0-0	0-0	0-0	1-0
Team	7-15	9-13	14-8	11-11	10-12	12-10	14-8	77-77
Detroit Tigers	<u>Phila</u>	<u>Bos</u>	<u>Cleve</u>	<u>Chi</u>	<u>NY</u>	Wash	<u>StL</u>	Total
Ed Willet	1-2	2-0	3-2	2-2	3-0	4-2	3-1	18-9
George Mullin	2-2	3-2	2-1	1-3	2-1	3-3	2-1	15-13
Ed Lafitte	1-0	1-1	1-3	1-2	1-3	0-1	3-2	8-12
Ed Summers	2-2	0-3	0-5	1-3	3-2	1-0	1-0	8-15
Bill Donovan	1-3	1-0	1-1	2-2	0-2	2-0	2-0	9-8
Judge Works	0-2	3-0	0-1	0-1	1-2	2-1	0-3	6-10
Jack Lively	0-1	0-2	0-1	1-1	2-0	2-0	0-1	5-6
Tex Covington	0-2	1-1	0-1	0-0	0-0	0-1	3-0	4-5
Wiley Taylor	0-0	1-0	0-0	0-0	0-0	0-0	0-0	1-0
Clarence Mitchell	0-1	0-1	0-0	0-0	0-0	0-0	0-0	0-2
Team	7-15	12-10	7-15	8-14	12-10	14-8	14-8	74-80
Wash. Senators	Phila	Bos	Cleve	Chi	NY	Det	StL	Total
Walter Johnson	4-2	5-1	1-5	4-1	2-3	4-2	2-2	22-16
Bob Groom	1-5	4-1	3-3	3-0	3-1	1-2	1-3	16-15
Dixie Walker	0-1	1-2	1-2	2-4	1-1	2-1	4-1	11-12
Tom Hughes	1-5	0-2	1-2	3-1	1-3	0-5	4-0	10-18
Fred Sherry	0-0	0-0	0-0	0-0	0-1	1-0	2-0	3-1
Dolly Gray	0-2	0-3	0-3	0-1	3-1	0-1	0-0	3-11
Charlie Becker	0-0	1-0	0-0	1-1	0-0	0-2	0-0	2-3
Carl Cashion	0-1	0-2	0-0	1-0	0-2	0-1	1-1	2-7
Bill Otey	0-0	0-0	0-1	0-0	0-0	0-0	1-0	1-1
Team	6-16	11-11	6-16	14-8	10-12	8-14	15-7	70-84
St. Louis Browns	<u>Phila</u>	Bos	Cleve	<u>Chi</u>	NY	Det	Wash	<u>Total</u>
Barney Pelty	1-4	2-2	1-3	1-2	1-1	1-2	2-0	9-14
Jack Powell	1-5	1-4	1-4	2-1	3-0	0-3	1-3	9-20
Joe Lake	2-4	1-2	0-3	2-2	1-1	1-3	1-0	8-14
Roy Mitchell	0-1	0-2	3-0	0-1	0-2	2-2	1-1	6-9
Earl Hamilton	1-2	0-4	1-1	0-3	1-2	2-0	1-4	6-16
Lefty George	0-0	0-2	0-3	1-2	0-2	2-0	0-2	3-11
Walter Moser	0-0	0-0	0-0	0-0	1-0	0-0	0-0	1-0
Red Nelson	0-1	0-1	0-0	0-2	1-2	0-2	0-2	1-10
Dode Criss	0-0	0-0	0-0	0-1	0-0	0-0	0-0	0-1
Joe Willis	0-0	0-0	0-0	0-0	0-0	0-0	0-1	0-1
Curley Brown	0-0	0-0	0-0	0-1	0-0	0-0	1-1	1-2
Ed Brown	0-0	0-0	1-0	0-0	0-2	0-0	0-0	1-2
Bill Bailey	0-0	0-0	0-1	0-1	0-0	0-0	0-0	0-2
George Curry	0-0	0-1	0-0	0-0	0-0	0-0	0-1	0-2
Ed Hawk	0-0	0-0	0-0	0-0	0-1	0-1	0-0	0-2
Mack Allison	0-1	0-0	0-0	0-0	0-1	0-1	0-0	0-3
Team	5-17	4-18	7-15	6-16	8-14	8-14	7-15	45-109

1911 American League Fielding

Triple Plays

<u>Date</u>	<u>Team</u> <u>Batter</u>	<u>Description</u>
June 5	Boston Joe Jackson, Cleve	Fly to CF Tris Speaker, Speaker to SS Steve Yerkes, Yerkes to 1b
		Clyde Engle in 4-2 win over Boston
Aug 2	Cleveland Jim Delahanty, Det	Line drive to 2b Art Griggs, Griggs tagged baserunner for second out, threw to 1b Napoleon Lajoie to retired Sam Crawford at 1b

Individual fielding achievements

muiviuuai	neiung acmevements	
<u>Date</u> P	<u>layer</u>	<u>Description</u>
Apr 22	C Boss Schmidt, Det	Threw out four Highlander runners on steal attempts in 4-3 win
May 18	RF Paul Meloan, StL	Threw out two Cleveland baserunners in two innings in 4-3 win
May 21	CF Tris Speaker, Phila	Threw out two baserunners in 1st inning in 7-6 loss to Detroit
May 25-27	RF Marty McIntyre, Chi	Threw out three baserunners in three straight games v. Cleveland
June 4	RF Paul Meloan, Stl	Threw out two baserunners; made error, all in 6^{th} in 4-3 loss to Chicago
June 10	RF Harry Hooper, Bos	Threw out two Browns baserunners in 12-11 loss to St. Louis
June 10	CF Ty Cobb, Detroit	Threw out two Highlander baserunners in loss to New York
June 14-16	CF Burt Shotton, StL	Threw out three baserunners in three straight games vs Cleveland
June 18	RF Danny Murphy Phila	Threw out two baserunners in loss to Chicago
July 12	CF Rube Oldring, Phila	Threw out Cleve's Joe Birmingham at home with 2-out in 9^{th} in 3-2 win
July 20	LF Duffy Lewis, Bos	Threw out two baserunners in 4-3, 14-inning loss to Detroit
Aug 6	RF Harry Hooper, Bos	Threw out Clevelands' Vean Gregg, Ivy Olson in 3 rd inning in 5-3 loss

Team five or more errors in one game

<u>Date</u>	<u>Team</u>	Errors	Score, circumstances
May 3	St. Louis	5	15-4 loss to Washington; C Nemo Stephens three errors
May 24	Boston	5	5-4, 11-inning loss to Chicago, also PB by C Les Nunamaker
May 26	St. Louis	5	5-3 loss to Washington, allowed 3 unearned runs; C Nig Clarke three errors
May 30	Cleveland	5	12-11, 10-inning loss to Chicago; errors led to 5 unearned runs
June 20	Phila	7	6-5, 17-inning loss to Chicago; inc. Danny Murphy 2 errors
June 22	St. Louis	5	5-4, 18-inning loss to Washington
Aug 2	St. Louis	8	8-0 loss to Chicago; 5 unearned runs, 2 errors by P Red Nelson
Aug 12	St. Louis	5	8-2 loss to Boston; four errors in 6th inning (Shotton 2, Schweitzer 2)
Aug 25	Cleveland	5	6-5 loss to Chicago; two errors each by LF Mike Butcher, C Ted Easterly
Sept 7	St. Louis	6	10-0 loss to Philadelphia; two errors by C Nemo Stephens
Sept 21	New York	5	8-3 win over St. Louis; two errors by RF Guy Zinn. StL made 4 errors, but won
Sept 27	Washington	n 5	Wild 7-5 win over St. Louis; two errors by C Gabby Street

Three or more errors/PB in one game (individual)

<u>Date</u>	<u>Player</u>	Description
May 3	C Nemo Stephens, StL	3 errors in 15-4 loss to Washington
May 13	3b Wid Conroy, Wash	3 errors in loss to New York
May 26	C Nig Clarke, StL	3 errors in loss to Washington
June 1	C Nemo Stephens, StL	3 errors in 11-3 loss to Chicago
June 23	CF Ping Bodie, Chi	3 errors in 9-2 loss to Boston
June 24	Steve Yerkes, Bos	3 errors in 6-1 loss to Chicago
July 28	C Ted Easterly, Cleve	3 errors in 5-1 loss to Chicago
July 28	C Walter Blair, NY	3 passed balls in 7-2 loss to Boston
Aug 11	Danny Murphy, Phila	3 errors, two in 1^{st} , in 8-7 10-inning loss Cleveland
Aug 30	2b Jack Lewis	3 errors in 10-4 win over New York

1911 AL Fielding Errors by Position

Regular players and players who logged significant time at a listed position. Errors shown committed only at listed position. Italics indicate estimated games at a position.

Catcher	G	Е	Neal Ball, Cleve	99	6
Bob Williams, NY	18	5	Paddy Baumann, Det	23	7
Syd Smith, Cleve	42	6	Otis Johnson, NY	<i>50</i>	7
Bruno Block, Chi	30	7	Jack Lewis, Bos	19	7
Ted Easterly, Cleve	48	8	Kid Elberfeld, Wash	64	8
Jack Lapp, Phila	48	8	Jim Delahanty, Det	47	9
Ira Thomas, Phila	84	8	Charlie O'Leary, Det	75	9
Eddie Ainsmith,Wash	44	9	Napoleon Lajoie, Cleve	61	11
Jeff Sweeney, NY	71	9	Amby McConnell, Chi	122	12
Rip Williams, Bos	39	9	Bill Cunningham, Wash	80	14
Gabby Street, Wash	72	10	Eddie Collins, Phila	133	16
Billy Sullivan, Chi	83	11	Earle Gardner, NY	100	16
Paul Krichell, StL	24	12	Heinie Wagner, Bos	48	16
Bill Carrigan, Bos	60	13	Frank LaPorte, StL	130	23
Fred Payne, Chi	46	14	Trank Bar oree, seb	130	23
Walter Blair, NY	70	15	Shortstop	G	Е
Les Nunamaker, Bos	52	15	Ed Hallinan, StL	24	4
Nig Clarke, StL	63	23	Otis Johnson, NY	15	4
Gus Fisher, Cleve	70	23	Roy Corhan, Chi	30	6
John Henry, Wash	48	24	Roy Hartzell, NY	15	8
Oscar Stanage, Det	137	25	Donie Bush, Det	154	19
Nemo Stephens, StL	71	32	Lee Tannehill, Chi	130	21
ivellio steplielis, sti	, 1	32	Ivy Olson, Cleve	144	23
First base	G	E	Steve Yerkes, Bos	145	23
Dode Criss, StL	25	0	Jack Knight, NY	100	25
Nig Clarke, StL	18	3	George McBride, Wash	152	31
Dave Rowan, StL	19	3	Bobby Wallace, StL	130	31
Joe Kutina, StL	25	3	Jack Barry, Phila	126	33
Stuffy McInnis, Phila	88	4	,		
Harry Davis, Phila	55	6	Third base	G	E
Grmany Schaefer, Wash	114	6	Rollie Zeider, Chi	50	4
Jack Black, StL	60	7	Clyde Engle, Bos	24	5
Jim Delahanty, Det	100	7	Jack Knight, NY	20	6
Del Gainer, Det	60	7	Kid Elberfeld, Wash	55	7
Shano Collins, Chi	95	8	Cozy Dolan, NY	30	8
Clyde Engle, Bos	93	8	Larry Gardner, Bos	123	11
George Stovall, Chi	115	8	Terry Turner, Cleve	118	12
Rip Williams, Bos	48	8	Wid Conroy, Wash	95	21
Hal Chase, NY	137	13	Roy Hartzell, NY	120	22
			George Moriarity, Det	115	23
Second base	G	E	Harry Lord, Chi	146	25
Clyde Engle, Bos	14	4	Jimmy Austin, StL	145	26
Ed Hallinan, StL	28	4	Frank Baker, Phila	149	32
Billy Purtell, Bos	20	4			

Left field	G	Е	LF continued		
Amos Strunk, Phila	25	1	Joe Riggert, Bos	40	6
Hank Butcher, Clev	35	2	Duffy Lewis, Bos	120	7
Burt Shotton, StL	20	3	Bris Lord, Bos	134	7
Delos Drake, Det	64	5	Willie Hogan, Phila-StL	120	8
Olaf Henriksen, Bos	25	5	Tilly Walker, Wash	93	8
Davy Jones, Det	95	5	Jack Graney, Cleve	132	9
Patsy Dougherty, Chi	60	6	Nixey Callahan, Chi	114	10
rately Bougherty, am	00	O	Birdie Cree, NY	142	1
			Bitale Gree, 111		•
Center field	G	Е	Right field	G	Е
Amos Strunk, Phila	38	1	Pete Compton, StL	30	3
Joe Birmingham, Cleve	85	2	Al Schweitzer, StL	65	3
Danny Hoffman, StL	24	2	Jim Murray, StL	32	4
Charlie Hemphill, NY	35	3	Roy Hartzell, NY	10	5
Nixey Callahan, Chi	10	3	Joe Jackson, Cleve	105	8
Joe Jackson, Cleve	35	5	Harry Hooper, Bos	134	10
Rube Oldring, Phila	120	8	Paul Meloan, StL	60	10
Tris Speaker, Bos	133	11	Harry Wolter, NY	110	10
Ping Bodie, Chi	140	13	Sam Crawford, Det	150	13
Burt Shotton, StL	130	14	Ty Cobb, Det	147	18
Clyde Milan, Wash	154	16	Marty McIntyre, Chi	144	18
Bert Daniels, NY	119	19	Danny Murphy, Phila	139	19
			Doc Gessler, Wash	133	23
Pitchers					
Dolly Gray, StL	29	0			
George Kahler, Cleve	30	0	Ray Fisher, NY	27	4
Ed Summers, Det	29	0	Tom Hughes, Wash	35	4
Chief Bender, Phila	32	1	Joe Lake, StL	31	4
Ray Caldwell, NY	41	1	Roy Mitchell, StL	28	4
Earl Hamilton, StL	34	1	Red Nelson, StL	16	4
Jim Scott, Chi	2.2		TT: TT 1 NIX		
T 1 TAT 1 TO 1	32	1	Hippo Vaughn, NY	24	4
Judge Works, Det	32 27	1	нірро vaughn, NY Eddie Plank, Phila	24 32	5
Cy Falkenberg, Cleve		1 2			
	27	1	Eddie Plank, Phila	32	5
Cy Falkenberg, Cleve	27 16	1 2 2 2	Eddie Plank, Phila Jack Powell, StL	32 32	5 5
Cy Falkenberg, Cleve Charlie Hall, Bos	27 16 29	1 2 2	Eddie Plank, Phila Jack Powell, StL Eddie Cicotte, Bos	32 32 32	5 5 6
Cy Falkenberg, Cleve Charlie Hall, Bos Walter Johnson, Wash	27 16 29 40	1 2 2 2 2 2	Eddie Plank, Phila Jack Powell, StL Eddie Cicotte, Bos Ray Collins, Bos	32 32 32 29	5 5 6 6
Cy Falkenberg, Cleve Charlie Hall, Bos Walter Johnson, Wash Gene Krapp, Cleve	27 16 29 40 35	1 2 2 2 2 2 2 2	Eddie Plank, Phila Jack Powell, StL Eddie Cicotte, Bos Ray Collins, Bos Bill Donovan, Det	32 32 32 29 21	5 5 6 6 6
Cy Falkenberg, Cleve Charlie Hall, Bos Walter Johnson, Wash Gene Krapp, Cleve Harry Krause, Phila	27 16 29 40 35 28	1 2 2 2 2 2	Eddie Plank, Phila Jack Powell, StL Eddie Cicotte, Bos Ray Collins, Bos Bill Donovan, Det Lefty George, StL	32 32 32 29 21 27	5 6 6 6
Cy Falkenberg, Cleve Charlie Hall, Bos Walter Johnson, Wash Gene Krapp, Cleve Harry Krause, Phila Frank Lange, Chi	27 16 29 40 35 28 24	1 2 2 2 2 2 2 2 2 2 2	Eddie Plank, Phila Jack Powell, StL Eddie Cicotte, Bos Ray Collins, Bos Bill Donovan, Det Lefty George, StL Bob Groom, Wash	32 32 32 29 21 27 38	5 6 6 6 6
Cy Falkenberg, Cleve Charlie Hall, Bos Walter Johnson, Wash Gene Krapp, Cleve Harry Krause, Phila Frank Lange, Chi Larry Pape, Bos	27 16 29 40 35 28 24 25	1 2 2 2 2 2 2 2 2 2 2 2 2 2 2 2 2 2 2 2	Eddie Plank, Phila Jack Powell, StL Eddie Cicotte, Bos Ray Collins, Bos Bill Donovan, Det Lefty George, StL Bob Groom, Wash Cy Morgan, Phila Ed Lafitte, Det Ed Walsh, Chi	32 32 32 29 21 27 38 36	5 6 6 6 6 6 6 6
Cy Falkenberg, Cleve Charlie Hall, Bos Walter Johnson, Wash Gene Krapp, Cleve Harry Krause, Phila Frank Lange, Chi Larry Pape, Bos Dixie Walker, Wash Ed Willet, Det Joe Wood, Bos	27 16 29 40 35 28 24 25 33	1 2 2 2 2 2 2 2 2 2 2 2 2 2 2 2 2 2 2 2	Eddie Plank, Phila Jack Powell, StL Eddie Cicotte, Bos Ray Collins, Bos Bill Donovan, Det Lefty George, StL Bob Groom, Wash Cy Morgan, Phila Ed Lafitte, Det Ed Walsh, Chi Willie Mitchell, Cleve	32 32 32 29 21 27 38 36 25	5 6 6 6 6 6
Cy Falkenberg, Cleve Charlie Hall, Bos Walter Johnson, Wash Gene Krapp, Cleve Harry Krause, Phila Frank Lange, Chi Larry Pape, Bos Dixie Walker, Wash Ed Willet, Det	27 16 29 40 35 28 24 25 33 38	1 2 2 2 2 2 2 2 2 2 2 2 2 2 3 3	Eddie Plank, Phila Jack Powell, StL Eddie Cicotte, Bos Ray Collins, Bos Bill Donovan, Det Lefty George, StL Bob Groom, Wash Cy Morgan, Phila Ed Lafitte, Det Ed Walsh, Chi	32 32 32 29 21 27 38 36 25 45	5 6 6 6 6 6 6 6
Cy Falkenberg, Cleve Charlie Hall, Bos Walter Johnson, Wash Gene Krapp, Cleve Harry Krause, Phila Frank Lange, Chi Larry Pape, Bos Dixie Walker, Wash Ed Willet, Det Joe Wood, Bos	27 16 29 40 35 28 24 25 33 38 38 26	1 2 2 2 2 2 2 2 2 2 2 2 2 2 2 3 3 3 3 3	Eddie Plank, Phila Jack Powell, StL Eddie Cicotte, Bos Ray Collins, Bos Bill Donovan, Det Lefty George, StL Bob Groom, Wash Cy Morgan, Phila Ed Lafitte, Det Ed Walsh, Chi Willie Mitchell, Cleve	32 32 32 29 21 27 38 36 25 45	5 6 6 6 6 6 6 6 6 9
Cy Falkenberg, Cleve Charlie Hall, Bos Walter Johnson, Wash Gene Krapp, Cleve Harry Krause, Phila Frank Lange, Chi Larry Pape, Bos Dixie Walker, Wash Ed Willet, Det Joe Wood, Bos Fred Blanding, Cleve	27 16 29 40 35 28 24 25 33 38 38 26 14 20	1 2 2 2 2 2 2 2 2 2 2 2 2 2 2 3 3 3 3 3	Eddie Plank, Phila Jack Powell, StL Eddie Cicotte, Bos Ray Collins, Bos Bill Donovan, Det Lefty George, StL Bob Groom, Wash Cy Morgan, Phila Ed Lafitte, Det Ed Walsh, Chi Willie Mitchell, Cleve Jack Coombs, Phila	32 32 32 29 21 27 38 36 25 45 24 38	5 5 6 6 6 6 6 6 9
Cy Falkenberg, Cleve Charlie Hall, Bos Walter Johnson, Wash Gene Krapp, Cleve Harry Krause, Phila Frank Lange, Chi Larry Pape, Bos Dixie Walker, Wash Ed Willet, Det Joe Wood, Bos Fred Blanding, Cleve Carl Cashion, Wash	27 16 29 40 35 28 24 25 33 38 38 26	1 2 2 2 2 2 2 2 2 2 2 2 2 2 2 3 3 3 3 3	Eddie Plank, Phila Jack Powell, StL Eddie Cicotte, Bos Ray Collins, Bos Bill Donovan, Det Lefty George, StL Bob Groom, Wash Cy Morgan, Phila Ed Lafitte, Det Ed Walsh, Chi Willie Mitchell, Cleve Jack Coombs, Phila	32 32 32 29 21 27 38 36 25 45 24 38	5 5 6 6 6 6 6 6 9

1911 American League Injury and Ejections Summary

		Games	
Dates	Player, Team	Missed	Description
Apr 19	Jack Lelivelt, Wash	12	Collision with SS George McBride
May 11	Jimmy Austin, StL	3	Struck by line drive hit by Frank Baker, Phila
May 11	Al Schweitzer, StL	23	Collision with SS Bobby Wallace
May 11	Bobby Wallace, StL	5	Collision with LF Al Schweitzer
May 11	Delos Drake, Det	13	Collision with SS Donie Bush
May 13	Eddie Collins, Phila	9	Injured sliding into second base
May 22	Russ Ford, NY	4	Hit by pitch thrown by Earl Hamilton, StL
May 23	Neal Ball, Cleve	7	Hit by pitch thrown by Bob Groom, Wash
May 23	Birdie Cree, NY	1	Collision with SS Jack Knight
May 23	Jack Knight, NY	5	Collision with LF Birdie Cree
May 26	Bris Lord, Phila	6	Collision with SS Jack Barry
May 26	Jack Barry, Phila	5	Collision with LF Bris Lord
June 1	Jack Lelivelt, Wash	21	Collision with SS George McBride
June 2	Frank Baker, Phila	1	Hit by pitch thrown by Russ Ford, NY
June 5	Eddie Cicotte, Bos	10	Collision with 1b Clyde Engle covering bunt
June 12	Harry Lord, Chi	2	Hit by line drive by Gabby Street, Wash
June 16	Hal Chase, NY	- 5	Collision with C Walter Blair chasing foul ball
June 16	Walter Blair, NY	10	Collision with 1b Hal Chase chasing foul ball
June 30	Clyde Engle, Bos	1	Ran into CF fence
July 23	Delos Drake, Det	31	Collision with SS Donie Bush
Aug 16	Harry Davis, Phila	15	Collision with C Ira Thomas chasing foul ball
Aug 16	Ira Thomas, Phila	14	Collision with 1b Harry Davis chasing foul ball
Aug 16	Frank Baker, Phila	1	Struck by line drive hit by Tris Speaker, Bos
Sept 4	Jim Delahanty, Det	1	Hit by pitch thrown by Gene Krapp, Cleve
Sept 8	Jack Knight, NY	5	Hit in face by line drive struck by Tex Jones, Chi
Injury su	mmary by team	<u>Injuries</u>	Games Missed
Detroit	5 5	3	
Philadelpl	nia	7	51
Washingto		2	33
St. Louis		3	31
New York		4	30
Boston		2	11
Cleveland		1	7
Chicago		1	2
			Ejections
Apr 23	Burt Shotton, StI		Argued strikeout call while batting
Apr 29	Jack Black, StL		Picked off at 1b, argued pickoff call
May 15	Les Nunamaker,		Argued BB call to batter, while catching
June 2	Les Nunamaker,		Argued strikeout call while batting
Aug 2	Willie Hogan, StI		Argued strikeout call while batting
Aug 6	Napoleon Lajoie,		Argued strikeout call while batting
Aug 15	Oscar Stanage, D		Argued BB call to batter, while catching
Sept 8	Bob Williams, N		Argued BB call to batter, while catching
Sept 18	Claude Derrick, I		Argued strikeout call while batting
•	•		- ~

Chicago 4, Washington 3 (12 innings)

Ping Bodie's RBI single in bottom of 12th gives Ed Walsh tough win over Senators

The surging Chicago White Sox (7-3) needed 12 innings to edge the slow-starting Washington Senators (4-6) in a hard-fought 4-3 win.

White Sox righthander Frank Lange battled with Washington's Dixie Walker, who lasted until the bottom of the 12^{th} against Chicago. Lange only allowed six hits over nine innings, but struggled with his control, walking eight, hitting two batters, and committing an error. Lange kept working his way out of trouble, however, before giving way to lefty Irv Young in the 10^{th} .

Walker also walked a tightrope throughout the entire game, giving up 14 hits, but stranding 11 ChiSox baserunners.

The Senators opened the scoring in the fourth on an RBI single by Clyde Milan, who drove in George McBride, who had walked to lead off the inning. Chicago responded with two runs in the fourth on a sac fly by Ping Bodie and a squeeze play by Amby McConnell that scored Nixey Callahan to put Chicago ahead 2-1. Washington evened the game in the 8th on a RBI double by Bill Cunningham, but the White Six regained the lead in the bottom of the frame on an RBI single by McConnell, his second RBI of the game. The Senators tied the game 3-3 in the ninth when Germany Schaefer, aboard via an error by McConnell, scored on a sac fly by Doc Gessler.

Walsh soldiered on in scoreless fashion until the bottom of the 12th when 3b Harry Lord led off with a single and was sacrificed to second by Nixey Callahan. Washington brought in Dolly Gray, in relief, but Ping Bodie, the first batter Gray faced, singled Lord home to win the game 4-3. White Sox ace Ed Walsh, working on only one day's rest after beating New York 5-4 on April 21, was the winner, retiring the Senators in order in the top of the 12th inning.

Nixey Callahan had three hits for the White Sox, who won their third in a row and their seventh win in their past eight games.

Washington	<u>AB</u>	<u>R</u>	<u>H</u>	RBI	<u>Chicago</u>	AB	R	<u>H</u>	RBI
Milan cf	6	0	2	1	McIntyre rf	6	0	2	0
Schaefer 1b	5	1	2	0	H. Lord 3b	6	2	2	0
Elberfeld 3b	5	0	0	0	Callahan lf	5	2	3	0
Gessler rf	3	0	1	0	Bodie cf	4	0	2	2
T. Walker lf	5	0	0	1	McConnell 2b	4	0	1	2
G. McBride ss	5	2	1	0	S. Collins 1b	5	0	2	0
Cunningham 2b	4	0	1	1	Tannehill ss	5	0	0	0
Street c	2	0	1	0	Sullivan c	3	0	0	0
Dix. Walker p	3	0	0	0	Zeider ph	1	0	0	0
Total	38	3	8	3	Block c	1	0	1	0
					Mullen pr	0	0	0	0
					Payne c	0	0	0	0
					Lange p	3	0	0	0
					Dougherty ph	1	0	1	0
					Barrows ph	1	0	0	0
					Total	36	4	14	4

Washington 000 100 011 011 - 3 **Chicago** 000 200 010 001 - 4

E – Dix. Walker, Cunningham; Lange, McConnell, Sullivan. PB -Sullivan. LOB - Washington 12, Chicago 11. 2b - Cunningham; McIntyre, H. Lord, S. Collins. 3b – Gessler. SB – Milan, Gessler, McBride; Callahan, Bodie. CS – Milan, Elberfeld, T. Walker, Cunningham. BB – Schaefer, Elberfeld, Gessler 2, McBride, Cunningham, Street 2; Bodie. HBP - Cunningham, Street (by Lange). Sac - Dix Walker 2, Gessler; McConnell, Callahan. SF – T. Walker; Bodie. GIDP - Elberfeld 2; H. Lord. OF assist - T. Walker (threw out Bodie at home in sixth inning).

Washington Dix Walker L 1-1	<u>IP</u> 11.1	<u>Н</u> 13	<u>R</u> 4	<u>ER</u> 4	<u>HR</u> 0	<u>BB</u> 1	<u>so</u> 3
Chicago	<u>IP</u>	<u>H</u>	<u>R</u>	ER	HR	BB	<u>so</u>
Lange	9.0	6	3	2	0	8	7
I. Young	2.0	2	0	0	0	0	0
Walsh W 3-1	1.0	0	0	0	0	0	2

WP- I. Young. HB - Lange (hit Cunningham, Street).

Detroit 12, New York 11

Tigers capture back-and-forth victory with pair of runs in bottom of ninth

The Detroit Tigers (7-5) moved into a three way tie for second place, edging third place New York (6-6) in a see-saw game that saw the Tigers score two in the in the bottom of the ninth to take a 12-11 come-from-behind win.

The Tigers jumped out to a 2-0 lead in the bottom of the first on a two-run HR by Sam Crawford's third HR of the season, a two-run shot off Highlander starter Andy Coakley. New York rebounded two innings later when Coakley singled home 2b Otis Johnson and C Jeff Sweeney to tie the game at two apiece, and took a 3-2 lead in the fourth when Hal Chase, aboard via an error, scored when Tiger starter Jack Lively issued a bases-loaded walk to Otis Johnson.

The Tigers regained the lead in the sixth 5-3, with three runs, but saw New York pour across five runs in the top of the seventh, including an RBI double by Birdie Cree and a two-run single by Jack Knight. Detroit answered back with five runs in the bottom of the seventh, led by a two-run double by Crawford and an RBI double by 3b George Moriarity, retaking the lead at 10-8.

New York was still not finished, however, with Harry Wolter hitting a two-run 3b in the 8th, as the Highlanders once again seized the lead 11-10.

In the bottom of the ninth, Moriarity singled to lead off for the Tigers and moved to second on an error by Birdie Cree. After being sacrificed to third, Moriarity scored on a sac fly by pinch-hitter Chick Lathers to tie the game. Then, with two out, C Charlie Schmidt, LF Davy Jones and SS Donie Bush hit consecutive singles off reliever Hippo Vaughn, with Bush's single scoring Schmidt with the game winner in hard-fought Tiger win.

<u>New York</u>	AB	R	<u>H</u>	RBI	<u>Detroit</u>	AB	R	<u>H</u>	RBI
Daniels cf	5	1	2	1	D. Jones lf	5	1	2	0
Wolter rf	5	2	1	3	Bush ss	6	2	4	1
Chase 1b	5	1	1	1	Cobb cf	4	3	2	0
Cree lf	5	1	2	2	Crawford rf	2	2	2	5
Knight ss	5	0	2	1	Delahanty 1b	4	1	1	2
Hartzell 3b	4	0	1	0	Moriarity 3b	5	2	2	1
O. Johnson 2b	2	2	1	1	O'Leary 2b	4	0	2	2
Sweeney c	5	2	2	0	Stanage c	3	0	0	0
Coakley p	3	1	2	2	Willet p	1	0	1	0
<u>Dolan ph</u>	1	1	1	0	Lathers ph	0	0	0	1
Total	40	11	15	11	Lively p	2	0	0	0
					Schmidt c	<u>3</u>	1	1	0
					Total	39	12	17	12

New York 002 100 530 - 11

Detroit 200 003 502 - 12 two outs when winning run scored

E – Sweeney (catcher's interference), Vaughn; Bush. LOB – New York 7, Detroit 9 . 2B – J. Sweeney, Cree; Cobb 2, Crawford, Moriarity. 3B – Wolter. HR – Crawford (3, one on). SB - O. Johnson. BB – Hartzell, O. Johnson 3; D. Jones, Crawford 2 (one intentional). Sac – O'Leary, Delahanty. SF – Crawford, Lathers. GIDP – J. Sweeney 2; Bush. PB – J. Sweeney.

<u>New York</u> Coakley Vaughn L 1-1	<u>IP</u> 7.0 1.2	<u>H</u> 13 4	10 2	<u>ER</u> 9 2	HR 1 0	BB 2 1	3 0
<u>Detroit</u> Lively Willet W 2-1	<u>IP</u> 6.2 2.1	<u>H</u> 10 5	<u>R</u> 8 2	<u>ER</u> 7 2	HR 0 0	<u>BB</u> 3 1	SO 0

Cleveland 2, Washington 1

Naps Cy Falkenberg throws no-hitter to edge Senators Dolly Gray in tense battle

The surging Cleveland Naps (13-5) won behind righthander Cy Falkenberg, who no-hit the Washington Senators (8-10) by a 2-1 score. Falkenberg's pitching gem gave the Naps their sixth win in a row and a three-game series sweep over the Senators. The game was a tight pitcher's duel between Falkenberg and Nats righthander Dolly Gray, suffered a tough loss via an error by LF Tilly Walker in the eighth inning.

The Senators scored in the top of the first when 2b Kid Elberfeld walked with two out, stole second, advanced to third on a wild pitch, and scored on a passed ball by Cleveland C Gus Fisher. The Naps countered in the bottom of the inning when 2b Neal Ball doubled home Jack Graney to tie the score. Neither Falkenberg nor Gray gave up another run until the 8th, when Nap CF Joe Jackson led off with a walk. The next batter, Nap Lajoie, then singled to left, advancing Jackson to second. Senators LF Tilly Walker allowed the ball to get past him and the streaking Jackson scored on Walker's error, giving Cleveland a 2-1 lead.

In the ninth, Falkenberg walked leadoff man Clyde Milan, who was sacrificed to second, but was left stranded when Falkberg retired Elberfeld and Doc Gessler for the win and the no-hit game. Falkenberg struck out four and walked four in throwing his no-hitter.

<u>Washington</u>	AB	<u>R</u>	<u>H</u>	RBI	Cleveland	AB	<u>R</u>	<u>H</u>	<u>RBI</u>
Milan cf	3	0	0	0	Graney lf	4	1	2	0
Schaefer 1b	3	0	0	0	Olson ss	4	0	1	0
Elberfeld 2b	2	1	0	0	J. Jackson cf	3	1	1	0
Gessler rf	3	0	0	0	Easterly 1b	3	0	1	0
T. Walker lf	3	0	0	0	a-Lajoie 1b	1	0	1	0
G. McBride ss	3	0	0	0	Ball 2b	4	0	1	1
Conroy 3b	3	0	0	0	Birmingham cf	4	0	1	0
Street c	3	0	0	0	Turner 3b	3	0	1	0
D. Gray p	3	0	0	0	R. Fisher c	2	0	0	0
Total	26	1	0	0	Falkenberg p	3	0	0	0
					Total	31	2	9	1

Washington 100 000 000 - 1 Cleveland 100 000 01x - 2

E – T. Walker. **LOB** – Washington 3, Cleveland 4. **2b** – Ball. **3b** – J. Jackson. **SB** – Elberfeld 2, Gessler. **BB** – Elberfeld 2, Milan, Gessler; Turner. **HBP** – R. Fisher (by Gray). **Sac** – G. Schaefer. **OF** assist - Gessler (threw out Ball at home in first inning), Milan (threw out Easterly at home in sixth inning).

Washington D. Gray L 0-2	<u>IP</u> 8.0	<u>Н</u> 9	<u>R</u> 2	<u>ER</u> 1	<u>HR</u> 0	<u>BB</u>	<u>SO</u> 3
Cleveland	<u>IP</u>	<u>H</u>	<u>R</u>	ER	HR	<u>BB</u>	<u>so</u>
Falkenberg W 1-1	9.0	0	1	0	0	4	4

HB - Gray (hit R. Fisher).

May 2

Boston 6, Chicago 5

Red Sox rally for three in bottom of ninth for exciting comeback victory

Boston (10-10) won their fifth straight game, rallying for three runs in the bottom of the ninth to upend Chicago (10-10). The win moved both teams into a three-way tie for third place, with Washington, five games behind the front-running Cleveland Naps (15-5).

Frank Lange started for the visiting White Sox and gave up 13 hits over the first eight innings and walked two batters, but was able to hold to a 5-3 lead entering the ninth. After retiring Harry Hooper to start the bottom of the ninth, Lange's control problems re-emerged, walking Clyde Engle and Tris Speaker and then surrending an RBI single to Duffy Lewis to cut the ChiSox lead to one run. Reliever Fred Olmstead then entered the game and gave up a two-run double to Larry Gardner, the first batter he faced, giving the Red Sox a 6-5 walkoff win.

Boston's Charlie (Sea Lion) Hall won, in relief while Chicago starter Lange absorbed the loss. Duffy Lewis had three hits and a pair of RBI for Boston.

<u>Chicago</u>	AB	<u>R</u>	<u>H</u>	RBI	<u>Boston</u>	AB	<u>R</u>	<u>H</u>	<u>RBI</u>
McIntyre rf	4	0	0	0	Hooper rf	5	0	1	0
H. Lord 3b	5	0	1	0	Engle 1b	4	2	2	0
Callahan If	4	0	0	0	Speaker cf	3	2	1	0
Bodie cf	4	0	1	0	D. Lewis lf	5	2	3	2
McConnell 2b	4	3	2	0	L. Gardner 3b	5	0	2	2
Zeider 1b	3	0	2	1	Myers 2b	3	0	1	1
Tannehill ss	2	0	0	2	Yerkes ss	4	0	2	1
Payne c	4	1	1	1	Carrigan c	3	0	0	0
Lange p	4	1	1	0	Karger p	3	0	1	0
Total	34	5	8	5	Madden ph	1	0	0	0
					Total	35	6	13	6

Chicago 011 101 010 - 5

Boston 000 200 103 - 6 1 out in bottom of 9th inning

E – McConnell; Carrigan, Yerkes. **PB** – Payne; Carrigan. **LOB** – Chicago 6, Boston 9. **2b** – McConnell; Hooper, Yerkes, L. Gardner. **HR** - Payne. **SB** - Callahan. **CS** - Myers. **BB** – McIntyre, Callahan; Engle, Speaker 2, Carrigan. **Sac** – Zeider, Tannehill; Myers, D. Lewis. **GIDP** - Myers.

Chicago Lange L 1-2 Olmstead	<u>IP</u> 8.1 0.0	<u>Н</u> 13 1	<u>R</u> 6 0	ER 5 0	HR 0 0	BB 4 0	3 0
Boston Karger C. Hall W 2-1	<u>IP</u> 8.0 1.0	<u>Н</u> 8 0	<u>R</u> 5 0	<u>ER</u> 3 0	HR 1 0	BB 2 0	SO 5 0

WP-I. Young. HB - Lange (hit Cunningham, Street).

May 7

Boston 8, New York 7

Red Sox Duffy Lewis goes 6-6, doubles home winning run in ninth in see-saw battle

Boston (14-10) ran their win streak to nine in a row with a stirring comeback win to overcome the New York Highlanders (10-14), who fell into seventh place. The Red Sox, three games behind Cleveland, held onto third place while New York fell seven games behind.

NY LF Birdie Cree put the Highlanders on the board in the first with an RBI single but Boston answered with a two-run double in the first by Tris Speaker. With the score tied at three apiece, Highlander RF Harry Wolter singled home pitcher Ray Fisher to put NY in front 4-3 in the fourth, but Boston retook the lead the fifth on a home run by Duffy Lewis and RBI singles by pitcher Ray Collins and Harry Hooper. NY once again surged into the lead in the sixth on an RBI triple by Bert Daniels, who scored on Wolter's second RBI of the game. Boston once again grabbed the lead in the bottom of the ining on an RBI single by Larry Gardner, making it 7-6.

In the top of the ninth, the Highlanders took the lead for the fifth time in the game when Hal Chase, aboard via an error by 2b Heinie Wagner, moved to third on a double by Cree and was squeezed home by Jack Knight, tying the game at 7-7. In the bottom of the ninth, Steve Yerkes led off with a single for Boston and, after moving to second and third on grounders, scored on Hooper's single with two out in the bottom of the ninth.

Hooper, with a 6-6 outing, was the star of the game. His six-hit performance included a double and the game-winning hit in the ninth. Red Sox LF Duffy Lewis had double and his second home run of the season. For New York, Cree had double, a triple, and drove in three runs while CF Bert Daniesl had three hits, including an RBI triple.

The winning pitcher, in a sloppy outing, was Ray Collins, New York's Ray Fisher lost his fifth straight game to start the season.

New York	AB	R	H	RBI	Boston	AB	R	<u>H</u>	RBI
Daniels cf	5	2	3	1	Hooper rf	6	1	6	2
Wolter rf	4	0	2	2	Engle 1b	5	1	0	0
Chase 1b	5	2	2	0	Speaker cf	5	1	2	2
Cree lf	5	1	3	2	D. Lewis lf	5	2	3	1
Knight ss	4	0	2	2	L. Gardner 3b	4	0	1	1
Hartzell 3b	5	0	1	0	H. Wagner 2b	4	0	0	0
E. Gardner 2b	5	0	0	0	Yerkes ss	3	2	1	1
Sweeney c	4	0	0	0	Carrigan c	5	1	1	0
R. Fisher p	4	2	1	0	R. Collins p	4	0	2	1
Total	41	7	14	57	Total	41	8	15	8

New York 102 102 001 - 7

Boston 201 031 001 - 8 *2 out in bottom of 9*th *inning*

E – E. Gardner; R. Collins, Wagner. LOB – New York 8, Boston 9. 2b – Chase, Cree; Speaker, Lewis. 3b - Cree. HR – Lewis (2). SB – Chase, Cree; L.Gardner. CS - Wolter. BB – Wolter; L. Gardner, Wagner, Yerkes, R. Collins. Sac- Knight. SF - Yerkes. GIDP – Chase.

New York R. Fisher L 0-5	<u>IP</u> 8.2	<u>Н</u> 15	<u>R</u> 8	<u>ER</u> 7	<u>HR</u> 1	<u>BB</u> 4	SO 5
Boston R. Collins w 2-1	<u>IP</u> 9.0	<u>H</u> 14	<u>R</u> 7	<u>ER</u> 5	<u>HR</u>	<u>BB</u>	<u>so</u>

May 16

Philadelphia 1, Cleveland 0

Nap lefty Willie Mitchell hands A's Cy Morgan first defeat; Cleveland rises to top in standings

Cleveland's Willie Mitchell tossed a five-hit shutout to finish a three-game series sweep over Philadelphia (21-12) and lift the Naps (22-11) atop the standings, a game ahead of the A's and Boston.

Mitchell (3-1) only allowed five hits in the shutout win, including doubles by Bris Lord and Jack Barry. The Cleveland lefty did not walk a single batter. No A's batter was able to advance as far as third base. Philadelphia's Cy Morgan held the Naps scoreless until the ninth, when Nap Lajoie singled to lead off, moved to second on a sacrifice, and two batters later, scored on a two-out single by C Gus Fisher. The loss was the first of the season for Morgan (6-1) and the third win of the campaign for Mitchell. Morgan gave up eight hits, three by Lajoie, all singles.

The A's entered the three-game series with a one game lead over Cleveland and left one game behind the Naps. For Cleveland, the sweep of the A's was a rebound after being shut out in the final two games of a three-game series against Boston by lopsided scores of 12-0 and 14-0.

<u>Philadelphia</u>	AB	R	<u>H</u>	RBI	Cleveland	AB	<u>R</u>	H	RBI
B. Lord lf	4	0	2	0	Graney lf	4	0	1	0
Oldring cf	4	0	0	0	Olson ss	4	0	0	0
Baker 3b	4	0	1	0	J. Jackson rf	4	0	2	0
Murphy rf	4	0	0	0	Stovall 1b	4	0	1	0
McInnis 1b	4	0	0	0	Lajoie 2b	4	2	3	0
Derrick 2b	4	0	0	0	Birmingham cf	2	0	0	0
Barry ss	3	0	1	0	Turner 3b	4	0	0	0
Livingstone c	3	0	1	0	G. Fisher c	4	0	1	1
C. Morgan p	3	0	0	0	W. Mitchell p	3	0	0	0
Total	33	0	5	0	Total	33	1	8	1

Philadelphia 000 000 000 - 0

Cleveland 000 000 001 -1 *2* out in bottom of ninth when winning run scored

E – C. Morgan; Graney, Turner. LOB – Philadelphia 6; Cleveland 7. 2b - B. Lord, Barry. BB – Birmingham. SB – Lajoie. Sac – Birmingham. GIDP – Birmingham.

Philadelphia	<u>IP</u>	<u>H</u>	<u>R</u>	ER	<u>HR</u>	<u>BB</u>	<u>so</u>
C. Morgan L 6-1	8.2	8	1	1	0	1	7

 Cleveland
 IP
 H
 R
 ER
 HR
 BB
 SO

 W. Mitchell W 1-0
 9.0
 5
 0
 0
 0
 0
 0
 3

Cleveland 4, Chicago 3 (16 innings)

Naps Vean Gregg throws nine hitless innings to gain win

Cleveland (28-16) outlasted slumping Chicago (19-25) in a marathon contest that showcased undefeated lefty Vean Gregg (7-0) at his best, allowing nine hits over the first seven innings and no hits for the final nine innings for a 4-3, 16-inning win over Chicago's Jim Scott.

Chicago opened the scoring in the fourth with a home run by Nixey Callahan. After Nap 3b Terry Turner tied things in the bottom of the inning with an RBI triple, the White Sox took a 3-1 lead in the fifth, when 3b Harry Lord and Callahan both singled runs home. Naps 1b George Stovall got a run back in the bottom of the fifth and the score remained 3-2 in favor of Chicago until the eighth, when Terry Turner hit a second run-scoring triple to tie the game at three apiece.

Starting in the eighth inning, Gregg buckled down and did not allow a hit the remainder of the 16-inning game. He retired 13 in a row from the 8th through 11th innings before walking Marty McIntyre, who stole second, only to be stranded. Gregg then retired 11 more in a row before walking Shano Collins in the 16th, with Collins thrown out trying to steal second.

Gregg's opponent, Jim "Death Valley" Scott, meanwhile, demonstrated dogged determination as the game moved along. Scott shut out the Naps from the eighth until the 16th, when Joe Jackson singled with one out and, after moving to second on a single by George Stovall, scored on an RBI single by Joe Birmingham to win the game for Cleveland The loss dropped Scott to 4-5, his third loss in a row.

Cleveland totaled 18 hits in the victory, with Terry Turner, with his two RBI triples, leading the way going 4-7. Joe Birmingham and George Stovall each had three hits. For Chicago, Nixey Callahan had three of the White Sox nine hit, one of them his fourth inning home run.

<u>Chicago</u>	AB	<u>R</u>	<u>H</u>	RBI	Cleveland	AB	<u>R</u>	<u>H</u>	RBI
McIntyre rf	5	1	0	0	Graney lf	7	1	1	0
H. Lord 3b	7	0	2	1	Olson ss	7	0	2	0
Callahan If	7	1	3	2	J. Jackson cf	5	1	2	0
Bodie cf	7	0	1	0	Stovall 1b	8	0	3	1
McConnell 2b	7	0	1	0	Lajoie 2b	8	1	1	0
S. Collins 1b	7	0	1	0	Birmingham cf	7	1	3	1
Tannehill ss	5	0	0	0	Turner 3b	7	0	4	2
Payne c	6	1	1	0	S. Smith c	5	0	1	0
J. Scott p	5	0	0	0	Easterly ph-c	1	0	0	0
Total	56	3	9	3	Gregg p	7	0	0	0
					Total	62	2	9	4

Chicago 100 000 000 000 000 0 - 3

Cleveland 000 110 010 000 000 1-4 winning run scored with 2 outs in bottom of 16th

E – Payne; Olson. LOB – Chicago 8, Cleveland 16. 2b – H. Lord; Graney, Birmingham. 3b – Turner 2. 3b - Callahan (3). SB – McIntyre. CS – S. Collins, Callahan; J. Jackson. BB – McIntyre 2, S. Collins, Tannehill, Scott; Graney, Olson, Jackson 3 (one intentional), Easterly (intentional). HBP – Birmingham (by Gregg). GIDP – Tannehill; S.Smith, Turner. OF assist - McIntyre (threw out Turner at home in ninth inning).

<u>Chicago</u>	<u>IP</u>	<u>H</u>	<u>R</u>	<u>ER</u>	<u>HR</u>	$\mathbf{B}\mathbf{B}$	<u>SO</u>
Scott L 4-5	15.2	18	4	4	0	6	8
Cleveland	<u>IP</u>	<u>H</u>	R	<u>ER</u>	HR	BB	<u>so</u>
Falkenberg W 1-1	16.0	9	3	3	1	5	9

HB Gregg (hit Birmingham).

Washington 3, Philadelphia 2 (13 innings)

Senators Walter Johnson outduels A's Eddie Plank in extra-inning game

Washington ace Walter Johnson (7-4) snapped a three-game Philadelphia win streak, outpitching A's veteran Eddie Plank (4-4) to win 3-2 in an extra-inning game decided on a squeeze play in the bottom of the 13th

Johnson only allowed only four hits while striking out 10 batters while Plant gave up nine hits and walked three.

The Senators Doc Gessler broke open a scoreless game in the sixth with an RBI triple and then scored on a squeeze by Tilly Walker, giving Washington a 2-0 lead. Philadelphia tied the game in the ninth when Eddie Collins doubled home Stuffy McInnis and Rube Oldring, send the contest into extra innings. In the bottom of the 13th, Gessler singled and stole second, moved to third on a single by Tilly Walker, and then scored the winning run on a squeeze play by George McBride.

The loss cut the A's (31-14) lead in the American League to two games over Cleveland. Washington, meanwhile, climbed above .500 (23-22) to move within eight games of first.

<u>Philadelphia</u>	AB	R	H	RBI	Washington	AB	R	H	RBI
McInnis ss	6	1	1	0	Milan cf	6	0	2	0
Oldring cf	6	1	0	0	Schaefer 1b	6	0	2	0
E. Collins 2b	6	0	1	2	Elberfeld 2b	4	1	0	0
Baker 3b	5	0	2	0	Gessler rf	4	2	2	1
Murphy rf	5	0	0	0	T. Walker lf	5	0	1	0
H. Davis 1b	3	0	0	0	McBride ss	5	0	1	1
Strunk lf	4	0	0	0	Conroy 3b	5	0	1	0
Thomas c	3	0	0	0	Street c	5	0	0	0
Plank p	5	0	0	0	W. Johnson p	5	0	0	0
Total	43	2	4	2	Total	45	3	9	1

Philadelphia 000 000 000 000 0-2

Washington 000 002 000 000 1-3 1 out in bottom of 13th when winning run scored

E -W.Johnson, Milan. LOB - Philadelphia 7; Washington 7. 2b - McInnis, E. Collins. 3b - Gessler. BB - H. Davis 2, Strunk, Thomas 2; Elberfeld, Gessler 2. SB - Strunk; Schaefer, Gessler. CS - Baker. HBP - Elberfeld (by Plank). Sac - T. Walker, McBride. GIDP - Thomas; Gessler.

Philadelphia	<u>IP</u>	H	R	ER	HR	BB	<u>SO</u>
Plank L 4-4	12.2	9	3	3	0	3	7
Washington	<u>IP</u>	<u>H</u>	<u>R</u>	ER	HR	BB	<u>SO</u>
W. Johnson W 7-4	13.0	4	2	1	0	5	10

HB - Plank (hit Elberfeld)

St. Louis 12, Boston 11 (11 innings)

Al Schweitzer's steal of home climaxes determined St. Louis comeback victory

Cellar-dwelling St. Louis (14-42) snapped a six-game losing streak and surprised third-place Boston (31-25) with a remarkable comeback win, capped by 11th inning heroics by CF Al Schweitzer.

With the game tied in the top of the 11th, Schweitzer led off the inning with a single off Boston ace Joe Wood, who came on in relief in 8th inning. Schweitzer then stole second and third and wound up stealing home on a botched squeeze play by Paul Krichell. Joe Lake, on in relief for starter Red Nelson, ran into trouble in the bottom of the 11th after Larry Gardner singled and Billy Purtell followed with another single, with an error by 2b Frank LaPorte moving Gardner to third. Lake was able to get out of the jam, however, holding on the the win.

Earlier in the game, Browns RF Paul Meloan hit a grand slam home run off Boston starter Marty McHale, who was raked for nine runs, five of them unearned, in seven innings. Wood took over in the eighth, but was not very effective, giving up five hits and three runs, including the game-winner, in four innings, taking the loss to drop his record to 6-7. St. Louis starter Red Nelson, bombed in five of his last six outings, only lasted five innings, giving up 10 hits and eight runs before giving way to Lake.

Boston's Billy Purtell was 4-6 and drove in six runs with a three-run homer, a two-run double and an RBI single. SS Steve Yerkes had four hits for Boston. Red Sox RF Harry Hooper was brilliant on defense, throwing out Schweitzer and LaPort at home in the sixth and seventh innings.

St. Louis	AB	R	<u>H</u>	RBI	<u>Boston</u>	AB	R	<u>H</u>	RBI
Meloan cf	5	3	2	4	Hooper rf	6	1	2	1
Austin 3b	4	1	0	0	Engle 1b	6	0	1	0
Black 1b	5	0	1	2	Speaker cf	5	2	1	0
LaPorte 2b	5	0	3	3	D. Lewis lf	6	2	3	0
Hogan lf	6	2	1	0	L. Gardner 3b	5	2	2	1
Schweitzer cf	6	3	3	0	Purtell 2b	6	3	4	6
Wallace ss	4	2	1	1	Yerkes ss	6	1	4	1
Krichell c	5	1	1	0	R. Williams c	6	0	1	1
R. Nelson p	2	0	0	0	McHale p	3	0	0	0
Murray ph	0	1	0	0	Riggert ph	1	0	0	1
<u>Lake p</u>	3	0	2	0	<u>Wood p</u>	<u>1</u>	0	0	0
Total	45	12	14	10	Total	52	12	18	11

St. LouisBoston **040 004 120 01-12**005 030 300 00- 11

E -Krichell, LaPorte; R. Williams, McHale, Speaker. LOB - St. Louis 8, Boston 8. 2b - Meloan, LaPOrte, Schweitzer; D.Lewis. 3b - L. Gardner, Purtell. HR - Meloan, grand slam (1). BB - Meloan, Austin 2, Wallace, Krichell, Murray; Speaker, L. Gardner. SB - Schweitzer 3, inc. steal of home, Austin; D. Lewis. CS - Hogan. Sac - Black, Wallace. HBP - LaPorte (by McHale). GIDP - Speaker. OF assists - Speaker (threw out LaPorte at home in sixth), Hooper 2 (threw out Schweitzer at home in sixth, threw out LaPorte at home to end seventh).

St. Louis	<u>IP</u>	<u>H</u>	<u>R</u>	ER	HR	BB	<u>SO</u>
R.Nelson	5.0	10	8	8	0	2	5
Lake W 4-5	6.0	8	3	3	0	0	0
Boston	IP	<u>H</u>	R	ER	HR	BB	<u>so</u>
McHale	7.0	9	9	4	1	4	4
Wood L 6-7	4.0	5	3	3	0	2	3

HB McHale (LaPorte).

June 10

Washington 5, Chicago 4 (11 innings)

Senators win wild game in Chicago; Germany Schaefer goes 5-6

Fourth-place Washington (28-28) outfought Chicago (25-31, tied for seventh place) in a wild extra-inning affair that went back and forth before Senators pulled out the win. The win was the third victory in the last four games for Washington and snapped a three-game Chicago win streak.

Senators CF Clyde Milan had the first and last say in the game. Milan led off the game with a home run off Chicago starter Jesse Baker and doubled home C John Henry with the game winner in the 11th.

Both teams scored twice in the first inning, including Milan's home run. Chicago took a 4-3 lead in the seventh on an RBI double by Harry Lord, but Washington tied the game in the eighth after Doc Gessler singled, stole second, went to third on an error and scored on a single by Wid Conry. In the 11th, Henry singled with one out and scored two batters later on Milan's RBI double.

Chicago starter Jesse Baker (0-2) gave up 15 hits to the Senators, nine of them to Milan and Schaefer, the numbers one and two hitters in the Washington lineup. Milan was 4-5 and Schaefer was 5-6, all singles, scoring a run, driving in a run and stealing two bases. On the basepaths, Washington stole seven bases off Chicago c Billy Sullivan. Washington's Bob Groom went all the for the Senators, striking out nine, while evening his record at 6-6.

Chicago's Harry Lord was 4-5 with an RBI double and two stolen bases. Baker struck out 10 Senators while going the distance for the loss.

<u>Washington</u>	<u>AB</u>	R	<u>H</u>	RBI	<u>Chicago</u>	<u>AB</u>	R	<u>H</u>	RBI
Milan cf	6	2	4	2	McIntyre rf	6	1	2	0
Schaefer 1b	6	1	5	1	H. Lord 3b	5	1	4	1
Elberfeld 3b	5	0	0	0	Dougherty lf	3	0	0	0
Gessler rf	4	0	1	0	Bodie cf	5	0	1	0
T. Walker lf	5	1	1	1	S. Collins 1b	5	0	0	1
G. McBride ss	4	0	0	0	Zeider 2b	5	0	3	1
Conroy 3b	5	0	2	1	Tannehill ss	5	0	0	0
Henry c	5	1	2	0	Sullivan c	2	2	0	0
Groom p	5	0	0	0	Callahan ph	1	0	1	0
Total	45	5	15	5	Baker p	2	0	0	0
					Block ph	1	0	0	0
					Total	40	4	14	2

Washington 210 200 010 01 -5 Chicago 200 010 100 00 - 4

E – Gessler, Schaefer; Sullivan. LOB - Washington 9, Chicago 9. 2b – Milan; H. Lord, Bodie. HR – Milan (4). SB – Milan, Schaefer 2, Gessler, T. Walker, Conroy; H. Lord 2. CS – Milan, , Schaefer; H. Lord, Zeider. BB – Gessler, McBride; Dougherty 2, Sullivan 2. Sac – Baker 2. GIDP - Henry.

Washington	<u>IP</u>	<u>H</u>	<u>R</u>	<u>ER</u> 3	<u>HR</u>	<u>BB</u>	SO
Groom W 6-6	11.0	11	3		0	4	9
<u>Chicago</u> Baker L 0-2	<u>IP</u> 11.0	<u>Н</u> 15	<u>R</u> 5	<u>ER</u> 5	<u>HR</u>	<u>BB</u>	<u>SO</u>

June 21

Detroit 7, Boston 6

Cobb steals home in bottom of ninth for winning run as Tigers win tough battle with Red Sox

The Detroit Tigers (33-33) reached .500 in dramatic fashion with CF Ty Cobb stealing home with two outs in the bottom of the ninth to beat Boston (36-30) by a 7-6 score. The win moved Detroit into third place, ten games behind the A's and Cleveland (both 42-23) and to within three games of Boston.

Detroit tallied three runs in the third to take a 3-1 lead as Boston starter Larry Pape served up a two-run homer to Cobb, his third homer of the campaign. After Boston tied the game in the fourth on RBI singles by Duffy Lewis and 2b Billy Purtell, Tiger LF Davy Jones put Detroit ahead 4-3 in the bottom of the inning with an RBI single. Boston re-tied the contest in the top of the sixth when *Larry Gardner stole home* in the front end of a double steal. In the seventh, Detroit took a 6-4 lead on an RBI single by Sam Crawford and a following RBI triple by Jim Delahanty, but Boston once again tied the game on RBI singles by Harry Hooper and Steve Yerkes in the eighth.

In the bottom of the ninth, with two out, Cobb tripled off Boston starter Larry Pape and then sprinted down the third base line to steal home, sliding past Les Nunamaker's tag, giving the Tigers a remarkable 7-6 win.

Detroit's Ed Willet got the win, improving to 10-3 for the season.

The loss was Boston's sixth in their past seven games and third in four games in Detroit. The Tigers, meanwhile, have won five of seven to get to the .500 plateau.

Boston	AB	R	<u>H</u>	RBI	<u>Detroit</u>	<u>AB</u>	R	<u>H</u>	RBI
Hooper rf	5	0	2	1	D. Jones lf	4	0	1	2
Engle 1b	3	0	0	0	Bush ss	5	1	0	0
Speaker cf	5	1	2	0	Cobb cf	4	3	2	2
D. Lewis lf	5	2	2	1	Crawford rf	4	1	2	1
L. Gardner 3b	2	2	0	0	Delahanty 2b	3	0	2	1
Purtell 2b	4	0	2	1	Moriarity 3b	3	0	0	0
Yerkes ss	3	1	1	2	Gainer 1b	4	0	0	0
Nunamaker c	3	0	0	0	Stanage c	4	2	2	0
Pape p	4	0	1	0	Willet p	4	0	1	0
Total	34	7	10	5	Total	35	7	10	6

Boston 010 201 020 - 6

Detroit 003 100 201 - 7 two outs when winning run scored in ninth inning

E – Engle; Speaker, L. Gardner. LOB – Boston 7, Detroit 7 . 2B – Stanage. 3B – D. Lewis; Cobb, Crawford, Delahanty. HR – Cobb (3). SB – L. Gardner (stole home in sixth), Purtell, Yerkes; Cobb 2 (stole home in ninth), Moriarity. CS - Speaker. BB – Engle, L. Gardner, Nunamaker (intentional); Cobb, Delahanty, Moriarity. Sac – Engle, Yerkes; D. Jones. GIDP – Yerkes. HBP – L. Gardner (by Willet).

Boston Pape L 3-5	<u>IP</u> 8.2	<u>H</u> 10	<u>R</u> 7	<u>ER</u> 4	<u>HR</u> 1	BB 3	<u>SO</u> 2
<u>Detroit</u> Willet W 10-3	<u>IP</u> 9.0	<u>H</u> 10	<u>R</u>	<u>ER</u> 5	<u>HR</u>	<u>BB</u>	<u>so</u> 2

 \boldsymbol{HB} - Willet (hit L. Gardner). Intentional BB - Willet (walked Nunamaker.

Washington 12, Boston 8 (10 innings)

Senators overcome 7-3 deficit, score three in ninth, four in 10^{th} to celebrate Independence Day with remarkable comeback win

Washington (38-40), tied for fourth place with New York, pulled to within a game of third place Boston (39-39), jolting the slumping Red Six with a 12-8 win extra-inning victory that saw the Senators shoot off some fireworks of their own, scoring three runs in the ninth to tie and then go on to win with four more runs in the 10^{th} inning.

After the Senators took a 2-0 lead in the top of the first, Boston looked like they were on their way to an easy win, pounding Washington starter Dixie Walker for three runs in the bottom of the first and four more runs in the third. Ahead 8-3 going into the final three innings, Boston's Ed Karger began to show signs of slipping, giving up aseventh inning home run to Wid Conroy, his first of the year, and then surrendering another run in the 8th on a Conroy RBI single. Things really fell apart for Karger in the ninth, when Washington tied the game at eight runs apiece when Bill Cunningham tripled home two runs. Doc Gessler followed with a sac fly to tie things up and send the game into extra innings.

In the top of the 10th, with Jack Killalay on in relief for Boston, Conroy walked with one out and then Boston SS Steve Yerkes misplayed a potential double play ball into an error, allowing John Henry to reach first. Killalay retired Warren Miller on a force play for the second out, but then Clyde Milan, who had five hits in the game, doubled home Conroy and Yerkes to give Washington a 10-8 lead. Base hits by RBI Germany Schaefer and Bill Cunningham followed to stretch the lead to 12-8, which was the final score.

For the victorious Senators, Cunningham had four RBIs, including a double and a triple. Schaefer, 3-5, triples and scored twice. Walter Johnson, who came on in extra innings, got the win.

The Senators finished the four game series at Boston with three wins in four games, after ending June with a four-game sweep at Philadelphia. Boston's slump, meanwhile, continued, suffering their $13^{\rm th}$ loss in the last seventeen games.

Washington	AB	R	H	RBI	<u>Boston</u>	AB	R	H	RBI
Milan cf	5	3	5	2	Hooper rf	6	2	3	1
Schaefer 1b	4	3	3	1	Engle 2b	6	1	1	0
Cunningham 2b	6	2	3	4	Speaker cf	5	1	1	1
Gessler rf	4	1	2	2	D. Lewis lf	5	0	1	2
T. Walker lf	5	0	1	1	L. Gardner 3b	6	1	2	0
McBride ss	5	0	1	0	Bradley 1b	5	1	2	0
Conroy 3b	4	2	2	2	Yerkes ss	5	1	2	1
Henry c	5	0	0	0	R. Williams c	3	1	0	0
Dix Walker p	3	0	0	0	Karger p	4	0	1	2
W. Miller ph	1	1	0	0	Myers ph	1	0	0	0
W. Johnson p	1	0	0	0	Total	46	8	13	7

Total 43 12 17 12

Washington 201 000 113 4 - 12 Boston 304 010 010 0 - 8

E – Dix Walker, McBride; Speaker, Yerkes. LOB – Washington 8, Boston 11. 2b – Milan, Cunningham 2. 3b – Schaefer; Speaker. HR – Conroy (1). SB – Schaefer, Cunningham, Conroy; Riggert 2. CS - Milan. BB – Schaefer 2, Conroy; Speaker, R. Williams. HBP – R. Williams (by Dix Walker), D. Lewis (by Gray). SF – Gessler 2. GIDP – T. Walker

<u>Washington</u>	<u>IP</u>	<u>H</u>	<u>R</u>	ER	HR	BB	<u>SO</u>
Dix Walker	2.1	7	7	6	0	1	0
Gray	5.2	3	1	1	0	1	3
W. Johnson W 12-7	2.0	0	0	0	0	0	0
<u>Boston</u>	<u>IP</u>	<u>H</u>	R	ER	HR	BB	<u>SO</u>
<u>Boston</u> Karger	<u>IP</u> 8.1	<u>Н</u> 14	<u>R</u> 8	<u>ER</u> 7	<u>HR</u> 1	<u>BB</u> 2	<u>SO</u> 6
		_	_				
Karger	8.1	14	8	7	1	2	6
Karger C. Hall	8.1 0.2	$1\overline{4}$ 0	8	7	1	2	6

HB - Dix Walker (hit R. Williams), Gray (hit D. Lewis). **WP** - Gray.

Washington 12, Cleveland 11 (10 innings)

Senators fight back to overcome 10-0 deficit to capture finale of horrendous series against Naps

In what looked like it was going to be a fourth-straight lopsided loss to second-place Cleveland (53-41), the sixth-place Senators (45-49) fell behind by 10 runs going into the bottom of the second inning, but somehow rallied to tie the game and emerge with a 12-11 win over second-place Cleveland (53-41).

Visiting Cleveland broke out with a seven-run first inning, highlighted by a three-run homer by starter Gene Krapp. The Indians added three more in the top of the second on consecutive RBI singles by Joe Birmingham, Nap Lajoie, and Terry Turner, extending their lead into what looked like an insurmountable 10-0 margin.

The Senators counterattacked with five runs in the bottom of the second on three straight hits by Jack Lelivelt, Bill Cunningham, and George McBride, followed by a walk to starter Tom Hughes and back-to-back errors by Krapp and Napoleon Lajoie, making the score 10-5. Two innings later, Washington put another four runs on the board on two-run singles by Doc Gessler and McBride, to pull to within one run and then tied the game in the fifth when Germany Schaefer squeezed Hughes home with the tying run.

Cleveland regained the lead 11-10 in the top of the sixth on another RBI single by Birmingham, but Washington rebounded once more, in the seventh, tying the game on an RBI single by Schaefer.

In the bottom of the 10^{th} , against Cy Falkenberg, who entered the game in relief for Krapp after the fourth, Kid Elberfeld drew a base on balls and moved to second on a single by Gessler. Cunningham doubled Gessler home, climaxing an incredible comeback and dealing Cleveland a stuffing defeat. Handing Falkenberg the loss was a measure of revenge for Washington, who were no-hit by Falkenberg on April 30.

The Washington comeback win was particularly surprising given that they had lost the first three games of the four-game series to Cleveland by scores of 21-0, 8-4 (in 12 innings) and 18-8. For the entire four-game series, Senators pitching surrendered 60 runs, fourteen of them unearned. Cleveland hitters went 58-195, .444 in the four-game series while the Senators were 39-149, .262, scoring 24 runs in the final three games.

<u>Cleveland</u>	AB	R	H	RBI	<u>Washington</u>	AB	R	H	RBI
Butcher lf	5	1	2	0	Milan cf	5	2	1	0
Ball ss	4	2	0	0	Schaefer 1b	5	1	2	2
J. Jackson rf	5	2	3	1	Elberfeld 3b	3	2	0	1
Stovall 1b	5	2	1	0	Gessler rf	6	1	2	2
Birmingham cf	4	1	2	3	Lelivelt lf	4	1	2	0
Lajoie 2b	5	1	2	2	Cunningham 2b	6	1	3	1
Turner 3b	5	0	2	1	McBride ss	5	1	2	2
Easterly c	5	1	1	1	Ainsmith c	5	0	0	0
Krapp p	2	1	1	3	Hughes p	1	3	1	1
Falkenberg p	3	0	0	0	T Walker ph	1	0	1	0
Total	43	11	14	11	Total	41	12	14	9

Cleveland 730 001 000 0- 11

Washington 050 401 100 1 - 12 2out in bottom of 10th when winning run scored

E -Krapp, Lajoie; McBride. LOB -Cleveland 5; Washington 10. 2b - Butcher; Lelivelt, Cunningham, Hughes. HR - Krapp (1). BB - Ball; Milan, Elberfeld 2, Lelivelt 2, Hughes 2. SB - Milan. CS - Milan, T. Walker. HBP - Elberfeld (by Krapp). Sac - Schaefer. SF- Birmingham. Pick off - W. Johnson (picked off Lajoie at 1b)

Cleveland	<u>IP</u>	<u>H</u>	<u>R</u>	ER	HR	BB	<u>SO</u>
Krapp	3.2	8	9	5	0	4	3
Falkenberg L 4-5	6.0	6	3	3	0	3	1
Washington	<u>IP</u>	<u>H</u>	<u>R</u>	<u>ER</u>	HR	BB	<u>so</u>
<u>Washington</u> Hughes	<u>IP</u> 5.1	<u>H</u> 14	<u>R</u> 11	<u>ER</u> 6	<u>HR</u> 1	<u>BB</u>	SO
		_	_		HR 1 0	BB 1 0	SO 1 0

HB - Krapp (hit Elberfeld)

August 7

Philadelphia 1, St. Louis 0

Jack Coombs no-hits Browns; A's increase lead to 13 games over Cleveland

Philadelphia ace Jack Coombs won his fourth game in a row in spectacular fashion, throwing a no-hitter against St. Louis.

The A's righthander had to outpitch Barney Pelty for the win. Pelty only surrendered three hits, all singles, to Philadelphia. The only A's run came when Philadelphia C Ira Thomas, who walked to lead off the bottom of the third, scored on a two-out single by Eddie Collins.

The Browns could only manage two baserunners against Coombs. Jimmy Austin got aboard via an error by Coombs, in the second, but was thrown out attempting to steal second base. Coombs walked Willie Hogan in the third, but that was the last Brown to get on base. Coombs retired the last 22 St. Louis batters in order.

Coombs no-hit win increased Philadelphia's (73-35) big lead over Cleveland (60-48) to 13 games. The Naps lost 3-1 to Boston's Eddie Ciccote.

St. Louis	AB	R	H	RBI	<u>Philadelphia</u>	AB	R	H	RBI
Shotton cf	4	0	0	0	B. Lord lf	3	0	0	0
Austin 3b	3	0	0	0	Oldring cf	4	0	0	0
Schweitzer rf	3	0	0	0	E.Collins 2b	2	0	1	1
LaPorte 2b	3	0	0	0	Baker 3b	4	0	0	0
Hogan lf	2	0	0	0	Murphy rf	3	0	0	0
J. Black 1b	3	0	0	0	H. Davis 1b	2	0	0	0
Wallace ss	3	0	0	0	McInnis 1b	0	0	0	0
Stephens c	3	0	0	0	Barry ss	3	0	1	0
Pelty ph	2	0	0	0	Thomas c	2	1	0	0
<u>Meloan ph</u>	<u>1</u>	0	0	0	Coombs p	<u>2</u>	0	1	0
Total	27	0	0	0	Total	25	1	3	1

St. Louis 000 000 000 - 0 **Philadelphia 001 000 000 - 1**

E – Stephens; Coombs. LOB – St. Louis 1, Philadelphia 2. BB – Hogan; B. Lord, H. Davis, Thomas. SB – Hogan. CS – Austin; E.Collins. Sac – Coombs. HBP – E. Collins 2 (by Pelty). GIDP – Baker.

St. Louis Pelty L 9-9	<u>IP</u> 8.0	<u>H</u> 3	<u>R</u> 0	<u>ER</u> 0	<u>HR</u> 0	<u>BB</u> 3	SO
Philadelphia Coombs W 17-9	<u>IP</u> 9.0	<u>H</u>	<u>R</u>	<u>ER</u>	<u>HR</u>	<u>BB</u>	<u>so</u>

HB - Pelty 2 (E. Collins 2). WP - Pelty.

August 9

Cleveland 9, Boston 8 (12 innings)

Naps hold on to edge Boston in ongoing battle for second place in the American League

Slumping Cleveland (61-49), clinging to second place in the AL by two games over the Red Sox (59-51), maintained their two game lead over Boston with a tough 9-8 win that went 12 innings and demanded a multitude of strategic decisions.

Boston scored a run in the first on an RBI single by Duffy Lewis, but Cleveland scored three in the third, two on Nap Lajoie's two-run triple, and another in the fourth to go ahead 4-1. Boston answered with five runs in the bottom of the fourth to surge ahead 6-4, the big blow a pinch-hit three-run home run by Joe Riggert. Cleveland responded quickly with three more runs in the seventh with Joe Birmingham, also pinch-hitting, stroking a two-run single, to make it 7-6, Cleveland leading. The Red Sox, however, tied the game at seven apiece in the 8th inning when Harry Hooper's sac fly scored Steve Yerkes, who had walked, stolen second, and advanced to third on a wild pitch by Gene Krapp, on in relief.

In the top of the 12th, Krapp surprised Boston reliever Judge Nagle with a two-run triple, putting Cleveland out in front 9-7. Boston, however, was not yet done, with Tris Speaker singling and scoring on errors by Cleveland CF Hank Butcher and 1b George Stovall. Krapp was able to retire Yerkes, with Stovall aboard, restoring order and preserving the hard-fought win.

Cleveland, who won five in a row to start August, had lost the two previous games to the surging Red Sox, who had been up and down during the first eight days of August in their quest to try and catch the Naps.

Cleveland	AB	R	Н	RBI	<u>Boston</u>	AB	R	<u>H</u>	RBI
Graney If	5	0	1	0	Henriksen rf	4	1	2	0
Olson ss	6	0	0	0	Engle 2b	5	0	0	0
J. Jackson rf	6	2	2	0	Speaker cf	5	2	1	0
Stovall 1b	5	1	0	0	D. Lewis lf	5	1	2	1
Lajoie 2b	5	2	3	3	L. Gardner 3b	5	0	1	0
Butcher cf	4	1	1	0	R. Williams 1b	4	1	0	0
Turner 3b	5	2	2	0	Yerkes ss	5	1	2	1
Land c	5	1	2	1	Carrigan c	3	0	1	1
West p	3	0	1	1	Thoney pr	0	1	0	0
Birmingham	1	0	1	2	Nunamaker c	2	0	0	0
Кгарр р	2	0	1	2	C. Hall p	1	0	0	0
Total	47	9	15	9	Riggert ph	1	1	1	3
					Hooper ph	0	0	0	1
					Nagle p	1	0	0	0
					Total	41	8	10	7

Cleveland 000 301 300 002- 9 Boston 100 005 010 001 -8

E – Speaker, Stovall. LOB – Cleveland 12; Boston 7. 2b – J. Jackson 2, Turner; L. Gardner, Yerkes. 3b – Birmingham. HR – Riggert (pinch-hit 3R HR off West) (1). BB – Graney 2, Olson, J. Jackson, Stovall, Lajoie, Butcher 2, Turner; Henriksen 2, Speaker, D. Lewis, R. Williams, C. Hall. SB – Graney 2, Lajoie 2; Yerkes. CS – Butcher; Henriksen. Sac – Engle, L. Gardner. SF– Yerkes, Hooper. GIDP – Olson.

Cleveland	<u>IP</u>	<u>H</u>	<u>R</u>	<u>ER</u>	HR	BB	<u>so</u>
West	5.2	6	6	6	1	6	1
Kahler	0.1	0	0	0	0	0	0
Krapp W 11-6	6.0	4	2	1	0	1	1
Boston	<u>IP</u>	<u>H</u>	<u>R</u>	<u>ER</u>	HR	BB	<u>SO</u>
Boston C. Hall	<u>IP</u> 6.0	<u>H</u> 7	<u>R</u> 4	<u>ER</u> 4	<u>HR</u> 0	<u>BB</u> 5	<u>so</u> 3
	_		_				
C. Hall	6.0	7	4	4	0	5	

WP - Krapp.

Sept 4

Cleveland 8, Detroit 7

Shoeless Joe hits for the cycle, leads Naps to tough win

Cleveland's Joe Jackson was a one-man gang against Detroit (65-69), going 4-5, hitting for the cycle and scoring the winning run in an 8-7 win over the sixth-place. The win moved the Naps (75-58) into a third place tie with Boston, winning for the seventh time in their last nine games.

Detroit looked like they would run away with the game, scoring four in the first inning. In the third, Jackson hit a two-run homer in the third, his ninth of the year, to cut the lead in half. In the sixth, with Cleveland ahead 5-2, the Naps pushed two more runs over, cutting the lead to 5-4. They grabbed a 6-5 lead in the seventh when Ivy Olson tripled and Jackson drove Olson home with a triple. Jackson and then scored on a single by George Stovall. Detroit, however, had not given up, with Donie Bush scoring on a Ty Cobb triple in the eighth, with Sam Crawford singling Cobb home to give the Tigers an 7-6 lead.

Down by a run going into the ninth, the first Naps batter, Ivy Olson, got aboard thanks to an error by Bush. Jackson then followed with a double, his fourth hit of the game and the last link in the difficult-to-achieve cycle. Olson and Jackson then scored on Stovall's two-run double, once again putting the Naps ahead by a 9-8 score. Fritz Blanding, pitching in relief of Krapp, put the Tigers away in order in the bottom of the ninth to hold on to the win for Cleveland.

Detroit's Jim Delahanty was injured in the fifth after being struck by a pitch thrown by Cleveland starter Gene Krapp. It was reported Delahanty would be out through Sept. 7.

Cleveland	AB	R	<u>H</u>	RBI	<u>Detroit</u>	AB	R	<u>H</u>	RBI
Graney If	3	0	0	0	Drake lf	4	0	1	0
Olson ss	5	2	2	0	Bush ss	4	2	1	0
J. Jackson cf	5	3	4	3	Cobb cf	5	2	3	2
Stovall 1b	4	0	2	3	Crawford rf	5	1	2	1
Ball 2b	5	0	0	0	Delahanty 1b	2	1	1	1
Easterly rf	5	1	1	0	Schaller 1b	2	0	0	0
Turner 3b	5	1	1	0	O'Leary 3b	4	1	1	0
O'Neill c	4	0	2	1	Baumann 2b	3	0	1	1
Кгарр р	2	1	1	0	Stanage c	5	0	1	2
Lajoie ph	1	0	0	1	Donovan p	1	0	0	0
Blanding p	1	0	0	0	Lafitte p	1	0	0	0
Total	40	8	13	8	Total	36	7	11	7

Cleveland 002 002 202 - 8 Detroit 400 010 020 - 7

E – Blanding; Drake, Stanage, Baumann. LOB – Cleveland 8, Detroit 9 . 2B – Jackson, Stovall; Cobb 2. 3B – Jackson; Cobb. HR – Jackson (9, one on). SB – Bush, O'Leary. BB – Graney 2, Stovall; Bush, O'Leary, Baumann, Donovan 2. Sac – Drake. HBP – Baumann, Delahanty (by Krapp). GIDP – Olson, Blanding; Cobb. PB – J. Sweeney.

Cleveland	<u>IP</u>	<u>H</u>	R	ER	HR	BB	SO
Krapp	5.0	9	5	5	0	1	3
Blanding W 6-6	4.0	2	2	0	0	4	4
•							
<u>Detroit</u>	IP	<u>H</u>	R	ER	HR	BB	SO
_							
Donovan	6.0	10	6	6	1	3	4

HB - Krapp 2 (Baumann, Delahanty)

Philadelphia 4, Cleveland 3

Athletics clinch 1911 American League crown behind Chief Bender

The Philadelphia A's (94-48) put an end to the 1911 AL pennant race, finishing off a four-game sweep of third place Cleveland Cleveland (78-64) 4-3 as Chief Bender limited the Naps to five hits. Even though second-place Boston beat St. Louis 11-0, the win kept the A's in front of Boston by 13 games, with both teams left with 12 games remaining.

The A's made quick work of Cleveland, scoring four times in the first, on four hits and a sac fly, driving Naps starter Bill James out of the game and bringing call-up Josh Swindell into the game as a reliever. Swindell only limited Philadelphia to two singles the remainder of the game, but the damage was done as the Naps could only manage three runs off Bender, two of the runs scoring on RBI triples by Terry Turner and reserve infielder Art Griggs.

Philadelphia	AB	R	Н	RBI	Cleveland	AB	R	Н	RBI
B. Lord lf	3	1	1	0	Graney lf	2	0	0	0
Oldring cf	4	1	1	0	Olson ss	4	0	0	0
Baker 3b	5	1	1	1	J. Jackson cf	4	0	0	0
Murphy rf	4	0	0	1	Lajoie 1b	4	0	0	0
H. Davis 1b	4	1	2	0	Easterly rf	4	1	1	0
Derrick 2b	4	0	1	1	Turner 3b	3	2	1	1
Barry ss	4	0	1	1	Griggs 2b	3	0	2	2
Thomas c	3	0	0	0	G. Fisher c	3	0	1	0
Bender p	2	0	0	0	B. James p	0	0	0	0
Total	33	4	7	4	Swindell p	3	0	0	0
					Total	30	3	5	3

Philadelphia 400 000 000 - 4 Cleveland 000 020 100 - 3

E – G. Fisher. LOB – Philadelphia 9; Cleveland 4. 2b – H. Davis, Barry. 2b – Turner, Griggs. BB – B. Lord 2, Oldring, Thomas 2, Bender; Graney, Turner. HBP - Bender (by Swindell); Graney (by Bender). SF- Murphy. GIDP – Oldring; Olson.

<u>Philadelphia</u>	<u>IP</u>	<u>H</u>	R	ER	HR	BB	<u>so</u>	
Bender W 18-6	9.0	5	3	3	0	2	3	
Cleveland	<u>IP</u>	<u>H</u>	R	ER	HR	BB	<u>SO</u>	
B. James L 2-6	0.1	4	4	4	0	2	0	
Swindell	8.2	2	0	0	0	3	2	

HB- Bender (hit Graney); Swindell (hit Bender).

September 28

Washington 4, St. Louis 1

Senators Carl Cashion, a disappointment for all season long, pitches a two-hitter to end 1911 season with a flourish

Washington righthander Carl Cashion, who lost his first six decisions in what has been an overall poor season, finished the 1911 replay with a memorable two-hitter against last place St. Louis (45-109), ending Washington's season (seventh place, 70-84) on a positive note.

St. Louis started the game with back-to-back singles by Burt Shotton and Jimmy Austin. With Cashion looking like he might be off to another poor start, the righthander immediately gathered himself *and allowed no hits the rest of the game. He retired the next 21 St. Louis hitters in a row,* before walking Browns C Nig Clarke to start the eighth inning. Cashion issued another walk in the inning, but got out of the jam without allowing a hit and wound up with a complete game 4-1 victory.

The two-hitter was Cashion's best performance of the year and second win in his last three starts. His other win occurred Sept. 14, when he snapped his losing streak with a 6-0, six-hitter to beat Chicago ace Ed Walsh. Cashion was also a standout at the plate, driving in a pair of runs in the fifth with his second hit of the game, giving the Senators a 2-1 lead. Washington added two more runs in the ninth.

The losing pitcher for St. Louis was late-season call-up Curley Brown, who also pitched well, giving up only two runs and six hits before being pulled for a pinch hitter in the bottom of the eighth.

<u>Washington</u>	AB	R	H	RBI	St. Louis	<u>AB</u>	R	H	RBI
Milan cf	4	0	1	0	Shotton cf	4	1	1	0
Cunningham 2b	4	0	0	0	Austin 3b	4	0	1	0
Elberfeld 3b	4	1	2	0	Meloan rf	4	0	0	1
Gessler rf	4	1	1	0	LaPorte 2b	4	0	0	0
Henry 1b	4	1	2	1	Hogan lf	3	0	0	0
McBride ss	2	1	1	1	J. Clarke c	2	0	0	0
R. Morgan 3b	3	0	0	0	Wallace ss	2	0	0	0
Ainsmith c	2	0	0	0	Black 1b	3	0	0	0
Street c	2	0	0	0	C. Brown p	2	0	0	0
Cashion p	3	0	2	2	Compton ph	0	0	0	0
Total	33	4	9	4	Total	28	1	2	0

Washington 000 020 002 - 4 St. Louis 100 000 000 - 1

E – none. **PB** - Ainsmith, Street. **LOB** – Washington 4, St. Louis 3. **2b** – Milan, Cunningham. **CS** – Milan, McBride. **BB** – McBride; J. Clarke, Compton. **Sac** – R. Morgan, McBride; Wallace.

Washington Cashion W 2-7	<u>IP</u> 9.0	<u>H</u> 2	<u>R</u> 1	<u>ER</u> 0	<u>HR</u> 0	<u>BB</u> 2	<u>SO</u> 7
St. Louis	<u>IP</u>	<u>H</u>	<u>R</u>	ER	HR	BB	<u>so</u>
C. Brown L 1-2	8.0	6	2	2	0	1	6
	0.0	0	_	_	0	-	

Chicago 7, Boston 4

Harry Lord's three-run homer in bottom of ninth wins game for Chicago, evens final record at .500

The Chicago White Sox (77-77) finished the year on a positive note, coming from behind with five runs in the final two innings, climaxed by a three-run home run by 3b Harry Lord to beat third-place Boston 7-4(87-67).

Lord's home run enabled the Pale House to finish the 1911 replay at .500 and kept them tied for fourth place in the standings with New York, who topped Cleveland in their final game 4-1 behind Russ Ford, also completing their season with a 77-77 record.

Chicago took an early 2-0 lead on first inning RBI singles by Ping Bodie and Shano Collins, but Boston pushed over three runs in the next two innings to go ahead 3-2. In the second inning, Bodie and Nixey Callahan, who started in RF, collided while chasing Blaine Thomas triple, injuring both players and knocking them out of the game.

Boston extended their lead to 4-2 in the fifth when Tris Speaker scored from first after Olak Henriksen singled and RF Marty McIntyre, the regular RF, misplayed the ball, allowing Speaker to score.

The White Sox tied the game in the bottom of the eighth when little-used reserve Charlie Mullen, pinch-hitting tied the game with two-run single. In the ninth, with late season call-up Casey Hageman pitching for Boston, C Bruno Block singled and pinch-hitter Rollie Zeider followed with a single, bringing up Lord, who homered to end the game and enable Chicago to finish the season at .500.

<u>Boston</u>	AB	R	<u>H</u>	RBI	<u>Chicago</u>	<u>AB</u>	R	<u>H</u>	RBI
Riggert rf	3	0	0	0	H. Lord 3b	5	2	3	3
Engle 2b	3	1	0	0	Dougherty lf	3	1	1	0
Speaker cf	3	1	2	0	Mullen ph	1	0	1	2
Henriksen lf	4	0	2	2	Callahan rf	1	0	0	0
Yerkes ss	4	0	0	0	Messenger cf	3	0	0	0
Purtell 3b	4	1	1	0	Bodie cf	1	1	1	1
H. Wagner 2b	4	0	0	0	McIntyre rf	3	0	1	0
Nunamaker c	4	1	1	0	S. Collins 1b	4	0	1	1
B. Thomas p	3	0	2	1	McConnell 2b	4	0	0	0
D. Lewis ph-lf	1	0	0	0	Tannehill ss	4	0	1	0
Total	33	4	8	3	Block c	4	1	1	0
					Benz p	2	0	0	0
					Barrows ph	0	1	0	0
					Zeider ph	1	1	1	0
					Total	36	7	11	

Boston 021 010 000 - 4 **Chicago 200 000 023 - 7**

E – Henriksen; Messenger, Block. LOB – Boston 6, Chicago 5. 2b – Bodie, H. Lord. 3b –B. Thomas, Purtell. HR – H. Lord (2). CS – Riggert. BB – Riggert, Engle; Tannehill, Barrows. HBP – Riggert, Speaker (by Benz). GIDP – Riggert; Block. Pick off – Benz (picked off Henriksen at 1b)

Boston	<u>IP</u>	<u>H</u>	<u>R</u>	ER	HR	BB	<u>SO</u>
B. Thomas	7.0	6	4	4	0	2	4
C. Hall	0.1	2	0	0	0	0	1
Karger	0.2	0	0	0	0	0	0
Hageman L 0-1	0.1	3	3	3	1	0	0
Chicago	<u>IP</u>	<u>H</u>	<u>R</u>	ER	HR	BB	<u>so</u>
Benz	8.0	8	4	1	0	1	5
Walsh W 27-14	1.0	0	0	0	0	1	0

HB - Benz (hit Riggert, Speaker).

April								
Boston	New York	Philadelphia	Washington					
Apr 12 at NY 2-3	Boston 3-2	at Wash 0-2	Phila	2-0				
Apr 13 at NY 4-6	Boston 6-4	at Wash 11-1	Phila	1-11				
Apr 14 at NY 4-5 (11)	Boston 5-4 (11)	at Wash 5-1	Phila	1-5				
Apr 15 at Wash 4-8	Phila 2-12	at NY 12-2	Boston	8-4				
Apr 16 at Wash 5-2	Phila 1-2	at NY 2-1	Boston	2-5				
Apr 17 at Wash 3-0	Phila 5-4 (10)	at NY 4-5 (10)	Boston	0-3				
Apr 18			-	-				
Apr 19 Cleve 4-7	at Chi 7-1	StL 4-0	Detroit	2-11				
Apr 20 Cleve 6-7 (10)	at Chi 1-5	StL 2-9	Detroit	7-5				
Apr 21 Cleve 2-6	at Chi 4-5	StL 7-0	Detroit	8-1				
Apr 22 StL 14-5	at Det 3-4	Cleve 6-4	at Chicago	3-4 (12)				
Apr 23 StL 0-1	at Det 10-5	Cleve 11-9	at Chicago	7-3				
Apr 24 StL 4-3 (11)		Cleve 5-4 (12)	at Chicago	7-3				
Apr 25 at Phila 10-6	at Wash 1-2 (11)	Boston 6-10	New York	2-1 (11)				
Apr 26 at Phila 1-15	at Wash 3-7	Boston 15-1	New York	7-3				
Apr 27 at Phila 4-9	at Wash 2-1	Boston 9-4	New York	1-2				
Apr 28 at Det 8-1	at StL 13-1	at Chi 11-4	at Cleve	0-9				
Apr 29 at Det 10-4	at StL 4-0	at Chi 0-2	at Cleve	3-4				
Apr 30 at Det 8-5	at StL 1-2	at Chi 4-2	at Cleve	0-2				
Home 2-4	Home 4-2	Home 7-2	Home	4-5				
Away 6-6	Away 5-7	Away 6-3	Away	4-5 4-5				
- 3	- 3	•	Away April	8-10				
April 8-10	April 9-9	April 13-5	Aprii	0-10				
	April							
Chicago	Cleveland	Detroit	St. Louis					
Apr 12 at Cleve 0-3	Chicago 3-0	at StL 4-0	Detroit	0-4				
Apr 13 at Cleve 2-3	Chicago 3-2	at StL 8-5	Detroit	5-8				
Apr 14 at Cleve 6-0	Chicago 0-6	at StL 4-3 (11)	Detroit	4-3 (11)				
Apr 15 at StL 9-6	Detroit 8-5	at Cleve 5-8	Chicago	6-9				
Apr 16 at StL 4-1	Detroit 3-10	at Cleve 10-3	Chicago	1-4				
Apr 17 at StL 15-4	Detroit 9-8	at Cleve 8-9	Chicago	4-15				
Apr 18			-	-				
Apr 19 NY 1-7	at Bos 7-4	Wash 11-2	Phila	0-4				
Apr 20 NY 5-1	at Bos 7-6	Wash 5-7	Phila	9-2				
Apr 21 NY 5-4	at Bos 6-2	Wash 1-8	Phila	0-7				
Apr 22 Wash 4-3 (12)) at Phila 4-6	NY 4-3	at Bos	5-14				
Apr 23 Wash 3-7	at Phila 9-11	NY 5-10	at Bos	1-0				
Apr 24 Wash 3-7	at Phila 4-5 (12)	NY 12-11	at Bos	3-4 (11)				
Apr 25 Phila 4-11	Wash 9-0	Bos 1-8	NY	1-13				
Apr 26 Phila 2-0	Wash 4-3	Bos 4-10	NY	0-4				
Apr 27 Phila 2-4	Wash 2-0	Bos 5-8	NY	2-1				

Home

Away

April

4-5

6-3

10-8

Home

Away April

7-2

6-3

13-5

Home

Away

April

4-8

4-2

8-10

Home

Away

April

1-11

2-4

3-15

May

	Boston		New York	Phi	iladelphia	V	Vashington	
May 1	Chi	8-1	Cleve	0-5	at Det	3-5	StL	10-3
May 2	Chi	6-5	Cleve	0-2	at Det	7-6	StL	3-2
May 3	Chi	4-1	Cleve	4-0	at Det	19-3	StL	15-4
May 4	-	-	-		-		-	
May 5	NY	8-3	at Bos	3-8	Wash	0-2	at Phila	2-0
May 6	NY	12-7	at Bos	7-12	Wash	8-7	at Phila	7-8
May 7	NY	8-7	at Bos	7-8	Wash	1-11	at Phila	11-1
May 8	Wash	2-3	at Phila	2-7	NY	7-2	at Bos	3-2
May 9	Wash	4-3	at Phila	3-5	NY	5-3	at Bos	3-4
May 10	Wash	17-4	at Phila	2-6	NY	6-2	at Bos	4-17
May 11	at Cleve	4-5	Chi	3-2	at StL	7-5	Det	5-1
May 12	at Cleve	14-0	Chi	6-2	at StL	7-8	Det	3-5
May 13	at Cleve	12-0	Chi	0-3	at StL	9-2	Det	13-11
May 14		6-3	Det	8-6	at Cleve	2-3	Chi	16-2
May 15		6-2	Det	4-6	at Cleve	1-6	Chi	5-10
May 16	at StL	6-1	Det	1-17	at Cleve	0-1	Chi	4-3
May 17	-	-	-		-		-	
May 18	Phila	2-4 (11)	Wash	5-3	at Bos	4-2 (11)	at NY	3-5
May 19	Phila	1-5	Wash	6-12	at Bos	5-1	at NY	12-6
May 20	Phila	1-2	Wash	10-9 (10)	at Bos	2-1 (10)	at NY	9-10 (10)
May 21		6-7	StL	8-7	Chi	3-0	Cleve	1-7
May 22	Det	7-8	StL	10-9	Chi	7-1	Cleve	7-3
May 23	Det	4-12	StL	7-3	Chi	10-2	Cleve	1-11
May 24	at Chi	4-5 (11)	at Cleve	4-1	Det	4-1	at StL	13-1
May 25	at Chi	9-2	at Cleve	2-5	Det	3-9	at StL	2-3
May 26	at Chi	1-0	at Cleve	6-2	Det	5-4	at StL	5-3
May 27	at NY	11-2	Bos	2-11	at Wash	4-1	Phila	1-4
May 28		13-9	Bos	9-13	at Wash	8-1	Phila	1-8
May 29		8-3	Bos	3-8	at Wash	2-3 (12	Phila	3-2 (13)
May 30	at NY	2-0	Bos	0-2	at Wash	6-5	Phila	5-6
May 31	-	-	-	-	-	-	-	-
Home		8-7	Home	9-10	Home	9-3	Home	9-7
Away		11-2	Away	2-7	Away	10-6	Away	6-6
May		19-9	May	11-17	May	19-9	May	15-13
Season		27-19	Season	20-26	Season	32-14	Season	23-23

May

	Chicago	(Cleveland	D	etroit		St. Louis	
May 1	at Bos	1-8	at NY	5-0	Phila	5-3	at Wash	3-10
May 2	at Bos	5-6	at NY	2-0	Phila	6-7	at Wash	2-3
May 3	at Bos	1-4	at NY	0-4	Phila	3-19	at Wash	4-15
May 4	-	-		-	-	-	-	-
May 5	Cleve	6-4	at Chi	4-6	StL	6-3	at Det	3-6
May 6	Cleve	2-3	at Chi	3-2	StL	3-2 (10)	at Det	2-3 (10)
May 7	Cleve	8-9	at Chi	9-8	StL	5-10	at Det	10-5
May 8	StL	13-9	at Det	7-17	Cleve	17-7	at Chi	9-13
May 9	StL	4-0	at Det	0-4	Cleve	4-0	at Chi	0-4
May 10	StL	4-6	at Det	15-3	Cleve	3-15	at Chi	6-4
May 11	at NY	2-3	Bos	5-4	at Wash	1-5	Phila	5-7
May 12	at NY	2-6	Bos	0-14	at Wash	5-3	Phila	8-7
May 13	at NY	3-0	Bos	0-12	at Wash	11-13	Phila	2-9
May 14	at Wash	2-16	Phila	3-2	at NY	6-8	Bos	3-6
May 15	at Wash	10-5	Phila	6-1	at NY	6-4	Bos	2-6
May 16	at Wash	3-4	Phila	6-0	at NY	17-1	Bos	1-6
May 17	-	-	-	-	-	-	-	
May 18	Det	1-4	StL	3-4	at Chi	4-1	at Cleve	4-3
May 19	Det	6-5	StL	2-0	at Chi	5-6	at Cleve	0-2
May 20	Det	3-1	StL	3-2	at Chi	1-3	at Cleve	2-3
May 21	at Phila	0-3	at Wash	7-1	at Bos	7-6	at NY	7-8
May 22	at Phila	1-7	at Wash	4-7	at Bos	8-7	at NY	9-10
May 23	at Phila	2-10	at Wash	11-1	at Bos	12-4	at NY	3-7
May 24	Bos	5-4 (11)	NY	1-4	at Phila	1-4	Wash	1-13
May 25	Bos	2-9	NY	5-2	at Phila	9-3	Wash	3-2
May 26	Bos	0-1	NY	2-6	at Phila	4-5	Wash	3-5
May 27	at Cleve	3-1	Chi	1-3	StL	5-6	Det	6-5
May 28	at Cleve	3-4 (16)	Chi	4-3 (16)	StL	11-12	Det	12-11
May 29	at Cleve	1-3	Chi	3-1	StL	3-4	Det	4-3
May 30	at Cleve	12-11 (10)	Chi	11-12 (10)	StL	14-3	Det	3-14
May 31	-	-		-	-	-	-	-
Home		6-6	Home	9-7	Home	5-4	Home	5-8
Away		4-12	Away	7-5	Away	9-10	Away	3-12
May		10-18	May	16-12	May	14-14	May	8-20
Season		20-26	Season	29-17	Season	22-24	Season	11-35

June

	Boston		New York		Philadelp	hia	Washington	
June 1	at Wash	8-3	Phila	9-2	at NY	2-9	Bos	3-8
June 2	at Wash	2-3	Phila	0-1	at NY	1-0	Bos	3-2
June 3	at Wash	10-8	Phila	8-4	at NY	4-8	Bos	8-10
June 4	at Wash	1-2	Phila	9-11	at NY	11-9	Bos	2-1
June 5	Cleve	2-4	at Chi	2-1 (10)	StL	6-1	at Det	4-5
June 6	Cleve	1-2	at Chi	3-0	StL	5-1	at Det	0-4
June 7	Cleve	1-2	at Chi	1-4	StL	1-0	at Det	4-2
June 8	Cleve	7-0	at Chi	0-13	StL	6-2	at Det	4-3
June 9	StL	13-12	at Det	5-0	Cleve	1-8	at Chi	1-11
June 10		11-12	at Det	17-3	Cleve	3-4	at Chi	5-4 (11)
June 11		3-1	at Det	3-8	Cleve	0-4	at Chi	0-4
June 12	StL	7-4	at Det	4-8	Cleve	6-0	at Chi	4-0
June 13	-	-	-	-	-	-	-	-
June 14	at Phila	11-3	at Wash	7-2	Bos	3-11	NY	2-7
June 15	at Phila	11-3	at Wash	1-7	Bos	3-11	NY	7-1
June 16	at Phila	1-4	at Wash	10-12	Bos	4-1	NY	12-10
June 17	at Phila	2-5	at Wash	2-1 (10)	Bos	5-2	NY	1-2 (10)
June 18	at Det	4-5	at StL	8-5	at Chi	2-3	at Cleve	3-4 (11)
June 19	at Det	6-1	at StL	4-7	at Chi	10-4	at Cleve	10-1
June 20	at Det	4-6	at StL	4-9	at Chi	5-6 (17)	at Cleve	2-6
June 21	at Det	6-7	at StL	20-11	at Chi	7-4	at Cleve	0-1
June 22	Chi	4-5	Cleve	9-2	at Det	2-3	StL	5-4 (18)
June 23	Chi	9-2	Cleve	11-1	at Det	1-3	StL	6-5 (11)
June 24	Chi	1-6	Cleve	3-1	at Det	7-4 (11)	StL	4-5
June 25	Chi	0-5	Cleve	5-4	at Det	4-3	StL	2-1
June 26	-	-	-	-	-	-	-	-
June 27		5-6 (10)	at Bos	6-5 (10)	Wash	10-3	at Phila	3-10
June 28		2-8 (10)	at Bos	8-2 (10)	Wash	2-1	at Phila	1-2
June 29	NY	9-4	at Bos	4-9	Wash	3-2	at Phila	2-3
June 30	NY	1-3	at Bos	3-1	Wash	6-5	at Phila	5-6
Home		6-10	Home	6-2	Home	11-5	Home	7-5
Away		5-7	Away	11-9	Away	6-6	Away	5-11
June		11-17	June	17-11	June	17-11	June	12-16
Season		38-36	Season	37-37	Season	49-25	Season	35-39

June

	Chicago		Cleveland		Detroit		St. Louis	
June 1	at StL	11-3	Det	5-7	at Cleve	7-5	Chi	3-11
June 2	at StL	2-5	Det	3-5	at Cleve	5-3	Chi	5-4
June 3	at StL	1-4	Det	5-4	at Cleve	4-5	Chi	4-1
June 4	at StL	4-3	Det	6-5	at Cleve	5-6	Chi	3-4
June 5	NY	1-2 (10)	at Bos	4-2	at Wash	5-4	at Phila	1-6
June 6	NY	0-3	at Bos	2-1	at Wash	4-0	at Phila	1-5
June 7	NY	4-1	at Bos	2-1	at Wash	2-4	at Phila	0-1
June 8	NY	13-0	at Bos	0-7	at Wash	3-4	at Phila	2-6
June 9	Wash	11-1	at Phila	8-1	NY	0-5	at Bos	12-13
June 10	Wash	4-5 (11)	at Phila	4-3	NY	3-17	at Bos	12-11
June 11	Wash	4-0	at Phila	4-0	NY	8-3	at Bos	1-3
June 12	Wash	0-4	at Phila	0-6	NY	8-4	at Bos	4-7
June 13	=	-	-	-	-	-	-	-
June 14	at Det	4-2	at StL	4-2	Chi	2-4	Cleve	2-4
June 15		3-12	at StL	6-1	Chi	12-3	Cleve	1-6
June 16	at Det	3-10	at StL	8-7	Chi	10-3	Cleve	7-8
June 17	at Det	9-4	at StL	3-4 (10)	Chi	4-9	Cleve	4-3 (10)
June 18	Phila	3-2	Wash	4-3 (11)	Bos	5-4	NY	5-8
June 19	Phila	4-10	Wash	1-10	Bos	1-6	NY	7-4
June 20		6-5 (17)	Wash	6-2	Bos	6-4	NY	9-4
June 21		4-7	Wash	1-0	Bos	7-6	NY	11-20
June 22	at Bos	5-4	at NY	2-9	Phila	3-2	at Wash	4-5 (18)
June 23	at Bos	2-9	at NY	1-11	Phila	3-1	at Wash	5-6 (11)
June 24	at Bos	6-1	at NY	1-3	Phila	4-7 (11)	at Wash	5-4
June 25		5-0	at NY	4-5	Phila	3-4	at Wash	1-2
June 26		-	-	-	-	-	-	-
June 27		3-2	at Chi	2-3	StL	1-3	at Det	3-1
June 28		2-8	at Chi	8-2	StL	3-4	at Det	4-3
June 29	Cleve	0-1 (10)	at Chi	1-0 (10)	StL	9-0	at Det	0-9
June 30	Cleve	4-3	at Chi	3-4	StL	4-5	at Det	5-4
Home		8-8	Home	5-3	Home	12-12	Home	5-7
Away		7-5	Away	11-9	Away	2-2	Away	5-11
June			-		-		-	
		15-13	June	16-12	June	14-14	June	10-18

July

	Boston		New York	I	Philadelphia	a	Washington	
July 1	Wash	0-2	at Phila	3-2	NY	2-3	at Bos	2-0
July 2	Wash	11-3	at Phila	3-4	NY	4-3	at Bos	3-11
July 3	Wash	2-6	at Phila	0-9	NY	9-0	at Bos	6-2
July 4	Wash	8-12 (10)	at Phila	3-10	NY	10-3	at Bos	12-8 (10)
July 5	at Cleve	5-4	Chi	2-4	at StL	2-4	Det	6-1
July 6	at Cleve	2-0	Chi	4-2	at StL	8-2	Det	3-4
July 7	at Cleve	3-2	Chi	5-3	at StL	13-0	Det	2-10
July 8	at Cleve	7-0	Chi	0-5	at StL	7-1	Det	0-6
July 9	at StL	3-5	Det	2-14	at Cleve	5-2	Chi	2-3
July 10	at StL	2-1	Det	4-2	at Cleve	4-2	Chi	5-0
July 11	at StL	15-9	Det	3-9	at Cleve	6-4	Chi	4-3
July 12	at StL	4-3	Det	1-13	at Cleve	3-2	Chi	3-4
July 13	-	-	-	-	-	-	-	-
July 14	Phila	0-4	Wash	1-2	at Bos	4-0	at NY	2-1
July 15	Phila	3-1	Wash	5-3	at Bos	1-3	at NY	3-5
July 16	Phila	3-2	Wash	3-5	at Bos	2-3	at NY	5-3
July 17	Phila	0-7	Wash	1-3	at Bos	7-0	at NY	3-1
July 18	Det	1-10	StL	4-5 (14)	Chi	1-3	Cleve	0-21
July 19	Det	5-4 (10)	StL	6-1	Chi	4-3	Cleve	4-8 (12)
July 20	Det	3-4 (14)	StL	6-5	Chi	4-0	Cleve	8-18
July 21	Det	11-4	StL	12-13	Chi	1-3	Cleve	12-11 (10)
July 23	at Chi	10-1	at Cleve	6-5	Det	3-2	at StL	5-9
July 24	at Chi	1-2	at Cleve	9-8	Det	7-1	at StL	3-2
July 25	at Chi	5-6	at Cleve	4-2	Det	9-8	at StL	17-1
July 26	at Chi	3-2 (10)	at Cleve	8-9	Det	7-12	at StL	6-3
July 26	-	-	-	-	-	-	=	=
July 27	at NY	3-0	Bos	0-3	at Wash	7-1	Phila	1-7
July 28	at NY	7-2	Bos	2-7	at Wash	10-0	Phila	0-10
July 29	at NY	4-6	Bos	6-4	at Wash	2-3	Phila	3-2
July 30	at NY	8-4	Bos	4-8	at Wash	7-3	Phila	3-7
July 31	-	-	-	-	-	-	-	-
Home		5-7	Home	7-13	Home	8-4	Home	5-11
Away		12-4	Away	4-4	Away	12-4	Away	9-3
July		17-11	July	11-17	July	20-8	July	14-14
Season		55-47	Season	48-54	Season	69-33	Season	49-53

July

	Chicago		Cleveland		Detroit		St. Louis	
July 1	StL	4-0	at Det	7-1	Cleve	1-7	at Chi	0-4
July 2	StL	4-7	at Det	4-3 (10)	Cleve	3-4 (10)	at Chi	7-4
July 3	StL	10-9	at Det	5-9	Cleve	9-5	at Chi	9-10
July 4	StL	2-4	at Det	4-3	Cleve	3-4	at Chi	4-2
July 5	at NY	4-2	Bos	4-5	at Wash	1-6	Phila	4-2
July 6	at NY	2-4	Bos	0-2	at Wash	4-3	Phila	2-8
July 7	at NY	3-5	Bos	2-3	at Wash	10-2	Phila	0-13
July 8	at NY	5-0	Bos	0-7	at Wash	6-0	Phila	1-7
July 9	at Wash	3-2	Phila	2-5	at NY	14-2	Bos	5-3
July 10	at Wash	0-5	Phila	2-4	at NY	2-4	Bos	1-2
July 11	at Wash	3-4	Phila	4-6	at NY	9-3	Bos	9-15
July 12	at Wash	4-3	Phila	2-3	at NY	13-1	Bos	3-4
July 13	-	-	-	-	-	-	-	-
July 14	Det	2-0	StL	5-0	at Chi	0-2	at Cleve	0-5
July 15	Det	2-6	StL	1-3	at Chi	6-2	at Cleve	3-1
July 16	Det	2-1	StL	2-4	at Chi	1-2	at Cleve	4-2
July 17	Det	4-3 (12)	StL	3-2 (10)	at Chi	3-4 (14)	at Cleve	2-3 (10)
July 18	at Phila	3-2	at Wash	21-0	at Bos	10-1	at NY	5-4 (14)
July 19	at Phila	3-4	at Wash	8-4 (12	at Bos	4-5 (10)	at NY	1-6
July 20	at Phila	0-4	at Wash	18-8	at Bos	4-3 (14)	at NY	5-6
July 21	at Phila	3-1	at Wash	11-12 (10)	at Bos	4-11	at NY	13-12
July 22	Bos	1-10	NY	5-6	at Phila	2-3	Wash	9-5
July 23	Bos	2-1	NY	8-9	at Phila	1-7	Wash	2-3
July 24	Bos	6-5	NY	2-4	at Phila	8-9	Wash	1-17
July 25	Bos	2-3 (10)	NY	9-8	at Phila	12-7	Wash	3-6
July 26	-	-	-	-	-	-	-	-
July 27	at Cleve	5-4	Chi	4-5	at StL	0-8	Det	8-0
July 28	at Cleve	5-1	Chi	1-5	at StL	3-1	Det	1-3
July 29	at Cleve	3-7	Chi	7-3	at StL	12-9	Det	9-12
July 30	at Cleve	10-6	Chi	6-10	at StL	13-1	Det	1-13
July 31	-	-	-	-	-	-	_	-
Home		7 5	Hama	4.16	II	1.2	Hama	4 12
Home		7-5	Home	4-16	Home	1-3	Home	4-12
Away		9-7	Away	6-2	Away	13-11	Away	6-6
July		16-12	July	10-18	July	14-14	July	10-18
Season		51-51	Season	55-47	Season	50-52	Season	31-71

August

	Boston	I	New York	P	hiladelphia	v	ashington	
Aug 1	at Wash	2-5	Phila	1-12	at NY	12-1	Bos	5-2
Aug 2	at Wash	5-4	Phila	4-5	at NY	5-4	Bos	4-5
Aug 3	at Wash	1-3	Phila	7-2	at NY	2-7	Bos	3-1
Aug 4	at Wash	7-3	Phila	5-3	at NY	3-5	Bos	3-7
Aug 5	-	-	-	-	-	-	-	-
Aug 6	Cleve	3-5	at Chi	2-3	StL	5-1	at Det	3-6
Aug 7	Cleve	3-1	at Chi	0-6	StL	1-0	at Det	0-7
Aug 8	Cleve	10-9	at Chi	10-5	StL	6-1	at Det	3-7
Aug 9	Cleve	8-9 (12)	at Chi	2-5	StL	2-6	at Det	3-16
Aug 10	StL	3-0	at Det	5-4	Cleve	5-2	at Chi	4-0
Aug 11	StL	9-4	at Det	6-4	Cleve	7-8 (10)	at Chi	5-2
Aug 12	StL	8-3	at Det	5-4	Cleve	5-2	at Chi	5-6 (11)
Aug 13	StL	4-1	at Det	2-8	Cleve	5-7	at Chi	3-2
Aug 14	-	-	-	-	-	-	-	-
Aug 15	at Phila	7-0	at Wash	2-1	Bos	0-7	NY	1-2
Aug 16	at Phila	4-1	at Wash	5-3	Bos	1-4 (10)	NY	3-5
Aug 17	at Phila	4-0	at Wash	9-1	Bos	0-4	NY	1-9
Aug 18	at Phila	4-5 (10)	at Wash	7-5	Bos	5-4 (10)	NY	5-7
Aug 19	at Det	2-0	at StL	1-2 (11)	at Chi	5-6	at Cleve	1-5
Aug 20	at Det	6-9	at StL	8-2	at Chi	8-2	at Cleve	4-0
Aug 21	at Det	9-3	at StL	5-2	at Chi	5-3	at Cleve	1-5
Aug 22	at Det	6-3	at StL	3-0	at Chi	0-5	at Cleve	1-6
Aug 23	-	-	-	-	-	-	-	-
Aug 24	Chi	9-2	Cleve	2-7	at Det	6-1	StL	3-2 (12)
Aug 25	Chi	3-1	Cleve	6-5	at Det	2-3 (10)	StL	5-6
Aug 26	Chi	3-8	Cleve	7-3	at Det	1-14	StL	7-6
Aug 27	Chi	4-3 (11)	Cleve	0-6	at Det	4-2	StL	6-7
Aug 28	NY	3-1	at Bos	1-3	Wash	2-0	at Phila	0-2
Aug 29	NY	8-9 (10)	at Bos	9-8 (10)	Wash	8-13	at Phila	13-8
Aug 30	NY	10-4	at Bos	4-10	Wash	6-5 (12)	at Phila	5-6 (12)
Aug 31	NY	3-14	at Bos	14-3	Wash	6-1	at Phila	1-6
Home		11-5	Home	4-4	Home	9-7	Home	4-8
Away		8-4	Away	13-7	Away	6-6	Away	5-11
Aug		19-9	Aug	17-11	Aug	15-13	Aug	9-19
Season		74-56	Season	65-65	Season	84-46	Season	58-72

August

	Chicago		Cleveland	i	Detroit		St. Louis	
Aug 1	at StL	0-3	Det	8-7 (10)	at Cleve	7-8 (10)	Chi	3-0
Aug 2	at StL	8-0	Det	11-0	at Cleve	0-11	Chi	0-8
Aug 3	at StL	8-4	Det	4-1	at Cleve	1-4	Chi	4-8
Aug 4	at StL	5-1	Det	14-7	at Cleve	7-14	Chi	1-5
Aug 5	-	-	-	-	-	-	-	-
Aug 6	NY	3-2	at Bos	5-3	Wash	6-3	at Phila	1-5
Aug 7	NY	6-0	at Bos	1-3	Wash	7-0	at Phila	0-1
Aug 8	NY	5-10	at Bos	9-10	Wash	7-3	at Phila	1-6
Aug 9	NY	5-2	at Bos	9-8 (12)	Wash	16-3	at Phila	6-2
Aug 10	Wash	0-4	at Phila	2-5	NY	4-5	at Bos	0-3
Aug 11	Wash	2-5	at Phila	8-7 (10)	NY	4-6	at Bos	4-9
Aug 12	Wash	6-5 (11)	at Phila	2-5	NY	4-5	at Bos	3-8
Aug 13	Wash	2-3	at Phila	7-5	NY	8-2	at Bos	1-4
Aug 14	-	-	-	-	-	-	-	-
Aug 15	at Det	8-2	at StL	8-6	Chi	2-8	Cleve	6-8
Aug 16	at Det	5-1	at StL	4-5 (10)	Chi	1-5	Cleve	5-4 (10)
Aug 17	at Det	1-10	at StL	3-1	Chi	10-1	Cleve	1-3
Aug 18	at Det	3-4	at StL	8-10 (11)	Chi	4-3	Cleve	10-8 (11)
Aug 19	Phila	6-5	Wash	5-1	Bos	0-2	NY	2-1 (11)
Aug 20	Phila	2-3	Wash	0-4	Bos	9-6	NY	2-8
Aug 21	Phila	3-5	Wash	5-1	Bos	3-9	NY	2-5
Aug 22	Phila	5-0	Wash	6-1	Bos	3-6	NY	0-3
Aug 23	-	-	-	-	-	-	-	-
Aug 24	at Bos	2-9	at NY	7-2	Phila	1-6	at Wash	2-3 (12)
Aug 25	at Bos	1-3	at NY	5-6	Phila	3-2 (10)	at Wash	3-2
Aug 26	at Bos	8-3	at NY	3-7	Phila	14-1	at Wash	6-7
Aug 27	at Bos	3-4 (11)	at NY	6-0	Phila	2-4	at Wash	7-6
Aug 28	Cleve	1-5	at Chi	5-1	StL	5-1	at Det	1-5
Aug 29	Cleve	4-5	at Chi	5-4	StL	6-3	at Det	3-6
Aug 30	Cleve	7-0	at Chi	0-7	StL	3-2	at Det	2-3
Aug 31	Cleve	2-3	at Chi	3-2	StL	7-1	at Det	1-7
Home		7-9	Home	7-1	Home	14-10	Home	4-8
Away		6-6	Away	11-9	Away	0-4	Away	3-13
Aug		13-15	Aug	18-10	Aug	14-14	Aug	7-21
Season		64-66	Season	73-57	Season	64-66	Season	38-92

September

	Boston		New York		Philadelphia	V	ashington	
Sept 1	Wash	0-1	at Phila	2-9	NY	9-2	at Bos	1-0
Sept 2	Wash	6-1	at Phila	3-2	NY	2-3	at Bos	1-6
Sept 3	Wash	2-6	at Phila	5-10	NY	10-5	at Bos	6-2
Sept 4	Wash	5-3	at Phila	1-10	NY	10-1	at Bos	3-5
Sept 5	-	-	-	-	-	-	-	-
Sept 6	at Cleve	4-1	Chi	5-3	at StL	5-6 (12)	Det	0-2
Sept 7	at Cleve	4-5	Chi	6-5	at StL	10-0	Det	3-11
Sept 8	at Cleve	6-5	Chi	7-3	at StL	7-0	Det	6-4
Sept 9	at Cleve	6-12	Chi	1-7	at StL	9-2	Det	4-12
Sept 10	-	-	-	-	-	-	-	-
Sept 11	at StL	5-0	Det	3-7	at Cleve	2-1 (12)	Chi	2-1
Sept 12	at StL	0-10	Det	9-6	at Cleve	5-2	Chi	4-5 (10)
Sept 13	at StL	2-1	Det	7-2	at Cleve	5-2	Chi	6-3
Sept 14	at StL	11-0	Det	11-15	at Cleve	4-3	Chi	4-0
Sept 15	-	-	-	-	-	-	-	-
Sept 16	Phila	3-2	Wash	0-2	at Bos	2-3	at NY	2-0
Sept 17	Phila	3-6	Wash	5-0	at Bos	6-3	at NY	0-5
Sept 18	Phila	3-1	Wash	3-6	at Bos	1-3	at NY	6-3
Sept 19	Phila	5-4 (10)	Wash	7-3	at Bos	4-5 (10)	at NY	3-7
Sept 20	Det	3-4	StL	2-4	Chi	3-7	Cleve	3-2
Sept 21	Det	8-6	StL	8-3	Chi	5-8	Cleve	0-7
Sept 22	Det	2-6	StL	11-4	Chi	4-2	Cleve	8-9
Sept 23	Det	3-10	StL	3-5	Chi	5-0	Cleve	2-1
Sept 24	-	-	-	-	-	-	-	-
Sept 25		5-3	at Cleve	5-6 (10) Det	3-2	at StL	1-2
Sept 26		2-3	at Cleve	7-5	Det	9-7	at StL	3-4
Sept 27	at Chi	7-4	at Cleve	5-6	Det	6-2	at StL	7-5
Sept 28	at Chi	4-7	at Cleve	4-1	Det	2-1	at StL	4-1
Home		6-6	Home	9-7	Home	9-3	Home	6-6
Away		7-5	Away	3-5	Away	8-4	Away	6-6
Sept		13-11	Sept	12-12	Sept	17-7	Sept	12-12
Season		87-67	Season	77-77	Season	101-53	Season	70-84

September

	Chicago		Cleveland		Detroit		St. Louis	
Sept 1	StL	2-0	at Det	2-11	Cleve	11-2	at Chi	0-1
Sept 2	StL	6-4	at Det	4-0	Cleve	0-4	at Chi	4-6
Sept 3	StL	5-3	at Det	4-3	Cleve	3-4	at Chi	3-5
Sept 4	StL	5-3	at Det	8-7	Cleve	7-8	at Chi	3-5
Sept 5	-	-	-	-	-	-	-	-
Sept 6	at NY	3-5	Bos	1-4	at Wash	2-0	Phila	6-5 (12)
Sept 7	at NY	5-6	Bos	5-4	at Wash	11-3	Phila	0-10
Sept 8	at NY	3-7	Bos	5-6	at Wash	4-6	Phila	0-7
Sept 9	at NY	7-1	Bos	12-6	at Wash	12-4	Phila	0-9
Sept 10	-	-	-	-	-	-	-	-
Sept 11	at Wash	1-2	Phila	1-2 (12)	at NY	7-3	Bos	0-5
Sept 12	at Wash	5-4 (10)	Phila	2-5	at NY	6-9	Bos	10-0
Sept 13	at Wash	3-6	Phila	2-5	at NY	2-7	Bos	1-2
Sept 14	at Wash	0-4	Phila	3-4	at NY	15-11	Bos	0-11
Sept 15	-	-	-	-	-	-	-	-
Sept 16		3-1	StL	2-1	at Chi	1-3	at Cleve	1-2
Sept 17	Det	1-3	StL	6-7	at Chi	2-0	at Cleve	7-6
Sept 18	Det	3-2	StL	12-8	at Chi	2-3	at Cleve	8-12
Sept 19	Det	2-1	StL	10-1	at Chi	1-2	at Cleve	1-10
Sept 20	at Phila	7-3	at Wash	2-3	at Bos	4-3	at NY	4-2
Sept 21	at Phila	8-5	at Wash	7-0	at Bos	6-8	at NY	3-8
Sept 22	at Phila	2-4	at Wash	9-8	at Bos	6-2	at NY	4-11
•	at Phila	0-5	at Wash	1-2	at Bos	10-3	at NY	5-3
Sept 24	-	-	-	-	-	-	-	-
Sept 25		3-5	NY	6-5 (10)	at Phila	2-3	Wash	2-1
Sept 26	Bos	3-2	NY	5-7	at Phila	7-9	Wash	4-3
Sept 27		4-7	NY	6-5	at Phila	2-6	Wash	5-7
Sept 28	Bos	7-4	NY	1-4	at Phila	1-2	Wash	1-4
Home		9-3	Home	7-9	Home	1-3	Home	4-8
Away		4-8	Away	5-3	Away	9-11	Away	3-9
Sept		13-11	Sept	12-12	Sept	10-14	Sept	7-17
Season		77-77	Season	85-69	Season	74-80	Season	45-109